

Entrance flooring Sheet, mats and tiles

ENTRANCE & SPECIALTY MATTING *COMMERCIAL* **>** *INDUSTRIAL*





creating better environments

Create a better environment with Coral entrance flooring

FROM HOW THEY'RE MADE TO HOW THEY PERFORM, FORBO FLOORING SYSTEMS MAKES OUTSTANDING PRODUCTS THAT ARE TRULY SUSTAINABLE. THAT'S BECAUSE OUR FLOORING PRODUCTS ARE GOOD FOR BUILDINGS, GOOD FOR PEOPLE AND GOOD FOR THE ENVIRONMENT. SO, FROM THE BUILDING THEY ARE IN TO THE WORLD OUTSIDE, WE ARE HELPING OUR CUSTOMERS TO WORK, LIVE AND RELAX IN BETTER ENVIRONMENTS.



Produced with 100% green electricity from renewable resources

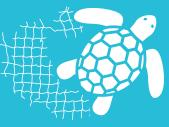
Of all the electricity we buy, 100% comes from renewable sources. This means our Coral production site is part of an effective environmental management system and has achieved ISO 14001 certification.

TWO SIMPLE STEPS ARE ENOUGH FOR CORAL CLASSIC TO ABSORB...

...up to half the water that would otherwise be carried inside.

A few steps more and your feet are as dry as possible. This has clear benefits. First, the interior floor coverings stay cleaner, longer. Second, resilient floors like vinyl, linoleum, wood and concrete are less likely to become slippery and dangerous.

Many Coral products use ECONYL® yarn which is made from used and abandoned fishing nets and other waste material.



Using ECONYL[®] is a way to reduce existing waste, avoid additional manufacturing-related pollution, and keep the consumption of natural resources and energy to a minimum.

Re-use waste. All the waste yarn from Coral production is re-used by the yarn supplier.

Our search for new ways to reduce our environmental impact has led us to work very closely with forward thinking suppliers who are able to incorporate ever higher levels of recycled content in their materials.



Virtually zero landfill is achieved by the Coral manufacturing plant.



All products reach the highest fire ratings and are suitable for fire sensitive areas.

MODULARITY



coral[®] classic and coral[®] brush

are available in tile format for increased flexibility and reduced installation waste.

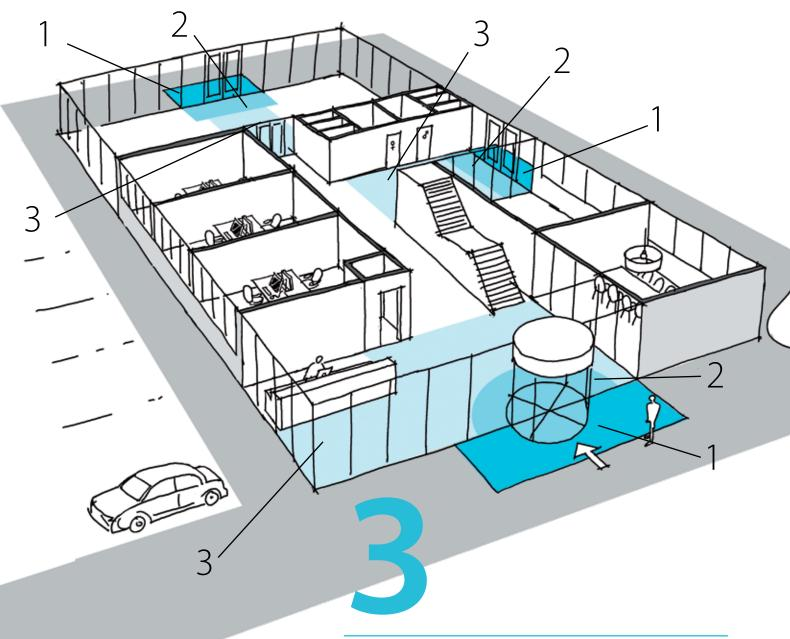
Cleaning Research International has calculated and shown that the cost of maintenance is 86% of the total life cycle cost of commercial floor coverings. A well designed Coral entrance flooring system incorporating a 3-step clean-off zone is a highly effective way to cut your future maintenance costs. By stopping up to 95% of walkedin dirt and moisture from reaching your building floors, Coral can reduce cleaning time for floorcovering up to 65% and prolong the life of your floor finishes and coverings.



20 Feet of Coral can stop up to **95%** of dirt and moisture entering a building.

Cleaning Research International has proved that equipping an entrance with a six metre walking depth of Coral entrance flooring is enough to keep up to 95% of all walked in dirt and moisture out of your building. Think about your entrance in terms of preventing soiling and slippery underfoot conditions and you can:

- Cut cleaning costs significantly
- Reduce the risk of people slipping and hurting themselves as they enter or exit



entrance flooring applications

OUTSIDE USE



Any matting placed outside the building entrance creates the first line of defense against feet-borne soil by scraping the coarsest dirt from the soles of shoes before they cross the threshold.

INSIDE USE



Moving inside, the next line of defense, is used to remove moisture and finer dirt particles from all feet entering the building.

OTHER CIRCULATION AREAS



Other areas in the building also suffer from soil and moisture; reception areas, corridors, walkways to other parts of the building, elevators, staircase exits, etc. All these areas are prone to residual soiling and will benefit highly from a purposely designed Coral entrance floor to absorb this soiling.

Product Category	Product	Application	moisture removal	dirt Tremoval	Performance	Ergonomic Performance	Page Number
ENTRANCE SYSTEM TEXTILE	coral [®] brush	2 + 3	••••	•••0			5
ENTRANCE SYSTEM TEXTILE	coral [®] brush tiles	2 + 3		● ●●O			6
ENTRANCE SYSTEM TEXTILE	coral ® duo	2		••••			6
ENTRANCE SYSTEM TEXTILE	Prime Salsa D-Back Super Salsa D-Back	1, 2, 3		•••0	6° 4° 6°		7
ENTRANCE SYSTEM TEXTILE	Salsa	1, 2, 3	$\mathbf{A} \mathbf{A} \mathbf{A} \mathbf{A}$	●●●○	1° 1° 1°		8
ENTRANCE SYSTEM TEXTILE	Water Keeper	2 + 3	$\mathbf{A} \mathbf{A} \mathbf{A} \mathbf{A}$	●● 00			8
ENTRANCE SYSTEM TEXTILE	coral [®] bright	2 + 3	$\bullet \bullet \circ \circ$	●●●○			9
ENTRANCE SYSTEM TEXTILE	coral [®] go	2 + 3	$\bullet \bullet \bullet \diamond \diamond$	●●00			9
ENTRANCE SYSTEM TEXTILE	Design SP	2 + 3	$\bullet \bullet \circ \circ$	●●00			10
ENTRANCE SYSTEM TEXTILE	Herringbone	2 + 3	$\mathbf{A} \mathbf{A} \mathbf{A}$	●●00			10
ENTRANCE SYSTEM TEXTILE	Twin Rib	2 + 3	$\mathbf{A} \mathbf{A} \mathbf{A} \mathbf{A}$	●●00			11
ENTRANCE SYSTEM TEXTILE	Heather Plush Premium	2+3		●●00			11
ENTRANCE SYSTEM TEXTILE	Design Tweed	2 + 3		●000			12
ENTRANCE SYSTEM SCRAPER	coral [®] grip	1+2		••••	e		13
ENTRANCE SYSTEM SCRAPER	Rubber Finger Tip	1 + 2		●●00	P 10		13
ENTRANCE SYSTEM SCRAPER	Super Grip	1 + 2	$\bullet \bullet \bullet \diamond \diamond$	●●00	e		14
ANTI-FATIGUE	Eternal Comfort					••••	14
ANTI-FATIGUE	Diamond Spun and Dia	mond Spun U	Iltimate		amond Spun 9/16" amond Spun Ultimate 7/8		15
ANTI-FATIGUE	Soft Spun			Suj	preme Soft Spun 5/8"	●●○○ ●●●○	15
SPECIALTY	Corrugated Switchboard	d				●000	16
SPECIALTY	Ribbed Runner Wide					●000	16
SPECIALTY	Kushion Safe Heavy Du	ty				●●●○	17
SPECIALTY	Kushion Safe Light Dut	y				●●00	17
ENTRANCE SYSTEM RIGID	NuWay Tuftiguard HD	1 + 2	••••	••••			18
ENTRANCE SYSTEM RIGID	NuWay Tuftiguard	1 + 2	6666	••••	,		18
ENTRANCE SYSTEM RIGID	coral ® grid		6666	••••	19 19 19 19		19
ENTRANCE SYSTEM RIGID	coral [®] connect	1 + 2		••••			19

coral[®] brush

Applications

The great all-around performer for dirt and moisture removal. Now stops up 95% of walked in dirt & moisture.

Features and Benefits

Coral Brush can be used in all types of entrance areas and is the ideal solution when you need a textile entrance system that can simultaneously absorb moisture and remove dry dirt. Independent research shows that thanks to its unique construction, Coral Brush reaches maximum scores on both counts.

- 100% of the yarn is Econyl[®] regenerated solution dyed polyamide.
- Made with 3 types of yarn:
- Capillary yarns absorbs moisture
- Active scraping yarns, help brush soil from shoes
- Heavy duty textured yarns, increase resilience Total Thickness: 9mm



Available Sizes

5708 | avocado green

5722 | cornflower blue

Mat Size (ft)	Roll Size (ft)	
3′x 5′	3.25' x 90'	
4' x 6'	5 x 90′	
3′ x 10′	6.5' x 90'	

Roll cuts and custom finished sizes are also available



5710 | asphalt grey



5739 | byzantine purple 5736 | cinnamon brown 5774 | biscotti brown



5716 | masala brown 5723 | cardinal red





coral[®] brush tiles

Applications

The great all-around performer for dirt and moisture removal now available in tiles. Now stops up 95% of walked in dirt & moisture.

Features and Benefits

Coral Brush can be used in all types of entrance areas and is the ideal solution when you need a textile entrance system that can simultaneously absorb moisture and remove dry dirt. Independent research shows that thanks to its unique construction, Coral Brush reaches maximum scores on both counts.

- 100% of the yarn is Econyl[®] regenerated solution dyed polyamide. • Made with 3 types of yarn:
- Capillary yarns absorbs moisture
- Active scraping yarns, help brush soil from shoes

- Heavy duty textured yarns, increase resilience

Tiles can be easily install and remove to store away in summer guick and easily.

Total Thicknesses: 9mm

Tile size: 50 cm x 50 cm



5721 | hurricane grey 🔶 5714 | shark grey

coral[®] duo

Applications

For unbeatable soil and moisture removal.

Features and Benefits


Coral Duo provides unrivalled dirt removal - being particularly effective at trapping and retaining soil and moisture in the first few footsteps. Research shows that it retains up to 10% more dirt in the first steps than any other textile entrance system. Its ribbed construction is not only functional, it provides an aesthetically pleasing aspect to any entrance area.

- 75% of the yarn is Econyl[®] regenerated solution dyed polyamide.
- Combination product with alternating strips of scraping Coral Brush yarns and moisture absorbing Coral Classic, reinforced with tough and resilient monofilament fibres Total Thicknesses: 9mm

of the mat. This will have no impact on product performance.







5727 | stratos blue 🔶

5715 | charcoal grey 🔶 5730 | vulcan black 🔶

Note: Nominal sizes are quoted









5721 | hurricane grey ♦ 5714 | shark grey

5724 | chocolate brown ♦



ENTRANCE SYSTEM TEXTILE



5724 | chocolate brown 🔶 5715 | charcoal grey 🔶 5730 | vulcan black 🔶









730 | black diamond ♦ 9721 | dark steel ♦



♦ Stock Items Lead time for non-stock colors is 6-8 weeks.

9710 | luna pearl



9714 | sicilian sand

Prime Salsa D-Back | Super Salsa D-Back

Salsa

Applications

Recommended for high traffic areas. Suitable for indoors and outdoors. The hobnail design is an ideal enhancement for floor protection and pedestrian safety.

Features and Benefits

- Meets standards of CRI Green label Plus Program for indoor Air Quality, and thus can contribute towards a facility's LEED Certification
- Made with 100% Asota solution dyed polypropylene fibres and can be installed indoors, as well as outdoors
- Permanently anti-static
- Mold and mildew resistant and easily cleaned by vacuuming, hosing or hot water extraction
- Heavy denier fibre resists staining which will increase the life of your matting

COLOURS SELECTION GUIDE

Super Salsa

- Decorative hobnail design effectively removes and holds debris from footwear before it is tracked into your facility
- Backing made of DI-back natural synthetic composite rubber
- Acoustical Impact Noise reduction 24db




Super Salsa

Prime Salsa

Holds approximately 6 litres of water per square yard - Backing made of D-back natural synthetic composite Rubber Unfinished Edge Matting Custom Finished Edge Matting Total Thickness: 11mm

P Prime Salsa

Holds approximately 7 litres of water per square yard - Backing made of D-Back natural synthetic composite Rubber Unfinished Edge Matting Custom Finished Edge Matting Total Thickness: 12mm



Unfinished Edge Matting Roll Size: 6.56' x 82' (Can be cut into 3.28' pairs) 3.28' x 82' (Available in Anthracite in Prime and Super)

Custom cuts available. **Custom Finished Edge Matting** Customized to order

ADDITIONAL OPTIONS Ultra flex nosing available in black and brown



Applications

Recommended for high traffic areas, large public applications. Indoor or outdoor applications. Ideal enhancement for floor protection and pedestrian safety.

Features and Benefits

- Heavy denier fibre resists staining
- Hobnail design effectively removes and holds debris from footwear
- Holds approximately 6 litres of water per square yard
- Fibre composition contains a dyed heavy duty solution
- Constructed with Pile Needle Felt
- Latex gel foam waffle backing will not easily move along floor surface and can be secured with glue
- Gel foam backing resists mould and mildew growth Acoustical Impact Noise reduction - 24db

Total Thickness: 10mm

Available Sizes

Roll Size (ft)

6.56' x 82' (Can be cut into 3.28' pairs) 13.2 x 101' is roll length for Anthracite and Tobacco.* *Only sold in cut lengths and full rolls. Nosing installation is not offered in this size 3.28' x 82' (Anthracite only) Roll cuts and custom finished sizes are also available

Water Keeper

Applications

Recommended for heavy traffic areas, or areas which water must be contained within the mat.

Features and Benefits

- Attractive design pattern holds up to 1.5 gallons of water per square yard
- Reinforced raised molded pattern scrapes dirt as well as moisture, keeping water below shoe level
- Long-Lasting, phthalate-free rubber backing and border keeps moisture in the mat and away from indoor flooring
- Manufactured with no underside grippers providing more area-to-surface contact with the floor
- Rugged polypropylene fibres are needle punched

Available Sizes

Mat Size (ft)	
2'x 3'	
3′x 4′	
3′ x 5′	
3' x 10'	
4' x 6'	
4′ x 10′	

Note: Nominal sizes are quoted

ENTRANCE SYSTEM TEXTILE



* Special Order

coral[®] bright

Applications

This hard-wearing entrance flooring is suitable for areas with medium traffic.

Features and Benefits

- Affordable performance
- Suitable for medium traffic
- Made with 100% recyclable econyl yarn

Available Sizes

Mat Size (ft)	Roll Size (ft)	
3′ x 5′	3' x 90'	
4' x 6'	4' x 90'	
3′ x 5′ 4′ x 6′ 3′ x 10′	6' x 90'	

Roll cuts and custom finished sizes are also available (actual roll widths 2.75', 4.25' and 6.5')





2603 vivid earth

2604 virgin sand 2610 cold lava



Applications

Recommended for areas with moderate traffic.

Features and Benefits

- Affordable performance
- Suitable for medium traffic
- Made with 100% recyclable econyl yarns

Available Sizes

Mat Size (ft)	Roll Size (ft)

3′ x 5′	3' x 90'
4′ x 6′	4' x 90'
3′x 10′	6' x 90'
	3′ x 5′ 4′ x 6′ 3′ x 10′

Roll cuts and custom finished sizes are also available (actual roll widths 2.75', 4.25' and 6.5')



	AN ADDRESS OF DRAFT AND A PLOT AND AND	CLUBSC AND A REPORT OF THE REPORT
2201 london grey	2204 havana brown	2207 paris blue
Note: Nominal size	s are quoted	



Design SP

Applications

Recommended for moderate to high traffic areas, entranceways and lobbies.

Features and Benefits

Unique Nop design provides the most effective scraping action

- Ideal for multi-directional traffic, as the Nop design effectively scrapes from all angles
- Attractive pattern and exceptional performance
- Extra coarse solution dyed polypropylene fibre prevents fading • 100% polypropylene fiber ensures a perfect bond, reduces curling
- edges and delamination
- Easy to maintain with frequent vacuuming and periodic steam cleaning
- · Latex additive increases fibre durability and scraping ability

Available Sizes	
Mat Size (ft)	Roll Size (ft)
3′ x 5′	3' x 60'
3' x 4' Anthracite Only	4' x 60'
4' x 6'	6' x 60'
3' x 10'	

Roll cuts and custom finished sizes are also available

Herringbone

Applications

Recommended for moderate to high traffic areas, specifically for entranceways and lobbies. Ideal for use in multi-directional traffic.

Features and Benefits


- Dirt and dust gather within the pattern, while maintaining a virtually clean overall appearance
- Made from 100% polypropylene fibre in popular Herringbone pattern, which helps make it fade, mould and mildew resistant
- Coarse fibres for scraping dirt off shoes
- Easy to maintain with frequent vacuuming, wet or dry and periodic steam cleaning


Available Sizes

Mat Size (ft)	Roll Size (ft)
3′x 5′	3'x 60'
4′ x 6′	4' x 60'
3′ x 10′	6' x 60'


Note: Nominal sizes are quoted

ENTRANCE SYSTEM TEXTILE














Twin Rib

Applications

Recommended for moderate traffic areas, entranceways and lobbies. An ideal and cost effective solution for indoor entrance ways.

Features and Benefits

- Classic design is a strong and effective element for all of your wiping and scraping needs, as it "grabs" at the dirt
- Bi-level construction traps dirt inside its ribbing, while constantly maintaining an attractive overall appearance
- Constructed with extra coarse fibres for aggressive scraping and 100% solution dyed polypropylene yarns
- Heavy vinyl backing
- Low maintenance, and easy to clean product that will aid in maintaining a clean environment all year round
- Easy to maintain with vacuuming and periodic steam cleaning

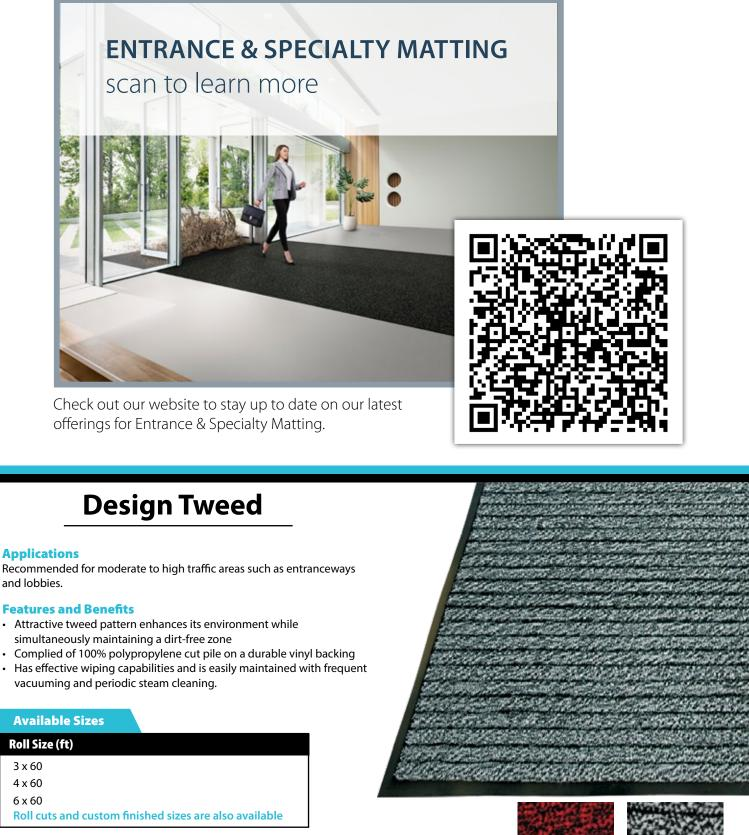


Available Sizes

Mat Size (ft)	Roll Size (ft)	
3'x 5'	3'x 60'	
4′ x 6′	4' x 60'	
3′ x 10′	6' x 60'	
Roll cuts and custom finished sizes are also available		



scan to learn more



offerings for Entrance & Specialty Matting.

Heather Plush Premium

Applications

Recommended use as a wiper at the entranceways or around doors that allow traffic to move between warehouse and office areas.

Features and Benefits

- Prevents dirt and dust from being tracked into office space
- Designed to absorb water and hold dirt, keeping your floors clean and safe
- Made from durable 100% cut pile olefin filament
- Needle punched fibres
- Colour mixture is effective at hiding dirt
- Vinyl back is resistant to mold and mildew

Available Sizes

Mat Size (ft)	Roll Size (ft)	
3'x 5'	3' x 60'	
4′х б′	4' x 60'	
3′ x 10′	6' x 60'	
3' x 4'		
4' x 10'		
Roll cuts and custom finished sizes are also available		







Applications

Recommended for moderate to high traffic areas such as entranceways and lobbies.

Features and Benefits

- Attractive tweed pattern enhances its environment while simultaneously maintaining a dirt-free zone
- vacuuming and periodic steam cleaning.

Available Sizes
Roll Size (ft)
3 x 60
4 x 60
6 x 60
Roll cuts and custom finished sizes are also available



ENTRANCE SYSTEM TEXTILE





ENTRANCE SYSTEM SCRAPER

coral[®] grip

Applications

Great for coarse dirt and grit removal, inside and out.

Features and Benefits

Coral Grip is a versatile non-woven, clean-off barrier flooring that is suitable for use both inside and outside entrance systems. It has a patented design which features durable vinyl filaments which perform a highly effective scraping action and give Coral Grip its anti-slip functionality. As a result, it is excellent at preventing grit, course dirt, slush and snow from entering the building. Coral Grip is available in Medium Duty (MD) and Heavy Duty (HD) formats.

• PVC chips add to scraping properties


Available with Everfort vinyl backing or open structure

Available Sizes

Roll Size (ft)

- D MD: (4' 2" x 49'2") approx.
- MD: (4' 2" x 49'2") approx.
- □ HD: (4' x 32'9") approx. ■ HD: (4'2" x 49'2") approx.

Roll cuts and custom finished sizes are also available



Rubber Finger Tip

Applications

Ideal for indoor and outdoor applications, specifically for entranceways and lobbies.

Features and Benefits

- A key step in the solution for reducing the amount of dirt and water entering your building
- Provides aggressive scraping action to remove mud, dirt and snow
- Heavy duty molded rubber fingers that are flexible and sturdy
- Beveled edges form a recess to contain water
- Thousands of flexible solid rubber tips aid in collecting dirt, snow, mud and moisture
- To clean, simply turn mat over to remove dirt or water

Available Sizes	
Mat Size (in)	
24 x 32	
32 x 39	
36 x 72	

Super Grip

Applications

Recommended for both indoor and outdoor applications, specifically for entranceways and lobbies.

Features and Benefits

- · Effectively scrapes away dirt and snow off footwear
- UV Stable mat is easy to clean simply hose down or flip over
- Flexible enough to easily contour to variations in the floor surface
- Durable SBR rubber construction

Available Sizes	
Mat Size (ft)	
3′ x 5′	

Eternal Comfort

Applications

For commercial applications in dry areas where performance and appearance is important.

Features

- Durable Forbo Eternal Material Surface with PUR lacguer that increases wear performance and is easy to clean.
- Tolerates high-heels, stools and carts
- Highly energized Zedlan TM sponge combines softness and resilience
- Anti-microbial properties help prevent mold, mildew and bacterial growth underneath the mat
- 9/16" thickness available with bevelled borders

Available Sizes

Mat Size (ft)	Roll Size (ft)
2' x 3'	2'x 40'
3′ x 5′	3' x 40'
3′ x 12′	4' x 40'
	6' x 40'
Custom finishe	d sizes are also available



Note: Nominal sizes are quoted

Texture Black

Note: Nominal sizes are quoted

ENTRANCE SYSTEM SCRAPER



ANTI-FATIGUE





Texture Silver



Quartz Grey



Texture Grey

ANTI-FATIGUE

Diamond Spun and Diamond Spun Ultimate

Applications

Recommended for any dry work areas, such as factories, labs, assembly lines and shipping / packing stations.

Features and Benefits

- Ergonomically designed to reduce worker fatigue and improve comfort
- Vinyl surface is fused into a 3/8" thick, closed cell PVC sponge underlay
- Durable 3/16" Koroseal vinyls surface, in addition to its diamond style textured surface, provides an excellent overall slip resistant surface
- Bevelled edges for safety
- Available with OSHA Yellow safety borders

Diamond Spun

9/16" thickness Custom widths up to 4' available

Diamond Spun Ultimate 7/8" overall thickness Available by Special order

Available Sizes

Mat Size (ft)	Roll Size (ft)
2' x 3'	2'x 75'
3′ x 5′	3'x 75'
3′ x 12′	4' x 75'
Custom finishe	ed sizes are also available in all lines



Corrugated Switchboard

Applications

Recommended for use around high voltage applications, such as electrical panels, circuit breakers, etc.

Features and Benefits

- Non-conductive 1/4" Nitrite rubber/PVC matting engineered to protect workers against electrical shock when working around high voltage apparatus within product specifications
- Meets the requirements of ASTM-D 178-01, standard specification for rubber, insulating matting
- Meets optimal ASTM requirements of Ozone, Flame, and Oil resistance
- Recommended for maximum voltage use of 17,000 volts AC
- Type II Class 2

Available Size	s
Roll Size (ft)	
3' x 75' Also available per	r linear feet.
Roll Cuts are also	available

Soft Spun and Supreme Soft Spun

Applications

Recommended for use in commercial applications in areas such as workstations, cashiers, assembly lines and tellers. For use in dry to moist work environments.

Features and Benefits

- Ergonomically designed to reduce strain and to provide relief from aching feet and legs
- For light to moderate applications, Soft Spun is the most economical choice to improve
- employee comfort and increase productivity
- Choose from rolls or standard sized mats to suit your needs
- Provides workers with a comfortable surface to stand on for extended periods of time
- Provides protection from damp and cold floors Various textured surface options increase slip resistance

Soft Spun - 3/8" thickness.

Available in Black Ribbed, Black Pebble, Black/Yellow Ribbed and Black/Yellow Pebbled ** Black/Yellow is not available in custom sizes or 6' roll widths Supreme Soft Spun (special order) - 5/8" thickness. Available in Black Ribbed or Black Pebble

Available Sizes

Mat Size (ft)	Roll Size (†	ft)
2' x 3'	2′ x 60′	6' x 60'
3'x 5'	3′ x 60′	
3'x 12'	4′ x 60′	
Custom finis	ned sizes are	e also available

Note: Nominal sizes are quoted



Black Ribbed

*available in Soft Spun 3/8" only

Black/Yellow*

Ribbed Runner Wide

Applications

Recommended for ramps, industrial walkways and outside entrances.

Features and Benefits

- Durable 1/8" natural rubber improves slip resistance, and stands up longer to wear
- Maintains its flexibility in cold environments
- · Helps to absorb noise from hard floors

Roll Size (ft)	
2'x 75'	
3′ x 75′	
4′ x 75′	

Note: Nominal sizes are quoted



Black Pebble

SPECIALTY







SPECIALTY


Kushion Safe Heavy Duty

Applications

Recommended for industrial applications and commercial kitchens as the matting does not deteriorate. Ideal for wet, oily, and greasy environments. Other general use areas - grocery stores, restaurants, bars, food service, food processing stations, machine and wood working shops.

Features and Benefits

- · Large drainage holes allow debris and liquids to pass through, keeping workers safe from slip and trip hazards
- Grease Proof Orange and Grease Resistant Black
- Helps to reduce leg and lower back fatigue
- Will not deteriorate if regularly cleaned when subjected to continuous spills
- Raised underside knobs for excellent drainage capabilities
- Heavy weight 7/8" thick rubber, bevelled edges for safety








Features and Benefits

- The ideal matting solution for entrances with heavy duty loads and intense pedestrian and/or wheeled traffic.
- Patented aluminum scraper bar ensures it's the strongest type of matting in the Nuway Range.
- Aluminum scraper bars have special ridges which effectively remove dirt while also being smooth enough for wheeled traffic to move easily.
- Tuftiguard HD is available in a choice of 12mm and 17mm depths to match most matwells





Tuftiguard Classic Tuftiguard Plain Tuftiguard Design Open Construction



(Universal)

Wiper bar options Plain and Classic





Kushion Safe Light Duty

Applications

Recommended for industrial applications and commercial kitchens as the matting does not deteriorate. Ideal for wet, oily, and greasy environments. Other general use areas - grocery stores, restaurants, bars, food service, food processing stations, machine and wood working shops.

Features and Benefits


- Large drainage holes allow debris and liquids to pass through, keeping workers safe from slip and trip hazards
- Grease Proof Orange and Grease Resistant Black
- Helps to reduce leg and lower back fatigue
- 1/2"Thick Product with bevelled edges for safety
- · Will not deteriorate if regularly cleaned when subjected to continuous spills

Available Sizes

Mat Size (ft)









Grease Proof Orange

Standard Black






Grease Proof Orange

nuway[®] tuftiguard

Features and Benefits

- High tensile steel linkages give Nuway Tuftiguard construction integrity • Tuftiguard is available in open or closed construction to suit the location of the mat
- and preferred cleaning regime
- Tuftiguard is available with single wiper strips or double wiper strips where extra moisture absorption is required.
- Tuftiguard is available in a choice of 12 mm and 17mm depths to match most matwells. Ramp frames are also available





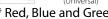
Tuftiguard Classic Tuftiguard Plain

HIGH TENSILE STEEL LINKAGES

Tuftiguard Design

ANODISED ALUMINIUM WIPER Scraper bars

Aluminium





ENTRANCE SYSTEM RIGID





Wiper bar options Design





* Red, Blue and Green offered, in the design wiper bar Special order 8 weeks lead time

Open Construction











Red, Blue and Green offered, in the design wiper bar Special order 8 weeks lead time

ENTRANCE SYSTEM RIGID

Forbo offers a full range of floor covering solutions.


coral[®] grid

Features and Benefits

- · Offers a contemporary and cost effective solution in high traffic entrances where aesthetics are paramount
- · Nuway Grid single sided rigid mats are attractive, tough and versatile
- Grid Ultragrip provides a slip resistant surface, ideal for entrances with multi directional traffic.
- Ultra Grip Rubber inserts allow Coral grid to be used in external entrances.
- Available in a choice of 12 and 17mm depths to suit the majority of matwells

Inserts


Available with a choice of Coral Classic, Coral Brush and 4 row bristle along with Ultragrip rubber inserts for internal and external use



Coral Classic **Coral Brush**



5730 vulcan black 4730 raven black



Ultragrip rubber insert

Visit forboflooringna.com to learn more.



Naturally beautiful, durable, sustainable and healthy! Forbo Marmoleum floors are associated with sustainability, durability, high guality and innovative design.



Flotex combines the practicality of a resilient flooring with the slip resistant and acoustic properties usually associated with textiles. Flotex is strong and hygienic, and, being completely waterproof, Flotex is also the only truly washable textile floor covering.



Protecting your technology.


Forbo Colorex ESD & cleanroom flooring is an advanced technical flooring system specifically designed to control static discharge in sensitive areas such as cleanrooms, operating theaters and the electronics industry.

coral[®] connect

Features and Benefits

- · Open or closed construction available Open construction offers a versatile roll-up single sided system
- Ultragrip rubber offers excellent sure footing and is ideal for multi-directional entrances. Its high rubber content prevents it getting slippy when wet.
- All three elements, Coral, bristles and Ultragrip rubber, can be mixed and matched to create the precise entrance system to meet your needs.
- All inserts can also be replaced on site helping to extend the wear life of the product. Available in a choice of 10mm, 17mm and 22mm depths

Inserts




Available with a Coral classic insert and 4 row bristle and Ultragrip rubber for internal and external use.

Carrier Section

Low lustre aluminium anodised finish helps to prevent a strobing effect in bright conditions.

Note: there is a slight difference in the profile between 10mm and 17/22mm Connect. (see image on right).








4750 warm black



Ultragrip rubber Bristles



Eternal creates better environments in which to work, live, interact, relax, heal, learn and play. Eternal is a high quality heterogeneous sheet vinyl floor covering that fits all general purpose needs in various segments and applications on every moment of the day.



Allura Luxury vinyl tiles offer you beautiful visuals with all of the advantages of strong and durable vinyl. Allura is warm underfoot, sound absorbing, tough and durable, with easy installation & maintenance.

COral[®] duo | brush



Forbo makes choosing a quality entrance system easy with our new special offer packages.


Just tell us what color option you'd like and how many doors you have and we'll ship you what you need!

Step 1: Select color


Option 1: 9730 | 5730



Option 2: 9721 | 5721



Option 3: 9710 | 5710



• **STOPS** up to 95% of the walk-in dirt and moisture

- **REDUCES** maintenance & cleaning costs by up to 65%
- MAXIMIZES the useful life of interior finishes



• LENGTH MATTERS! longer walk off = greater protection

Step 2: Choose door package

Single door package

2 meters long of coral duo and 3 meters long of coral brush by 1 meter wide. Regular retail = \$779.03 **Special package price =** \$549.00 x ____ # of single doors

Double door package

2 meters long of coral duo and 3 meters long of coral brush by 2 meters wide. Regular retail = \$1,414.22 **Special package price =** \$949.00 x ____ # of double doors

