
## **ALLURA FLEX**

FORBO FLOORING SYSTEMS
RESILIENT HETEROGENEOUS VINYL FLOOR COVERING

Allura Flex Wood & Stone Color 1670 Central oak and 1626 Natural concrete





#### FLOORING SYSTEMS

Forbo's Allura flex is a collection of high quality, dimensionally stable, heterogeneous modular vinyl tiles and planks which are adhered with tackifier that allows post use removal. The design concept of Allura Flex consists of the most realistic wood designs in the market, but also essential concretes and interesting textile and colour effects, featuring larger sizes and the distinctive Hungarian Point format, and are easy to combine.

Forbo was the first flooring manufacturer to publish a complete Life Cycle Assessment (LCA) report verified by CML in 2000.In addition Forbo is now to publish Environmental Product Declarations (EPD) for all products including full LCA reports. This EPD is using all recognized flooring Product Category Rules and is including additional information to show the impacts on human health and eco-toxicity. By offering the complete story we hope that our stakeholders will be able to use this document as a tool that will translate the environmental performance of Allura Flex into the true value and benefits to all our customers and stakeholders alike. For more information visit;

www.forbo-flooring.com





Luxury Vinyl Tile – Allura Flex 1.00 & 0.55 Resilient Heterogeneous Vinyl Floor Covering

According to ISO 14025 and EN 15804

This declaration is an environmental product declaration (EPD) in accordance with ISO 14025. EPDs rely on Life Cycle Assessment (LCA) to provide information on a number of environmental impacts of products over their life cycle. <u>Exclusions</u>: EPDs do not indicate that any environmental or social performance benchmarks are met, and there may be impacts that they do not encompass. LCAs do not typically address



the site-specific environmental impacts of raw material extraction, nor are they meant to assess human health toxicity. EPDs can complement but cannot replace tools and certifications that are designed to address these impacts and/or set performance thresholds – e.g. Type 1 certifications, health assessments and declarations, environmental impact assessments, etc. Accuracy of Results: EPDs regularly rely on estimations of impacts, and the level of accuracy in estimation of effect differs for any particular product line and reported impact. Comparability: EPDs are not comparative assertions and are either not comparable or have limited comparability when they cover different life cycle stages, are based on different product category rules or are missing relevant environmental impacts. EPDs from different programs may not be comparable.

PROGRAM OPERATOR	UL Environment 333 Pfingsten Road Northbrook, IL 60611	
DECLARATION HOLDER	Forbo Flooring B.V. Industrieweg 12 P.O. Box 13 NL-1560 AA Krommenie	
DECLARATION NUMBER	4788294459.110.1	
DECLARED PRODUCT	Allura Flex Resilient Heterogeneous	Vinyl Floor Covering
REFERENCE PCR	EN 16810: Resilient, Textile and Lam declarations – Product category rules	ninate floor coverings – Environmental product
DATE OF ISSUE	July 19, 2018	
PERIOD OF VALIDITY	5 Years	
CONTENTS OF THE DECLARATION	Product definition and information ab Information about basic material and Description of the product's manufact Indication of product processing Information about the in-use condition Life cycle assessment results Testing results and verifications	the material's origin ture
The PCR review was conducte	ed by:	PCR Review Panel
This declaration was independ 14025 by Underwriters Labora □ INTERNAL	dently verified in accordance with ISO atories	Grant R. Martin, UL Environment
This life cycle assessment was accordance with ISO 14044 ar		Thomas Sprin
		Thomas P. Gloria, Industrial Ecology Consultants



Luxury Vinyl Tile - Allura Flex 1.00 & 0.55
Resilient Heterogeneous Vinyl Floor Covering

According to ISO 14025 and EN 15804

### **Product Definition**

## **Product Classification and description**

This declaration covers the Allura Flex Luxury Vinyl Tiles collection, Forbo Allura Flex loose lay tiles bring a new design concept to loose lay installation. This multi-layer dimensionally stable high tech vinyl tile is designed to reflect the latest flooring trends and offers unique designs and endless combination opportunities. Allura Flex loose lay tiles and planks present a versatile solution in Luxury Vinyl Tiles. The collection offers high quality, dimensionally stable, heterogeneous vinyl tiles that have been specifically designed for loose lay installation using a tackifier.

The combination of a glass fleece carrier and well balanced multiple calendared layers provides strength, durability and longevity. A record of sustainable criteria makes Allura Flex LVT a preferred choice: phthalate free with recycled raw material, produced by using green energy in efficient manufacturing environments that can boast 100% recycling capability.

Allura Flex LVT from Forbo Flooring is a resilient floor covering complying with all the requirements of EN 651: Resilient floor coverings – Polyvinyl chloride floor coverings with foam layer - Specification. The key raw materials include PVC, plasticizer, mineral filler, stabilizers and glass fiber.

Allura Flex is produced by Forbo Flooring and is sold worldwide. This declaration refers to Allura Flex Luxury Vinyl Tiles of 4-5 mm nominal thickness with a 1.00 mm or a 0.55 mm wear layer covering a broad range of designs and colors: Allura Flex Wood, Allura Flex Stone and Allura Flex Abstract.

### Allura Flex is built up in 6 layers:




Figure 1: Typical construction

- 1. Easy to clean and maintain, scratch and stain resistant topcoat
- 2. A durable wear layer suitable for high traffic areas
- 3. Multiple layers of ink creating in-depth true to nature patterns
- 4. The thick glass fleece is the basis for dimensional stable planks and tiles
- 5. The calandered backing consists out of ≥ 50% recycled content and is contributing to the stability and balance of the loose lay properties
- 6. The mechanical foam balances the product and is able to absorb minor irregularities of the subfloor

This declaration refers to the declared/functional unit of 1 m<sup>2</sup> installed flooring product.



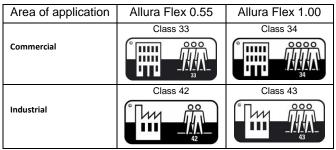


Luxury Vinyl Tile – Allura Flex 1.00 & 0.55 Resilient Heterogeneous Vinyl Floor Covering

According to ISO 14025 and EN 15804

### Range of application

Allura Flex is classified in accordance with EN 651 to be installed in the following use areas defined in EN-ISO 10874:



### **Product Standard**

The products considered in this EPD have the following technical specifications:

 Meets or exceeds all technical requirements in EN 651: Resilient floor coverings – Polyvinyl chloride floor coverings with foam layer - Specification



Allura Flex meets the requirements of EN 14041

### **Accreditation**

- o ISO 9001 Quality Management System
- o ISO 14001 Environmental Management System
- SA 8000 Social Accountability Standard











Luxury Vinyl Tile – Allura Flex 1.00 & 0.55 Resilient Heterogeneous Vinyl Floor Covering

According to ISO 14025 and EN 15804

### **Delivery Status**

Table 1: Specification of delivered product

	Table 1. Opcomediation of delivere	,	
Characteristics	Nominal Value	Nominal value	Unit
	(1.00 Wear layer)	(0.55 Wear layer)	
Product thickness	5.00	4.00	mm
Product Weight	6.55	5.20	kg/m²
Tiles Width x Length Planks Width x Length	50x50 / 100x100 100x20 / 120x20 / HP 120x20 /150x28	50x50 / 75x50 / 80x80 100x20 / 120x20 /150x28	cm

### **Material Content**

#### **Material Content of the Product**

Table 1: Average composition of Allura Flex

Component	Material	,		Origin of raw material
Binder	PVC DOTP & Dibenzoates	Nonrenewable – limited Nonrenewable - limited	34 15	Europe
Filler	Calcium carbonate Dolomite	Abundant mineral Abundant mineral	11 11	Europe
Stabilizers and process additives	Epoxidized esters & proprietary mixtures & lubricants	nonrenewable - limited	3	Europe
Carrier	Glass fiber tissue	Nonrenewable - limited	1	Netherlands/Germany
Pigments	Titanium Dioxide (main pigment) and others	Nonrenewable - limited	< 0.5	Europe
Finish	PU lacquer	Nonrenewable - limited	< 0.5	Europe
Recycle	Post production waste		24	Internal

### **Production of Main Materials**

**PVC**: Polymer which is produced by the polymerization of vinyl chloride monomer.

**DOTP:** A non-phthalate plasticizer, being the diester of terephthalic acid and the branched-chain 2-ethylhexanol. This colorless viscous liquid used for softening PVC plastics is known for chemical similarity to general purpose phthalates such as DEHP and DINP, but without any negative regulatory pressure.

**Stabilizer Ba/Zn:** Mixed metal stabilizer made from Barium and Zinc stearate. It is used to avoid PVC degradation during processing at relative high temperature.

**Calcium carbonate:** An abundant mineral found in all parts of the world as the chief substance in rocks (i.e., marble and limestone). It can be ground to varying particle sizes and is widely used as filler.





Luxury Vinyl Tile – Allura Flex 1.00 & 0.55 Resilient Heterogeneous Vinyl Floor Covering

According to ISO 14025 and EN 15804

**Dolomite:** An abundant mineral mined in northern Norway.

**Glass fleece:** Glass fibers are mixed with a binder to produce a glass fleece which is used as a substrate for floor coverings and imparts excellent dimensional stability to the finished product.

**Titanium dioxide:** A white pigment produced from the mineral rutile, a naturally occurring form of titanium dioxide. The production of the pigment is a large-scale chemical process.

Lacquer: Thermally cross linked polyurethane coating

### **Production of the Floor Covering**

The production of Allura Flex includes the following processes:

- Preparation of PVC plastisols (mixture of PVC, plasticizer and additives, may also contain filler and pigments)
- Impregnation of the glass fleece with a highly filled plastisol followed by the application of a thin white plastisol coating.
- Rotogravure printing, using water based inks, to produce wood, stone or abstract designs.
- Application of calendered PVC topcoat and PU lacquer.
- An intermediate backing layer is applied to the underside of the impregnated glass fleece. This plasticized PVC layer, which is applied by a calender, contains a minimum of 50% of reused production waste.
- The final backing layer, a mechanically foamed PVC plastisol, is then applied to the calendered layer. Both the
  backing layer and the wear layer are then mechanically embossed to enhance the loose lay properties of the
  backing and to enhance the visual appearance of the surface, respectively.
- The finished product is then trimmed, inspected and cut into tiles of a specified size.
- Trimming and rejected product are recycled back into the calendered backing layer.

### Health, Safety and Environmental Aspects during Production

- ISO 14001 Environmental Management System
- SA 8000 Social Accountability standard

### **Production Waste**

Rejected material and the cuttings of the trimming stage are being reused in the manufacturing process of heterogeneous vinyl.

Packaging materials are being collected separately and externally recycled.

### **Delivery and Installation of the Floor Covering**

### **Delivery**

A worldwide distribution by truck and container ship is considered. On average every square meter of Allura Flex is transported as follows:





Luxury Vinyl Tile – Allura Flex 1.00 & 0.55 Resilient Heterogeneous Vinyl Floor Covering

According to ISO 14025 and EN 15804

0	Transport distance 40 t truck	624 km
0	Transport distance 7.5t truck (Fine distribution)	279 km
0	Capacity utilization trucks (including empty runs)	85 %
0	Transport distance Ocean ship	1520 km
0	Capacity utilization Ocean ship	48%

#### Installation

Because of the specific techniques used during the installation of Allura Flex approximately 2% of the material is cut off as installation waste. For installation of Allura Flex on the floor a scenario has been modeled assuming 0.1 kg/m² of adhesive is applied to the sub-floor. Waste during the installation process may be recycled through the manufacturer's facility or disposed of via landfill or incineration.

## Health, Safety and Environmental Aspects during Installation

Forbo flooring recommends to use (low) zero emission adhesives for installing Allura Flex floorcovering.

### **Waste**

Waste during the installation process may be recycled as floor covering through the manufacturers' facilities or disposed of via land fill or thermally recycled in a waste incineration plant.

### **Packaging**

Cardboard tubes and packaging paper can be collected separately and should be used in a local recycling process. In the calculation model 100% incineration is taken into account for which there is a credit received.

### Use stage

The service lifetime of a floor covering for a certain application on a floor is too widespread to give one common number. For this EPD model the reference service lifetime (RSL) is set to one year. This means that all impacts for the use phase are based on the cleaning and maintenance model for one year. Depending on the area of use, the technical lifetime advised by the manufacturer and the estimated time on the floor by the customer, the service lifetime can be determined. The use phase impacts should be calculated with the foreseen service life to arrive at the total environmental impact.





Luxury Vinyl Tile – Allura Flex 1.00 & 0.55 Resilient Heterogeneous Vinyl Floor Covering

According to ISO 14025 and EN 15804

### **Cleaning and Maintenance**

Level of use	Cleaning Process	Cleaning Frequency	Consumption of energy and resources
Commercial/Residential	Vacuuming	Twice a week	Electricity
	Wet Cleaning	Once a week	Hot water
			Neutral detergent

For the calculations the following cleaning regime is considered:

- Dry cleaning with a 1.5 kW vacuum cleaner for 0.21 min/m<sup>2</sup>, twice a week. This equates to 0.55 kWh/m<sup>2</sup>\*vear.
- Once a week wet cleaning with 0.062 l/m² water and 0.0008 kg/m² detergent. This result in the use of 3.224 l/m²\*year water and 0.04 kg/m²\*year detergent. The wet cleaning takes place without power machine usage. Waste water treatment of the arising waste water from cleaning is considered (Data sourced from Forbo GABI model).

The cleaning regime that is recommended in practice will be highly dependent on the use of the premises where the floor covering is installed. In high traffic areas more frequent cleaning will be needed compared to areas where there is low traffic. The use of an entrance mat of at least four steps will reduce the cleaning frequency.

The cleaning regime used in the calculations is suitable for high traffic areas.

### **Prevention of Structural Damage**

All newly laid floor covering should be covered and protected with a suitable non-staining protective covering if other building activities are still in progress. Use protective feet on chairs and tables to reduce scratching. Castor wheels should be suitable for resilient floor coverings.

### **Health Aspects during Usage**

Allura Flex is complying with:

- o AgBB requirements
- o CHPS section 01350
- French act Grenelle: A+

Low emissions & phthalate free manufacturing ensures Allura Flex contributes to a healthy indoor environment.

### **End of Life**

The deconstruction of installed Allura Flexs from the floor can be done manually and, therefore, no electrical energy is required for this process.

For the End of Life stage 100% incineration is taken into account, the average distance to the incineration plant per lorry is set to 200 km.





Luxury Vinyl Tile – Allura Flex 1.00 & 0.55 Resilient Heterogeneous Vinyl Floor Covering

According to ISO 14025 and EN 15804

### Life Cycle Assessment

A full Life Cycle Assessment has bee carried out according to ISO 14040 and ISO 14044.

The following Life Cycle Stages are assessed:

- A1-3: Product Stage (Raw material acquisition, transportation to Manufacturing and Manufacturing)
- A4-5: Construction stage (Transport Gate to User, Installation flooring)
- o B2: Use Stage (Maintenance of the floor)
- C1-4: End of Life Stage (Deconstruction, transport, waste processing, disposal)
- D: Benefits and loads beyond the system boundary (Reuse, recovery, recycling potential)

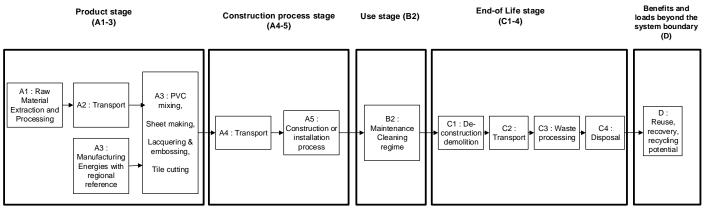


Figure 2: Flow chart of the Life Cycle Assessment

Comparisons of different floor coverings are only allowed, where EN 15804 consistent and/or preverified background data and EN 15804 consistent calculation methods and database versions are used and when the building context is taken into account, i.e. on the basis of the same use-classification (EN ISO 10874), same service life and comparable assumptions for the end of life.

### **Description of the Declared Functional Unit**

The functional unit is one square meter of installed product and the use stage is considered for one year of service life.

### **Cut off Criteria**

The cut-off criteria shall be 1% of renewable and non-renewable primary energy usage and 1% of the total mass of the unit process. The total neglected input flows per module shall be a maximum of 5% of energy usage and mass.

In practice, in this assessment, all data from the production data acquisition are considered, i.e. all raw materials used as per formulation, use of water, electricity and other fuels, the required packaging materials, and all direct production waste. Transport data on all considered inputs and output material are also considered.

### **Allocations**

In the present study some allocations have been made. Detailed explanations can be found in the chapters below.





Luxury Vinyl Tile – Allura Flex 1.00 & 0.55 Resilient Heterogeneous Vinyl Floor Covering

According to ISO 14025 and EN 15804

### **Co-product allocation**

No co-product allocation occurs in the product system.

### Allocation of multi-input processes

The Production and End of Life stage include incineration plants. In these processes different products are treated together within a process. The allocation procedures followed in these cases are based on a physical classification of the mass flows or calorific values.

Credits from energy substitution are allocated to the production stage, because the gained energy from energy substitution is lower than the energy input in this stage. The same quality of energy is considered.

### Allocation procedure of reuse, recycling and recovery

The installation waste and end of life waste is fed into incineration processes. Incineration processes include cogeneration processes which give thermal and power energy as outputs. It is assumed that this recovered energy offsets that produced by the European average grid mix and thermal energy generation from natural gas.

### Description of the allocation processes in the LCA report

The description of allocation rules in of this LCA report meets the requirements of the PCR.

#### **LCA Data**

As a general rule, specific data derived from specific production processes or average data derived from specific production processes have been used as the first choice as a basis for calculating an EPD.

For life cycle modeling of the considered products, the GaBi 6 Software System for Life Cycle Engineering, developed by Thinkstep has been used. All relevant LCA datasets are taken from the GaBi 6 software database. The datasets from the database GaBi are documented in the online documentation. To ensure comparability of results in the LCA, the basic data of GaBi database were used for energy, transportation and auxiliary materials.

### **Data Quality**

The requirements for data quality and LCA data correspond to the specifications of the PCR.

Foreground data are based on 1 year averaged data (year 2017). The reference ages of LCA datasets vary but are given in the table in the Appendix. The time period over which inputs to and outputs from the system is accounted for is 100 years from the year for which the data set is deemed representative. The technological LCA of the collected data reflects the physical reality of the declared product. The datasets are complete, conform to the system boundaries and the criteria for the exclusion of inputs and outputs and are geographical representative for the supply chain of Forbo flooring.

For life cycle modeling of the considered products the GaBi 6 Software System for Life Cycle Engineering, developed





Luxury Vinyl Tile – Allura Flex 1.00 & 0.55 Resilient Heterogeneous Vinyl Floor Covering

According to ISO 14025 and EN 15804

by Thinkstep, is used. All relevant LCA datasets are taken from the GaBi 6 software database. The last revision of the used data sets took place within the last 10 years.

### **System Boundaries**

<u>Production Stage</u> includes provision of all materials, products and energy, packaging processing and its transport, as well as waste processing up to the end-of waste state or disposal of final residues during the product stage.

<u>Transport and Installation Stage</u> includes provision of all materials, products and energy, as well as waste processing up to the end-of-waste state or disposal of final residues during the construction stage. These information modules also include all impacts and aspects related to any losses during this construction stage (i.e. production, transport, and waste processing and disposal of the lost products and materials). For the transportation a worldwide distribution is considered.

<u>Use Stage</u> includes provision and transport of all materials, products and related energy and water use, as well as waste processing up to the end-of-waste state or disposal of final residues during this part of the use stage. These information modules also include all impacts and aspects related to the losses during this part of the use stage (i.e. production, transport, and waste processing and disposal of the lost products and materials).

<u>End of Life Stage</u> includes provision and all transports, provision of all materials, products and related energy and water use. It also includes any declared benefits and loads from net flows leaving the product system that have not been allocated as co-products and that have passed the end-of-waste state in the form of reuse, recovery and/or recycling potentials.

#### **Power mix**

The selection of LCA data for the electricity generation is in line with the PCR.

The products are manufactured in Coevorden, the Netherlands. The GaBi 6 Hydropower dataset has therefore been used (reference year 2017). The energy supplier is providing Forbo with a certificate every year.

### CO<sub>2</sub>-Certificates

No CO<sub>2</sub>-certificates are considered in this study.





Luxury Vinyl Tile – Allura Flex 1.00 & 0.55 Resilient Heterogeneous Vinyl Floor Covering

According to ISO 14025 and EN 15804

### **Life Cycle Inventory Analysis**

In table 2 the environmental impacts for one lifecycle are presented for Allura Flex. In table 3 and 4 the environmental impacts are presented for all the lifecycle stages.

Table 2: Results of the LCA – Environmental impacts one lifecycle (one year) – Allura Flex 1.00

Impact Category : CML 2001 – Jan. 2016	Allura Flex 1.00	Allura Flex 0.55	Unit
Global Warming Potential (GWP 100 years)	3,62E+01	2,67E+01	kg CO2-Equiv.
Ozone Layer Depletion Potential (ODP. steady state)	1,20E-07	9,06E-08	kg R11-Equiv.
Acidification Potential (AP)	5,87E-02	4,56E-02	kg SO2-Equiv.
Eutrophication Potential (EP)	8,31E-03	6,05E-03	kg Phosphate-Equiv.
Photochem. Ozone Creation Potential (POCP)	5,10E-03	3,79E-03	kg Ethene-Equiv.
Abiotic Depletion Potential Elements (ADPE)	6,82E-05	5,25E-05	kg Sb-Equiv.
Abiotic Depletion Potential Fossil (ADPF)	4,38E+02	3,12E+02	[MJ]

Table 3: Results of the LCA – Environmental impact for Allura Flex 1.00 (one year)

Category : 1 – Jan. 2016	Manufacturing	Instal	Installation		End of Life			Credits
Unit	A1-3	A4	A5	B2	C1	C2	C3	D
[kg CO <sub>2</sub> -Eq.]	2,16E+01	9,08E-01	6,66E-01	3,16E-01	0,00E+00	4,57E-02	1,68E+01	-4,17E+00
[kg CFC11-Eq.]	1,18E-07	1,40E-14	3,99E-10	2,06E-09	0,00E+00	1,25E-15	1,49E-12	-9,05E-12
[kg SO <sub>2</sub> -Eq.]	3,55E-02	5,84E-03	1,06E-03	7,82E-04	0,00E+00	1,11E-04	2,24E-02	-7,00E-03
[kg PO <sub>4</sub> 3 Eq.]	7,17E-03	8,26E-04	1,66E-04	1,07E-04	0,00E+00	2,82E-05	7,74E-04	-7,57E-04
[kg Ethen Eq.]	5,47E-03	-3,45E-04	9,87E-05	5,51E-05	0,00E+00	-3,84E-05	4,05E-04	-5,49E-04
[kg Sb Eq.]	6,15E-05	3,63E-08	1,08E-07	1,58E-07	0,00E+00	3,75E-09	7,56E-06	-1,18E-06
[MJ]	4,45E+02	7,17E+00	9,93E+00	3,53E+00	0,00E+00	6,21E-01	2,87E+01	-5,74E+01
	1 – Jan. 2016  Unit  [kg CO <sub>2</sub> -Eq.]  [kg CFC11-Eq.]  [kg SO <sub>2</sub> -Eq.]  [kg PO <sub>4</sub> <sup>3-</sup> - Eq.]  [kg Ethen Eq.]  [kg Sb Eq.]	1 - Jan. 2016       Unit     A1-3       [kg CO <sub>2</sub> -Eq.]     2,16E+01       [kg CFC11-Eq.]     1,18E-07       [kg SO <sub>2</sub> -Eq.]     3,55E-02       [kg PO <sub>4</sub> <sup>3-</sup> - Eq.]     7,17E-03       [kg Ethen Eq.]     5,47E-03       [kg Sb Eq.]     6,15E-05	Unit         A1-3         A4           [kg CO <sub>2</sub> -Eq.]         2,16E+01         9,08E-01           [kg CFC11-Eq.]         1,18E-07         1,40E-14           [kg SO <sub>2</sub> -Eq.]         3,55E-02         5,84E-03           [kg PO <sub>4</sub> 3 Eq.]         7,17E-03         8,26E-04           [kg Ethen Eq.]         5,47E-03         -3,45E-04           [kg Sb Eq.]         6,15E-05         3,63E-08	Unit         A1-3         A4         A5           [kg CO <sub>2</sub> -Eq.]         2,16E+01         9,08E-01         6,66E-01           [kg CFC11-Eq.]         1,18E-07         1,40E-14         3,99E-10           [kg SO <sub>2</sub> -Eq.]         3,55E-02         5,84E-03         1,06E-03           [kg PO <sub>4</sub> 3 Eq.]         7,17E-03         8,26E-04         1,66E-04           [kg Ethen Eq.]         5,47E-03         -3,45E-04         9,87E-05           [kg Sb Eq.]         6,15E-05         3,63E-08         1,08E-07	1 – Jan. 2016           Unit         A1-3         A4         A5         B2           [kg CO <sub>2</sub> -Eq.]         2,16E+01         9,08E-01         6,66E-01         3,16E-01           [kg CFC11-Eq.]         1,18E-07         1,40E-14         3,99E-10         2,06E-09           [kg SO <sub>2</sub> -Eq.]         3,55E-02         5,84E-03         1,06E-03         7,82E-04           [kg PO <sub>4</sub> 3 Eq.]         7,17E-03         8,26E-04         1,66E-04         1,07E-04           [kg Ethen Eq.]         5,47E-03         -3,45E-04         9,87E-05         5,51E-05           [kg Sb Eq.]         6,15E-05         3,63E-08         1,08E-07         1,58E-07	Unit         A1-3         A4         A5         B2         C1           [kg CO <sub>2</sub> -Eq.]         2,16E+01         9,08E-01         6,66E-01         3,16E-01         0,00E+00           [kg CFC11-Eq.]         1,18E-07         1,40E-14         3,99E-10         2,06E-09         0,00E+00           [kg SO <sub>2</sub> -Eq.]         3,55E-02         5,84E-03         1,06E-03         7,82E-04         0,00E+00           [kg PO <sub>4</sub> <sup>3-</sup> - Eq.]         7,17E-03         8,26E-04         1,66E-04         1,07E-04         0,00E+00           [kg Ethen Eq.]         5,47E-03         -3,45E-04         9,87E-05         5,51E-05         0,00E+00           [kg Sb Eq.]         6,15E-05         3,63E-08         1,08E-07         1,58E-07         0,00E+00	I - Jan. 2016         A1-3         A4         A5         B2         C1         C2           [kg CO <sub>2</sub> -Eq.]         2,16E+01         9,08E-01         6,66E-01         3,16E-01         0,00E+00         4,57E-02           [kg CFC11-Eq.]         1,18E-07         1,40E-14         3,99E-10         2,06E-09         0,00E+00         1,25E-15           [kg SO <sub>2</sub> -Eq.]         3,55E-02         5,84E-03         1,06E-03         7,82E-04         0,00E+00         1,11E-04           [kg PO <sub>4</sub> 3 Eq.]         7,17E-03         8,26E-04         1,66E-04         1,07E-04         0,00E+00         2,82E-05           [kg Ethen Eq.]         5,47E-03         -3,45E-04         9,87E-05         5,51E-05         0,00E+00         -3,84E-05           [kg Sb Eq.]         6,15E-05         3,63E-08         1,08E-07         1,58E-07         0,00E+00         3,75E-09	Unit         A1-3         A4         A5         B2         C1         C2         C3           [kg CO <sub>2</sub> -Eq.]         2,16E+01         9,08E-01         6,66E-01         3,16E-01         0,00E+00         4,57E-02         1,68E+01           [kg CFC11-Eq.]         1,18E-07         1,40E-14         3,99E-10         2,06E-09         0,00E+00         1,25E-15         1,49E-12           [kg SO <sub>2</sub> -Eq.]         3,55E-02         5,84E-03         1,06E-03         7,82E-04         0,00E+00         1,11E-04         2,24E-02           [kg PO <sub>4</sub> 3 Eq.]         7,17E-03         8,26E-04         1,66E-04         1,07E-04         0,00E+00         2,82E-05         7,74E-04           [kg Ethen Eq.]         5,47E-03         -3,45E-04         9,87E-05         5,51E-05         0,00E+00         -3,84E-05         4,05E-04           [kg Sb Eq.]         6,15E-05         3,63E-08         1,08E-07         1,58E-07         0,00E+00         3,75E-09         7,56E-06

GWP = Global warming potential; ODP = Depletion potential of the stratospheric ozone layer; AP = Acidification potential of land and water; EP = Eutrophication potential; POCF = Formation potential of tropospheric ozone photochemical oxidants; ADPE = Abiotic depletion potential for non-fossil resources; ADPF = Abiotic depletion potential for fossil

Table 4: Results of the LCA – Environmental impact for Allura Flex 0.55 (one year)

•	Category : 1 – Jan. 2016	Manufacturing	Instal	Installation		End of Life		Credits	
Parameter	Unit	A1-3	A4	A5	B2	C1	C2	C3	D
GWP	[kg CO <sub>2</sub> -Eq.]	1,52E+01	7,16E-01	5,25E-01	3,16E-01	0,00E+00	3,61E-02	1,32E+01	-3,29E+00
ODP	[kg CFC11-Eq.]	8,82E-08	1,10E-14	3,15E-10	2,06E-09	0,00E+00	9,83E-16	1,18E-12	-7,13E-12
AP	[kg SO <sub>2</sub> -Eq.]	2,72E-02	4,60E-03	8,38E-04	7,82E-04	0,00E+00	8,75E-05	1,76E-02	-5,52E-03
EP	[kg PO <sub>4</sub> 3 Eq.]	5,13E-03	6,51E-04	1,31E-04	1,07E-04	0,00E+00	2,22E-05	6,10E-04	-5,97E-04
POCP	[kg Ethen Eq.]	4,07E-03	-2,72E-04	7,78E-05	5,51E-05	0,00E+00	-3,03E-05	3,20E-04	-4,32E-04
ADPE	[kg Sb Eq.]	4,72E-05	2,86E-08	8,51E-08	1,58E-07	0,00E+00	2,95E-09	5,96E-06	-9,28E-07
ADPF	[MJ]	3,17E+02	5,65E+00	7,83E+00	3,53E+00	0,00E+00	4,90E-01	2,26E+01	-4,53E+01

GWP = Global warming potential; ODP = Depletion potential of the stratospheric ozone layer; AP = Acidification potential of land and water; EP = Eutrophication potential; POCP = Formation potential of tropospheric ozone photochemical oxidants; ADPE = Abiotic depletion potential for non-fossil resources; ADPF = Abiotic depletion potential for fossil resources

The relative contribution of each process stage to each impact category for Allura Flex 1.00 is shown in figure 3 and for



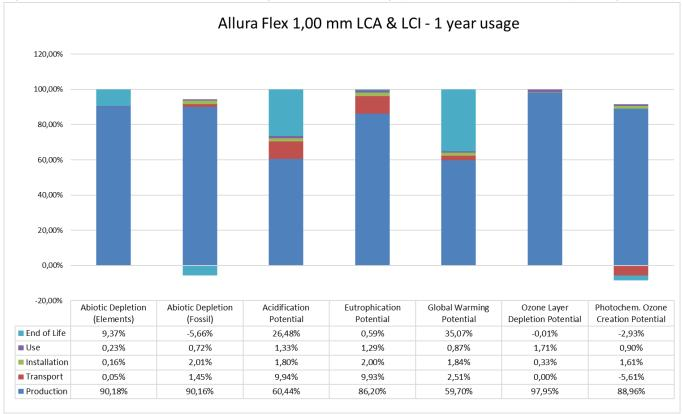


Luxury Vinyl Tile – Allura Flex 1.00 & 0.55 Resilient Heterogeneous Vinyl Floor Covering

According to ISO 14025 and EN 15804

Allura Flex 0.55 in figure 4.

Figure 3: relative contribution of each process stage to each impact category for Allura Flex 1.00 for a one year usage.







Luxury Vinyl Tile - Allura Flex 1.00 & 0.55 Resilient Heterogeneous Vinyl Floor Covering

According to ISO 14025 and EN 15804

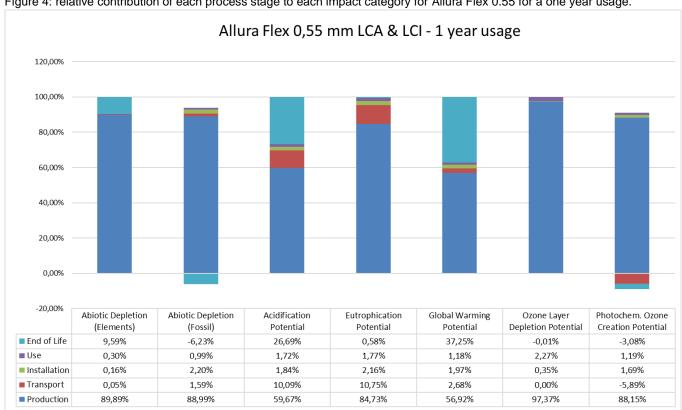


Figure 4: relative contribution of each process stage to each impact category for Allura Flex 0.55 for a one year usage.

### Interpretation

The interpretation of the results has been carried out considering the assumptions and limitations declared in the EPD, both methodology- and data-related for a one year usage.

In all of the impact categories the production stage has the main contribution to the overall impact. The raw material supply is the key contributor for all of these impact categories with a share of 71 – 98% of the total impact of the production stage. Main contributors for the raw materials are the production of PVC and plasticizers.

Although Forbo declares in the EPD a worldwide distribution by truck (903 km) and container ship (1520 km) the transport stage has a limited effect on most of the impacts. Only AP and EP have a significant share of 10-11% which is mainly due to the ocean ship used for transporting the material overseas.

For AP, EP, GWP, POCP, and ADPF the adhesive as main contributor for the flooring installation has a minor impact of around 2% of the total environmental impact of Allura Flex.

In the Use stage ADPF, AP, EP, GWP, ODP and POCP have a share between 1 to 2% of the total impacts. This is mainly caused by the electricity needed to vacuum the floor and to a lower extent by the detergent used to clean the





Luxury Vinyl Tile – Allura Flex 1.00 & 0.55 Resilient Heterogeneous Vinyl Floor Covering

According to ISO 14025 and EN 15804

floor. The cleaning regime used in the calculations is a worst case scenario which will be in practice almost always be lower.

Energy recovery from incineration and the respective energy substitution at the end of life results in a small credit for ADPF and POCP in the End of Life stage. For EP and ODP the End of Life stage has a very small impact on the total. This is mainly due to the fact that the waste at the End of Life stage is considered as being incinerated.

For GWP, ADPE and AP the End of Life stage has got a big influence of respectively 37, 9 and 27% on the total impacts of these impact categories. Also for these three categories this is caused by the incineration of the waste at the End of Life stage.

#### Resource use

In table 5 and 6 the parameters describing resource use are presented for all the lifecycle stages for a one year usage.

Table 5: Results of the LCA – Resource use for Allura Flex 1.00 (one year)

		Manufacturing	Instal	Installation		nstallation Use (1yr) End of Life		(1yr) End of Life			Credits
Parameter	Unit	A1-3	A4	A5	B2	C1	C2	C3	D		
PERE	[MJ]	6,92E+01	-	-	-	-	-	-	-		
PERM	[MJ]	0,00E+00	-	-	-	-	-	-	-		
PERT	[MJ]	6,92E+01	3,04E-01	3,58E-01	1,58E+00	0,00E+00	3,44E-02	5,77E+00	-1,40E+01		
PENRE	[MJ]	4,43E+02	-	-	-	-	-	-	-		
PENRM	[MJ]	2,57E+01	-	-	-	-	-	-	-		
PENRT	[MJ]	4,68E+02	7,19E+00	1,02E+01	5,40E+00	0,00E+00	6,23E-01	3,19E+01	-7,30E+01		
SM	[kg]	2,17E+00	0,00E+00	0,00E+00	0,00E+00	0,00E+00	0,00E+00	0,00E+00	0,00E+00		
RSF	[MJ]	7,52E-07	2,92E-29	4,36E-21	3,48E-24	0,00E+00	3,37E-30	2,26E-20	0,00E+00		
NRSF	[MJ]	9,54E-06	4,43E-28	5,13E-20	4,09E-23	0,00E+00	5,11E-29	2,66E-19	-5,52E-29		
FW	[m <sup>3</sup> ]	5,14E-02	5,61E-04	2,19E-03	2,38E-03	0,00E+00	6,33E-05	3,48E-02	-1,91E-02		

PERE = Use of renewable primary energy excluding renewable primary energy resources used as raw materials; PERM = Use of renewable primary energy resources used as raw materials; PERT = Total use of renewable primary energy resources; PENRE = Use of non-renewable primary energy excluding non-renewable primary energy resources used as raw materials; PENRM = Use of non-renewable primary energy resources used as raw materials; PENRT = Total use of non-renewable primary energy resources; SM = Use of secondary material; RSF = Use of renewable secondary fuels; NRSF = Use of non-renewable secondary fuels; FW = Use of non-renewable secondary fuels; PENRT = Total use of non-renewable primary energy resources; SM = Use of secondary fuels; FW = Use of renewable secondary fuels; FW = Use of non-renewable secondary fuels; FW = Use of non-renewable primary energy resources.

Table 6: Results of the LCA – Resource use for Allura Flex 0.55 (one year)

		Manufacturing	Instal	Installation L		e (1yr) End of Life			Credits
Parameter	Unit	A1-3	A4	A5	B2	C1	C2	C3	D
PERE	[MJ]	5,38E+01	-	-	-	-	-	-	-
PERM	[MJ]	0,00E+00	-	-	-	-	-	-	-
PERT	[MJ]	5,38E+01	2,39E-01	2,82E-01	1,58E+00	0,00E+00	2,71E-02	4,55E+00	-1,11E+01
PENRE	[MJ]	3,10E+02	-	-	-	-	ı	ı	ı
PENRM	[MJ]	2,36E+01	-	-	-	-	ı	•	•
PENRT	[MJ]	3,34E+02	5,67E+00	8,00E+00	5,40E+00	0,00E+00	4,91E-01	2,51E+01	-5,75E+01
SM	[kg]	1,90E+00	0,00E+00	0,00E+00	0,00E+00	0,00E+00	0,00E+00	0,00E+00	0,00E+00
RSF	[MJ]	5,56E-07	2,30E-29	3,44E-21	3,48E-24	0,00E+00	2,65E-30	1,78E-20	0,00E+00
NRSF	[MJ]	7,06E-06	3,49E-28	4,04E-20	4,09E-23	0,00E+00	4,03E-29	2,10E-19	-4,36E-29
FW	[m <sup>3</sup> ]	3,83E-02	4,42E-04	1,72E-03	2,38E-03	0,00E+00	4,99E-05	2,74E-02	-1,51E-02

PERE = Use of renewable primary energy excluding renewable primary energy resources used as raw materials; PERM = Use of renewable primary energy resources used as raw materials; PERT = Total use of renewable primary energy resources; PENRE = Use of non-renewable primary energy excluding non-renewable primary energy resources used as raw materials; PENRM = Use of non-renewable primary energy resources used as raw materials; PENRT = Total use of non-renewable primary energy resources; SM = Use of secondary material; RSF = Use of renewable secondary fuels; NRSF = Use of non-renewable secondary fuels; FW = Use of non-renew





Luxury Vinyl Tile – Allura Flex 1.00 & 0.55 Resilient Heterogeneous Vinyl Floor Covering

According to ISO 14025 and EN 15804

### Waste categories and output flows

In table 7 and 8 other environmental information describing different waste categories and output flows are presented for all the lifecycle stages.

Table 7: Results of the LCA - Output flows and Waste categories for Allura Flex 1.00 (one year)

		Manufacturing	Transport	Installation	Use (1yr)	End of Life/credits			
Parameter	Unit	A1-3	A4	A5	B2	C1	C2	C3	D
HWD	[kg]	3,83E-03	3,13E-07	3,56E-09	2,17E-09	0,00E+00	3,60E-08	2,02E-07	-2,97E-08
NHWD	[kg]	8,23E-01	4,64E-04	4,69E-03	1,30E-02	0,00E+00	5,22E-05	1,04E+01	-3,12E-02
RWD	[kg]	7,93E-03	9,54E-06	9,02E-05	7,17E-04	0,00E+00	8,53E-07	1,25E-03	-6,17E-03
CRU	[kg]	0,00E+00	0,00E+00	0,00E+00	0,00E+00	0,00E+00	0,00E+00	0,00E+00	0,00E+00
MFR	[kg]	0,00E+00	0,00E+00	0,00E+00	0,00E+00	0,00E+00	0,00E+00	0,00E+00	0,00E+00
MER	[kg]	0,00E+00	0,00E+00	0,00E+00	0,00E+00	0,00E+00	0,00E+00	0,00E+00	0,00E+00
EE Power	[MJ]	0,00E+00	0,00E+00	4,47E-01	0,00E+00	0,00E+00	0,00E+00	1,72E+01	0,00E+00
EE Thermal energy	[MJ]	0,00E+00	0,00E+00	8,05E-01	0,00E+00	0,00E+00	0,00E+00	3,14E+01	0,00E+00

HWD = Hazardous waste disposed; NHWD = Non-hazardous waste disposed; RWD = Radioactive waste disposed; CRU = Components for re-use; MFR = Materials for recycling; MER = Materials for energy recovery; EE = Exported energy per energy carrier

Table 8: Results of the LCA - Output flows and Waste categories for Allura Flex 0.55 (one year)

		Manufacturing	Transport	Installation	Use (1yr)	End of Life/credits			
Parameter	Unit	A1-3	A4	A5	B2	C1	C2	C3	D
HWD	[kg]	2,76E-03	2,47E-07	2,81E-09	2,17E-09	0,00E+00	2,84E-08	1,59E-07	-2,34E-08
NHWD	[kg]	5,52E-01	3,66E-04	3,70E-03	1,30E-02	0,00E+00	4,12E-05	8,21E+00	-2,46E-02
RWD	[kg]	5,85E-03	7,52E-06	7,11E-05	7,17E-04	0,00E+00	6,72E-07	9,88E-04	-4,86E-03
CRU	[kg]	0,00E+00	0,00E+00	0,00E+00	0,00E+00	0,00E+00	0,00E+00	0,00E+00	0,00E+00
MFR	[kg]	0,00E+00	0,00E+00	0,00E+00	0,00E+00	0,00E+00	0,00E+00	0,00E+00	0,00E+00
MER	[kg]	0,00E+00	0,00E+00	0,00E+00	0,00E+00	0,00E+00	0,00E+00	0,00E+00	0,00E+00
EE Power	[MJ]	0,00E+00	0,00E+00	3,53E-01	0,00E+00	0,00E+00	0,00E+00	1,36E+01	0,00E+00
EE Thermal	[MJ]	0,00E+00	0,00E+00	6,34E-01	0,00E+00	0,00E+00	0,00E+00	2,47E+01	0,00E+00
energy	[ [IVIJ]	I AH DA/D. AL. I						, ,,,,,,,,,,,,,,,,,,,,,,,,,,,,,,,,,,,,,	

HWD = Hazardous waste disposed; NHWD = Non-hazardous waste disposed; RWD = Radioactive waste disposed; CRU = Components for re-use; MFR = Materials for recycling; MER = Materials for energy recovery; EE = Exported energy per energy carrier

### **Additional Environmental Information**

To be fully transparant Forbo Flooring does not only want to declare the environmental impacts required in the PCR, but also the impacts on human health and eco-toxicity. Furthermore the outcome of the calculations according to the european Standard EN15804 are published in this section.

### **Toxicity**

For this calculations the USEtoxTM model is used as being the globally recommended preferred model for characterization modeling of human and eco-toxic impacts in LCIA by the United Nations Environment Programme SETAC Life Cycle Initiative.

According to the "ILCD Handbook: Recommendations for Life Cycle Impact Assessment in the European context" the





Luxury Vinyl Tile – Allura Flex 1.00 & 0.55 Resilient Heterogeneous Vinyl Floor Covering

According to ISO 14025 and EN 15804

recommended characterization models and associated characterization factors are classified according to their quality into three levels:

- Level I (recommended and satisfactory),
- o level II (recommended but in need of some improvements)
- o level III (recommended, but to be applied with caution).

A mixed classification sometimes is related to the application of the classified method to different types of substances. USEtoxTM is classified as Level II / III, unlike for example the CML impact categories which are classified as Level I.

Table 9: Results of the LCA - Environmental impacts one lifecycle (one year) - Allura Flex

Impact Category : USEtox	Allura Flex 1.00	Allura Flex 0.55	Unit
Eco toxicity	2,30E-02	1,71E-02	PAF m3.day
Human toxicity, cancer	8,05E-09	5,65E-09	Cases
Human toxicity, non-canc.	3,18E-09	2,28E-09	Cases

In the following tables the impacts are subdivided into the lifecycle stages.

Table 10 Results of the LCA – Environmental impact for Allura Flex 1.00 (one year)

Impact Category : USEtox	Unit	Production	Transport	Installation	Use (1yr)	End of Life
Eco toxicity	PAF m3.day	2,00E-02	1,68E-03	1,02E-03	4,43E-04	-1,35E-04
Human toxicity, cancer	cases	8,23E-09	1,61E-12	1,81E-11	1,23E-11	-2,03E-10
Human toxicity, non-canc.	cases	3,12E-09	7,14E-13	6,53E-11	7,13E-13	-4,89E-12

Table 11: Results of the LCA – Environmental impact for Allura Flex 0.55 (one year)

Impact Category : USEtox	Unit	Production	Transport	Installation	Use (1yr)	End of Life
Eco toxicity	PAF m3.day	1,47E-02	1,32E-03	8,03E-04	4,43E-04	-1,06E-04
Human toxicity, cancer	cases	5,78E-09	1,27E-12	1,42E-11	1,23E-11	-1,60E-10
Human toxicity, non-canc.	cases	2,24E-09	5,63E-13	5,15E-11	7,13E-13	-3,86E-12

### Interpretation

The interpretation of the results has been carried out considering the assumptions and limitations declared in the EPD, both methodology- and data-related for a <u>one year usage</u>.

In all the Toxicity categories the production stage is the main contributor to the total overall impact. The raw material supply has a share of 84-99% of the production stage, mainly caused by the manufacturing of PVC.

The transport stage is negligible for Human toxicity (cancer) and Human toxicity (non-canc.). For Ecotoxicity it has a relatively minor impact of 7-8%, mainly caused by the use of diesel for the trucks.

The adhesive used for the installation of Allura Flex is the dominant contributor for all toxicity categories, where especially Ecotoxicity is having a more significant share of almost 5% compared to the negligible 0.02% for Human toxicity (cancer) and Human toxicity (non-canc.).

The Use stage has a very small impact for all three impact categories. This is mainly due to the use of electricity and detergent for the cleaning of the floor. The cleaning regime used in the calculations is a worst case scenario which will be in practice almost always be lower.

Energy recovery from incineration and the respective energy substitution at the end of life results in a very small credit for all three toxicity categories.



Luxury Vinyl Tile – Allura Flex 1.00 & 0.55 Resilient Heterogeneous Vinyl Floor Covering

According to ISO 14025 and EN 15804

### References

GABI 6 2012	PE INTERNATIONAL AG; GaBi 6: Software-System and Database for Life Cycle
	Engineering. Copyright, TM. Stuttgart, Echterdingen, 1992-2017.
GaBi 6 2012D	GaBi 6: Documentation of GaBi 6: Software-System and Database for Life Cycle
	Engineering. Copyright, TM. Stuttgart, Echterdingen, 1992-2017. http://documentation.gabi-
	software.com/
UL ENVIRONMENT	UL Environment's Program Operator Rules
PE 2012	Description of Selected Impact Categories, PE International AG, 2012
ILCD Handbook: General	European Commission-Joint Research Centre - Institute for Environment and Sustainability:
guide for Life Cycle	International Reference Life Cycle Data System (ILCD) Handbook- Recommendations for
Assessment - Detailed	Life Cycle Impact Assessment in the European context. First edition November 2011. EUR
guidance	24571 EN. Luxemburg. Publications Office of the European Union; 2011
STANDARDS AND LAWS	
DIN EN ISO 14044	Environmental management - Life cycle assessment - Requirements and guidelines (ISO
	14044:2006); German and English version EN ISO 14044
ISO 14025 2006	DIN EN ISO 14025: Environmental labels and declarations — Type III environmental
	declarations — Principles and procedures
ISO 14040 2006	Environmental management - Life cycle assessment - Principles and framework (ISO
	14040); German and English version EN ISO 14040
CEN/TR 15941	Sustainability of construction works - Environmental product declarations - Methodology for
	selection and use of generic data; German version CEN/TR 15941
EN 16810	Resilient, textile and laminate floor coverings - Environmental product declarations - Product
	category rules
EN 15804	EN 15804: Sustainability of construction works — Environmental Product Declarations —
	Core rules for the product category of construction products
CPR	REGULATION (EU) № 305/2011 OF THE EUROPEAN PARLIAMENT AND OF THE
	COUNCIL of 9 March 2011 laying down harmonized conditions for the marketing of
	construction products and repealing Council Directive 89/106/EEC
EN-ISO 10874	Resilient, textile and laminate floor coverings – Classification
EN 651	Resilient floor coverings – Polyvinyl chloride floor coverings with foam layer - Specification





Luxury Vinyl Tile – Allura Flex 1.00 & 0.55 Resilient Heterogeneous Vinyl Floor Covering

According to ISO 14025 and EN 15804

# Life Cycle Assessment

## Allura Flex



LCA study conducted by:
Forbo Flooring
Industrieweg 12
1566 JP Assendelft
The Netherlands

July 2018





Luxury Vinyl Tile – Allura Flex 1.00 & 0.55 Resilient Heterogeneous Vinyl Floor Covering

According to ISO 14025 and EN 15804

### **Authors:**

Floris Zeitler, Forbo

Forbo Flooring BV Industrieweg 12

1566 JP Assendelft, The Netherlands Tel. +31 (0) 75 6477477

Fax +31 (0) 75 6477707
E-mail floris.zeitler@forbo.com
Internet www.forbo-flooring.com

## **Nomenclature**

Abbreviation Explanation

ADPF Abiotic Depletion Potential Fossil
ADPE Abiotic Depletion Potential Elements

AP Acidification Potential

BLBSB Benefits and Loads Beyond the System Boundary

CRU Components for re-use

EE Exported energy per energy carrier

EP Eutrophication Potential

EPD Environmental Product Declaration FCSS Floor Covering Standard Symbol

FW Use of net fresh water
GWP Global Warming Potential
HWD Hazardous waste disposed
LCA Life Cycle Assessment
LCI Life Cycle Inventory analysis
LCIA Life Cycle Impact Assessment
MER Materials for energy recovery

MFR Materials for recycling

NRSF Use of non-renewable secondary fuels
ODP Ozone Layer Depletion Potential

PENRE Use of non-renewable primary energy excluding non-renewable primary energy resources used as

raw materials

PENRM Use of non-renewable primary energy resources used as raw materials

PENRT Total use of non-renewable primary energy resources

PERE Use of renewable primary energy excluding renewable primary energy resources used as raw

materials

PERM Use of renewable primary energy resources used as raw materials

PERT Total use of renewable primary energy resources

PCR Product Category Rules

POCP Photochemical Ozone Creation Potential RSF Use of renewable secondary fuels

RSL Reference Service Life
RWD Radioactive waste disposed
SM Use of secondary material





Luxury Vinyl Tile – Allura Flex 1.00 & 0.55 Resilient Heterogeneous Vinyl Floor Covering

According to ISO 14025 and EN 15804

### **General**

The present LCA study of the company Forbo Flooring, a manufacturer of resilient floor coverings, has been performed by Forbo Flooring and has been conducted according to the requirements of the European Standard EN15804 and EN16810 "Resilient, textile and laminate floor coverings – Environmental product declarations – Product category rules. The LCA report was sent to verification on 16/07/18.

## Scope

This document is the LCA report for the "Environmental Product Declaration" (EPD) of "Allura Flex".

The provision of an LCA report is required for each EPD of the EPD-program holder (UL Environment). This document shows how the calculation rules were applied and describes additional LCA information on the Life Cycle Assessment in accordance with the requirements of ISO 14040 series.

## Content, structure and accessibility of the LCA report

The LCA report provides a systematic and comprehensive summary of the project documentation supporting the verification of an EPD.

The report documents the information on which the Life Cycle Assessment is based, while also ensuring the additional information contained within the EPD complies with the requirements of ISO 14040 series.

The LCA report contains all of the data and information of importance for the details published in the EPD. Care is been given to all explanations as to how the data and information declared in the EPD arises from the Life Cycle Assessment.

The verification of the EPD is aligned towards the structure of the rule document based on ISO 14025, EN15804 and EN 16810.

## Goal of the study

The reason for performing this LCA study is to publish an EPD based on EN 16810, EN 15804 and ISO 14025. This study contains the calculation and interpretation of the LCA results for Allura Flex complying with EN-ISO 10582: Resilient floor coverings – Heterogeneous polyvinyl chloride floor coverings - Specification.

Manufactured by Forbo-Novilon B.V. De Holwert 12 7741 KC Coevorden The Netherlands

The following life cycle stages were considered:

- Product stage
- Transport stage
- Installation stage
- Use stage
- End-of-life stage
- Benefits and loads beyond the product system boundary

The main purpose of EPD is for use in business-to-business communication. As all EPD are publicly available on the website of UL Environment and therefore are accessible to the end consumer they can also be used in business-to-consumer communication.

The intended use of the EPD is to communicate environmentally related information and LCA results to support the assessment of the sustainable use of resources and of the impact of construction works on the environment





Luxury Vinyl Tile – Allura Flex 1.00 & 0.55 Resilient Heterogeneous Vinyl Floor Covering

According to ISO 14025 and EN 15804

## Scope of the study

### Declared / functional unit

The declaration refers to the declared/functional unit of 1m<sup>2</sup> installed flooring product.

### **Declaration of construction products classes**

The LCA report refers to a manufacturer declaration of type 1a): Declaration of a specific product from a manufacturer's plant.

Allura Flex Vinyls are also known under the following brand names:

Allura Flex Wood, Allura Flex Stone and Allura Flex Abstract

Allura Flex is produced at the following manufacturing site: Forbo-Novilon B.V.
De Holwert 12
7741 KC Coevorden
The Netherlands





Luxury Vinyl Tile – Allura Flex 1.00 & 0.55 Resilient Heterogeneous Vinyl Floor Covering

According to ISO 14025 and EN 15804

### **Product Definition**

### **Product Classification and description**

This declaration covers the Allura Flex Luxury Vinyl Tiles collection, Forbo Allura Flex loose lay tiles bring a new design concept to loose lay installation. This multi-layer dimensionally stable high tech vinyl tile is designed to reflect the latest flooring trends and offers unique designs and endless combination opportunities. Allura Flex loose lay tiles and planks present a versatile solution in Luxury Vinyl Tiles. The collection offers high quality, dimensionally stable, heterogeneous vinyl tiles that have been specifically designed for loose lay installation using a tackifier.

The combination of a glass fleece carrier and well balanced multiple calendared layers provides strength, durability and longevity. A record of sustainable criteria makes Allura Flex LVT a preferred choice: phthalate free with recycled raw material, produced by using green energy in efficient manufacturing environments that can boast 100% recycling capability.

Allura Flex LVT from Forbo Flooring is a resilient floor covering complying with all the requirements of EN 651: Resilient floor coverings – Polyvinyl chloride floor coverings with foam layer - Specification. The key raw materials include PVC, plasticizer, mineral filler, stabilizers and glass fiber.

Allura Flex is produced by Forbo Flooring and is sold worldwide. This declaration refers to Allura Flex Luxury Vinyl Tiles of 4-5 mm nominal thickness with a 1.00 mm or a 0.55 mm wear layer covering a broad range of designs and colors: Allura Flex Wood, Allura Flex Stone and Allura Flex Abstract.

Allura Flex is built up in 6 layers:




Figure 1: Typical construction

- 1. Easy to clean and maintain, scratch and stain resistant topcoat
- 2. A durable wear layer suitable for high traffic areas
- 3. Multiple layers of ink creating in-depth true to nature patterns
- 4. The thick glass fleece is the basis for dimensional stable planks and tiles
- 5. The calandered backing consists out of ≥ 50% recycled content and is contributing to the stability and balance of the loose lay properties
- 6. The mechanical foam balances the product and is able to absorb minor irregularities of the subfloor

This declaration refers to the declared/functional unit of 1 m2 installed flooring product.





Luxury Vinyl Tile – Allura Flex 1.00 & 0.55 Resilient Heterogeneous Vinyl Floor Covering

According to ISO 14025 and EN 15804

## Range of application

Allura Flex is classified in accordance with EN 651 to be installed in the following use areas defined in EN-ISO 10874:

Area of application	Allura Flex 0.55	Allura Flex 1.00	
	Class 33	Class 34	
Commercial			
	Class 42	Class 43	
Industrial			

### **Product Standard**

The products considered in this EPD have the following technical specifications:

 Meets or exceeds all technical requirements in EN 651: Resilient floor coverings – Polyvinyl chloride floor coverings with foam layer - Specification



Allura Flex meets the requirements of EN 14041

### **Accreditation**

- o ISO 9001 Quality Management System
- o ISO 14001 Environmental Management System
- o SA 8000 Social Accountability Standard

## **Delivery status**

Characteristics Nominal Value (1.00 wear layer)		Nominal Value (0.55 wear layer)	Unit
Product thickness	5.00	4.00	mm
Product Weight	6.55	5.20	kg/m²
Tiles Width x Length	50x50 / 100x100	50x50 / 75x50 / 80x80	cm
Planks Width x Length	100x20 / 120x20 / HP 120x20 / 150x28	100x20 / 120x20 / 150x28	cm





Luxury Vinyl Tile – Allura Flex 1.00 & 0.55 Resilient Heterogeneous Vinyl Floor Covering

According to ISO 14025 and EN 15804

### **Material Content**

Component	Material	Availability	Mass %	Origin of raw material
Binder	PVC DOTP & Dibenzoates	Non-renewable – limited Non-renewable - limited	34 15	Europe Europe
Filler	Calcium carbonate Dolomite	Abundant mineral Abundant mineral	11 11	Europe
Stabilizers and process additives	proprietary mixtures & lubricants	non-renewable - limited	3	Europe
Carrier	Glass fiber tissue	Nonrenewable - limited	1	Netherlands/Germany
Pigments	Titanium Dioxide plus others	Nonrenewable - limited	< 0.5	Europe
Finish	PU lacquer	Nonrenewable - limited	< 0.5	Europe
Recycle	Post-production waste		24	Internal

### **Production of Main Materials**

**PVC**: Polymer which is produced by the polymerization of vinyl chloride monomer.

**DOTP**: A non-phthalate plasticizer, being the diester of terephthalic acid and the branched-chain 2-ethylhexanol. This colorless viscous liquid used for softening PVC plastics is known for chemical similarity to general purpose phthalates such as DEHP and DINP, but without any negative regulatory pressure.

**Stabilizer Ba/Zn:** Mixed metal stabilizer made from barium and zinc stearate. It is used to avoid PVC degradation during processing at relative high temperature.

**Calcium carbonate:** An abundant mineral found in all parts of the world as the chief substance in rocks (i.e., marble and limestone). It can be ground to varying particle sizes and is widely used as filler.

Dolomite: An abundant mineral mined in northern Norway

**Titanium dioxide:** A white pigment produced from the mineral rutile, a naturally occurring form of titanium dioxide. The production of the pigment is a large-scale chemical process.

Finish: Thermally cross linked polyurethane coating.

## **Production of the Floor Covering**

The production of Allura Flex includes the following processes:

- Preparation of PVC plastisols (mixture of PVC, plasticizer and additives, may also contain filler and pigments)
- Impregnation of the glass fleece with a highly filled plastisol followed by the application of a thin white plastisol coating.
- Rotogravure printing, using water based inks, to produce wood, stone or abstract designs.
- Application of calendered PVC topcoat and PU lacquer.
- An intermediate backing layer is applied to the underside of the impregnated glass fleece. This plasticized PVC layer, which is applied by a calender, contains a minimum of 50% of reused production waste.
- The final backing layer, a mechanically foamed PVC plastisol, is then applied to the calendered layer. Both the
  backing layer and the wear layer are then mechanically embossed to enhance the loose lay properties of the
  backing and to enhance the visual appearance of the surface, respectively.





Luxury Vinyl Tile – Allura Flex 1.00 & 0.55 Resilient Heterogeneous Vinyl Floor Covering

According to ISO 14025 and EN 15804

• The finished product is then trimmed, inspected and cut into tiles of a specified size. Trimming and rejected product are recycled back into the calendered backing layer.

## Health, Safety and Environmental Aspects during Production

- ISO 14001 Environmental Management System
- SA 8000 Social Accountability standard

### **Production Waste**

Rejected material and the cuttings of the trimming stage are being reused in the manufacturing process of heterogeneous vinyl.

Packaging materials are being collected separately and externally recycled.

## **Delivery and Installation of the Floor Covering**

### **Delivery**

A worldwide distribution by truck and container ship is considered. On average every square meter of Allura Flex is transported as follows:

Transport distance 40 t truck
 624 km

Transport distance 7.5t truck (Fine distribution) 279 km

Capacity utilization trucks (including empty runs)
 Transport distance Ocean ship
 Capacity utilization Ocean ship
 48%

### Installation

Because of the specific techniques used during the installation of Allura Flex approximately 2% of the material is cut off as installation waste. For installation of Allura Flex on the floor a scenario has been modeled assuming 0.1 kg/m2 of adhesive is applied to the sub-floor. Waste during the installation process may be recycled through the manufacturer's facility or disposed of via landfill or incineration.

## Health, Safety and Environmental Aspects during Installation

Forbo flooring recommends to use (low) zero emission adhesives for installing Allura Flex floorcovering.

### Waste

Waste during the installation process may be recycled as floor covering through the manufacturers' facilities or disposed of via land fill or thermally recycled in a waste incineration plant.

### **Packaging**

Cardboard tubes and packaging paper can be collected separately and should be used in a local recycling process. In the calculation model 100% incineration is taken into account for which there is a credit received.

### **Use stage**

The service lifetime of a floor covering for a certain application on a floor is too widespread to give one common number. For this EPD model the reference service lifetime (RSL) is set to one year. This means that all impacts for the use phase are based on the cleaning and maintenance model for one year. Depending on the area of use, the





Luxury Vinyl Tile – Allura Flex 1.00 & 0.55 Resilient Heterogeneous Vinyl Floor Covering

According to ISO 14025 and EN 15804

technical lifetime advised by the manufacturer and the estimated time on the floor by the customer, the service lifetime can be determined. The use phase impacts should be calculated with the foreseen service life to arrive at the total environmental impact.

### **Cleaning and Maintenance**

Level of use	Cleaning Process	Cleaning Frequency	Consumption of energy and resources
Commercial/Residential/Industrial	Vacuuming	Twice a week	Electricity
	Damp mopping	Once a week	Hot water
			Neutral detergent

For the calculations the following cleaning regime is considered:

- Dry cleaning with a 1.5 kW vacuum cleaner for 0.21 min/m<sup>2</sup>, twice a week. This equates to 0.55 kWh/m<sup>2</sup>\*year.
- Once a week wet cleaning with 0.062 l/m² water and 0.0008 kg/m² detergent. This result in the use of 3.224 l/m²\*year water and 0.04 kg/m²\*year detergent. The wet cleaning takes place without power machine usage. Waste water treatment of the arising waste water from cleaning is considered.

The cleaning regime that is recommended in practice will be highly dependent on the use of the premises where the floor covering is installed. In high traffic areas more frequent cleaning will be needed compared to areas where there is low traffic. The use of an entrance mat of at least four steps will reduce the cleaning frequency.

The cleaning regime used in the calculations is suitable for high traffic areas and is a worst case scenario.

### **Prevention of Structural Damage**

All newly laid floor covering should be covered and protected with a suitable non-staining protective covering if other building activities are still in progress. Use protective feet on chairs and tables to reduce scratching. Castor wheels should be suitable for resilient floor coverings

### **Health Aspects during Usage**

Allura Flex is complying with:

- AgBB requirements
- CHPS section 01350
- French act Grenelle: A+

Low emissions & phthalate free manufacturing ensures Allura Flex can contribute to a healthy indoor environment

### **End of Life**

The deconstruction of installed Allura Flexs from the floor can be done manually and, therefore, no electrical energy is required for this process.

For the End of Life stage 100% incineration is taken into account, the average distance to the incineration plant or landfill facility per lorry is set to 200 km.





Luxury Vinyl Tile – Allura Flex 1.00 & 0.55 Resilient Heterogeneous Vinyl Floor Covering

According to ISO 14025 and EN 15804

## Life Cycle Assessment

A full Life Cycle Assessment has bee carried out according to ISO 14040 and ISO 14044.

The following Life Cycle Stages are assessed:

- A1-3: Product Stage (Raw material acquisition, transportation to Manufacturing and Manufacturing)
- A4-5: Construction stage (Transport Gate to User, Installation flooring)
- o B2: Use Stage (Maintenance of the floor)
- C1-4: End of Life Stage (Deconstruction, transport, waste processing, disposal)
- o D: Benefits and loads beyond the system boundary (Reuse, recovery, recycling potential)

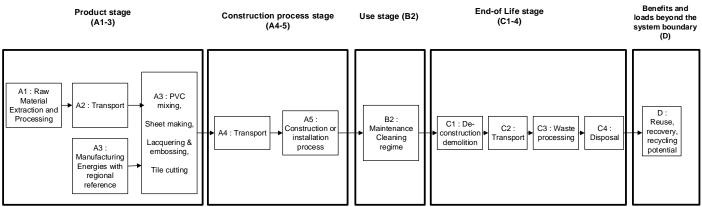


Figure 2: Flow chart of the Life Cycle Assessment

Comparisons of different floor coverings are only allowed, where EN 15804 consistent and/or preverified background data and EN 15804 consistent calculation methods and database versions are used and when the building context is taken into account, i.e. on the basis of the same use-classification (EN ISO 10874), same service life and comparable assumptions for the end of life.

### **Description of the declared Functional Unit**

The functional unit is one square meter of installed product and the use stage is considered for one year of service life.

### **Cut off Criteria**

The cut-off criteria shall be 1% of renewable and non-renewable primary energy usage and 1% of the total mass of the unit process. The total neglected input flows per module shall be a maximum of 5% of energy usage and mass.

In practice, in this assessment, all data from the production data acquisition are considered, i.e. all raw materials used as per formulation, use of water, electricity and other fuels, the required packaging materials, and all direct production waste. Transport data on all considered inputs and output material are also considered.

#### LCA Data

As a general rule, specific data derived from specific production processes or average data derived from specific production processes have been used as the first choice as a basis for calculating an EPD.

For life cycle modeling of the considered products, the GaBi 6 Software System for Life Cycle Engineering, developed by THINKSTEP, has been used. All relevant LCA datasets are taken from the GaBi 6 software database. The datasets





Luxury Vinyl Tile – Allura Flex 1.00 & 0.55 Resilient Heterogeneous Vinyl Floor Covering

According to ISO 14025 and EN 15804

from the database GaBi are documented in the online documentation. To ensure comparability of results in the LCA, the basic data of GaBi database were used for energy, transportation and auxiliary materials.

### **Data Quality**

The requirements for data quality and LCA data correspond to the specifications of the PCR.

Foreground data are based on 1 year averaged data (year 2017). The reference ages of LCA datasets vary but are given in the table in the Appendix. The time period over which inputs to and outputs from the system is accounted for is 100 years from the year for which the data set is deemed representative. The technological LCA of the collected data reflects the physical reality of the declared product. The datasets are complete, conform to the system boundaries and the criteria for the exclusion of inputs and outputs and are geographical representative for the supply chain of Forbo flooring.

For life cycle modeling of the considered products the GaBi 6 Software System for Life Cycle Engineering, developed by THINKSTEP, is used. All relevant LCA datasets are taken from the GaBi 6 software database. The last revision of the used data sets took place within the last 10 years.

Table 1: LCA datasets used in the LCA model

Data set	Region	Reference year
Polyvinyl chloride granulate	Germany	2017
Di-Isononyl Phthalate (DOTP)	Germany	2012
Benzoates	Europe	2013
Titanium dioxide	Europe	2012
Inorganic pigment	Germany	2010
Barium-Zinc Stearate	Europe	2012
Calcium carbonate	Germany	2017
Dolomite	Germany	2007
PU lacquer	Europe	2012
Glass fiber tissue	Germany	2018
Proprietary mixtures & lubricants	Global	2012
Water (desalinated; deionised)	Germany	2017
Detergent (ammonia based)	Germany	2007
Tap water	Germany	2017
Adhesive for resilient flooring	Germany	2012
Waste incineration of PVC	Europe	2017
Electricity from Hydro power	The Netherlands	2017
Power grid mix	Europe	2017
Thermal energy from natural gas	The Netherlands	2017
Thermal energy from natural gas	Europe	2017
Trucks	Global	2017
Municipal waste water treatment (Sludge incineration).	Europe	2017
Container ship	Global	2017
Diesel mix at refinery	Europe	2017
Heavy fuel oil at refinery (1.0wt.% S)	Europe	2017
Polyethylene film	Germany	2017
Corrugated board	Europe	2017
Kraft liner (Paper)	Europe	2017





Luxury Vinyl Tile – Allura Flex 1.00 & 0.55 Resilient Heterogeneous Vinyl Floor Covering

According to ISO 14025 and EN 15804

The documentation of the LCA data sets can be taken from the GaBi documentation.

### **System Boundaries**

<u>Production Stage</u> includes provision of all materials, products and energy, packaging processing and its transport, as well as waste processing up to the end-of waste state or disposal of final residues during the product stage.

<u>Transport and Installation Stage</u> includes provision of all materials, products and energy, as well as waste processing up to the end-of-waste state or disposal of final residues during the construction stage. These information modules also include all impacts and aspects related to any losses during this construction stage (i.e. production, transport, and waste processing and disposal of the lost products and materials). For the transportation a worldwide distribution is considered.

<u>Use Stage</u> includes provision and transport of all materials, products and related energy and water use, as well as waste processing up to the end-of-waste state or disposal of final residues during this part of the use stage. These information modules also include all impacts and aspects related to the losses during this part of the use stage (i.e. production, transport, and waste processing and disposal of the lost products and materials).

<u>End of Life Stage</u> includes provision and all transports, provision of all materials, products and related energy and water use. It also includes any declared benefits and loads from net flows leaving the product system that have not been allocated as co-products and that have passed the end-of-waste state in the form of reuse, recovery and/or recycling potentials.

### **Power mix**

The selection of LCA data for the electricity generation is in line with the PCR.

The products are manufactured in Coevorden, the Netherlands. The GaBi 6 Hydro power datasets has therefore been used (reference year 2017). The energy supplier is providing Forbo with a certificate every year.

### CO<sub>2</sub>-Certificates

No CO<sub>2</sub>-certificates are considered in this study.

#### **Allocations**

In the present study some allocations have been made. Detailed explanations can be found in the chapters below.

### Co-product allocation

No co-product allocation occurs in the product system.

### Allocation of multi-Input processes

The Production and End of Life stage include incineration plants. In these processes different products are treated together within a process. The allocation procedures followed in these cases are based on a physical classification of the mass flows or calorific values.

Credits from energy substitution are allocated to the production stage, because the gained energy from energy substitution is lower than the energy input in this stage. The same quality of energy is considered.

## Allocation procedure of reuse, recycling and recovery

The installation waste and end of life waste can be fed into incineration processes. Incineration processes include cogeneration processes which give thermal and power energy as outputs. It is assumed that this recovered energy offsets that produced by the European average grid mix and thermal energy generation from natural gas.





Luxury Vinyl Tile – Allura Flex 1.00 & 0.55 Resilient Heterogeneous Vinyl Floor Covering

According to ISO 14025 and EN 15804

### Description of the allocation processes in the LCA report

The description of allocation rules in of this LCA report meets the requirements of the PCR.

### Description of the unit processes in the LCA report

The modeling of the unit processes reported for the LCA are documented in a transparent way, respecting the confidentiality of the data present in the LCA report.

In the following tables the type and amount of the different input and output flows are listed for 1m<sup>2</sup> produced flooring; installed flooring includes the material loss during installation (2%):

Table 2: Composition of Allura Flex

Process data	Unit	Allura Flex 1.00	Allura Flex 0.55
PVC	kg/m2	2.33	1.72
DOTP & Dibenzoates	kg/m2	1.02	0.78
Calcium carbonate	kg/m2	0.72	0.64
Dolomite	kg/m2	0.73	0.51
Proprietary mixtures & lubricants	kg/m2	0.16	0.12
BaZn-Stabilizer	kg/m2	0.05	0.04
Titanium Dioxide (main pigment) plus others	kg/m2	0.02	0.02
PU lacquer	kg/m2	0.01	0.01
Glass fiber tissue	kg/m2	0.05	0.05
Post-production waste	kg/m2	1.49	1.31

Table 3: Production related inputs/outputs

Process data	Unit	Allura Flex 1.00	Allura Flex 0.55
INPUTS			
Allura Flex	kg	7.59	6.02
Electricity	MJ	11.36	11.59
Thermal energy from natural gas	MJ	30.69	24.17
Water	kg	0.8	0.8
OUTPUTS			
Allura Flex	kg	6.58	5.19
Waste	kg	1.01	0.83
Water	kg	0.8	0.8

Table 4: Packaging requirements (per m<sup>2</sup> manufactured product)

Table 4. Lackaging requirements (per in l	manulacial ed produci	./
Process data	Unit	Allura Flex
Polyethylene film	kg	0.002
Corrugated board	kg	0.19
Wooden pallets	kg	0.14





Luxury Vinyl Tile – Allura Flex 1.00 & 0.55 Resilient Heterogeneous Vinyl Floor Covering

According to ISO 14025 and EN 15804

Table 5: Transport distances

Process data	Unit	Road	Truck size	Ship
Calcium carbonate	km	1060	14 - 20t gross	=
PVC	km	891	weight / 11,4t	=
DOTP	km	412	payload capacity	=
Titanium dioxide	km	210		=
BaZn-stabilizer	km	1010		-
PVC waste recycling	km	1		-
Lacquer	km	210		-
Corrugated board	km	50		-
Wrapping paper	km	180		-
Polyethylene film	km	2		-
Transport to construction site :	km	903	34 - 40 t gross	1520
-Transport distance 40 t truck		624	weight / 27t	
			payload capacity	
			7,5 t - 12t gross	
-Transport distance 7.5t truck (Fine		279	weight / 5t	
distribution)			payload capacity	
			7,5 t - 12t gross	=
Waste transport to incineration	km	200	weight / 5t	
			payload capacity	

Table 6: Inputs/outputs from Installation

Process data	Unit	Allura Flex 1.00	Allura Flex 0.55
INPUTS			
Allura Flex	kg	6.72	5.29
Adhesive (30% water content)  - Water  - Acrylate co-polymer  - Styrene Butadiene co-polymer  - Limestone flour  - Sand	kg	0.10	0.10
OUTPUTS			
Installed Allura Flex	kg	6.58	5.19
Installation Waste	kg	0.14	0.10

Table 7: Inputs from use stage (per m<sup>2</sup>.year of installed product)

Process data	Unit	Allura Flex
Detergent	kg/year	0.04
Electricity	kWh/year	0.55
Water	kg/year	3.224

Table 8: Disposal

. a.s. c .: 2.0pcca.		
Process data	Unit	Allura Flex
Post-consumer Allura Flex to incineration	%	100





Luxury Vinyl Tile – Allura Flex 1.00 & 0.55 Resilient Heterogeneous Vinyl Floor Covering

According to ISO 14025 and EN 15804

## **Life Cycle Inventory Analysis**

In table 9 the environmental impacts for one lifecycle are presented for Allura Flex. In the table 10 and 11 the environmental impacts are presented for all the lifecycle stages.

Table 9: Results of the LCA - Environmental impacts one lifecycle (one year) - Allura Flex

Impact Category : CML 2001 – Jan. 2016	Allura Flex 1.00	Allura Flex 0.55	Unit
Global Warming Potential (GWP 100 years)	3,62E+01	2,67E+01	kg CO2-Equiv.
Ozone Layer Depletion Potential (ODP. steady state)	1,20E-07	9,06E-08	kg R11-Equiv.
Acidification Potential (AP)	5,87E-02	4,56E-02	kg SO2-Equiv.
Eutrophication Potential (EP)	8,31E-03	6,05E-03	kg Phosphate-Equiv.
Photochem. Ozone Creation Potential (POCP)	5,10E-03	3,79E-03	kg Ethene-Equiv.
Abiotic Depletion Potential Elements (ADPE)	6,82E-05	5,25E-05	kg Sb-Equiv.
Abiotic Depletion Potential Fossil (ADPF)	4,38E+02	3,12E+02	[MJ]

Table 10: Results of the LCA – Environmental impact for Allura Flex 1.00 (one year)

	Category : 1 – Jan. 2016	Manufacturing	Insta	lation	Use (1yr)	,	End of Life		Credits
Parameter	Unit	A1-3	A4	A5	B2	C1	C2	C3	D
GWP	[kg CO <sub>2</sub> -Eq.]	2,16E+01	9,08E-01	6,66E-01	3,16E-01	0,00E+00	4,57E-02	1,68E+01	-4,17E+00
ODP	[kg CFC11-Eq.]	1,18E-07	1,40E-14	3,99E-10	2,06E-09	0,00E+00	1,25E-15	1,49E-12	-9,05E-12
AP	[kg SO <sub>2</sub> -Eq.]	3,55E-02	5,84E-03	1,06E-03	7,82E-04	0,00E+00	1,11E-04	2,24E-02	-7,00E-03
EP	[kg PO <sub>4</sub> <sup>3</sup> Eq.]	7,17E-03	8,26E-04	1,66E-04	1,07E-04	0,00E+00	2,82E-05	7,74E-04	-7,57E-04
POCP	[kg Ethen Eq.]	5,47E-03	-3,45E-04	9,87E-05	5,51E-05	0,00E+00	-3,84E-05	4,05E-04	-5,49E-04
ADPE	[kg Sb Eq.]	6,15E-05	3,63E-08	1,08E-07	1,58E-07	0,00E+00	3,75E-09	7,56E-06	-1,18E-06
ADPF	[MJ]	4,45E+02	7,17E+00	9,93E+00	3,53E+00	0,00E+00	6,21E-01	2,87E+01	-5,74E+01

GWP = Global warming potential; ODP = Depletion potential of the stratospheric ozone layer; AP = Acidification potential of land and water; EP = Eutrophication potential; POCP = Formation potential of tropospheric ozone photochemical oxidants; ADPE = Abiotic depletion potential for non-fossil resources; ADPF = Abiotic depletion potential for fossil resources

Table 11: Results of the LCA – Environmental impact for Allura Flex 0.55 (one year)

•	Category :	Manufacturing	Instal	lation	Use (1yr)	End of Life		Credits	
CML 200	1 – Jan. 2016								
Parameter	Unit	A1-3	A4	A5	B2	C1	C2	C3	D
GWP	[kg CO <sub>2</sub> -Eq.]	1,52E+01	7,16E-01	5,25E-01	3,16E-01	0,00E+00	3,61E-02	1,32E+01	-3,29E+00
ODP	[kg CFC11-Eq.]	8,82E-08	1,10E-14	3,15E-10	2,06E-09	0,00E+00	9,83E-16	1,18E-12	-7,13E-12
AP	[kg SO <sub>2</sub> -Eq.]	2,72E-02	4,60E-03	8,38E-04	7,82E-04	0,00E+00	8,75E-05	1,76E-02	-5,52E-03
EP	[kg PO <sub>4</sub> <sup>3</sup> Eq.]	5,13E-03	6,51E-04	1,31E-04	1,07E-04	0,00E+00	2,22E-05	6,10E-04	-5,97E-04
POCP	[kg Ethen Eq.]	4,07E-03	-2,72E-04	7,78E-05	5,51E-05	0,00E+00	-3,03E-05	3,20E-04	-4,32E-04
ADPE	[kg Sb Eq.]	4,72E-05	2,86E-08	8,51E-08	1,58E-07	0,00E+00	2,95E-09	5,96E-06	-9,28E-07
ADPF	[MJ]	3,17E+02	5,65E+00	7,83E+00	3,53E+00	0,00E+00	4,90E-01	2,26E+01	-4,53E+01

GWP = Global warming potential; ODP = Depletion potential of the stratospheric ozone layer; AP = Acidification potential of land and water; EP = Eutrophication potential; POCP = Formation potential of tropospheric ozone photochemical oxidants; ADPE = Abiotic depletion potential for non-fossil resources; ADPF = Abiotic depletion potential for fossil resources

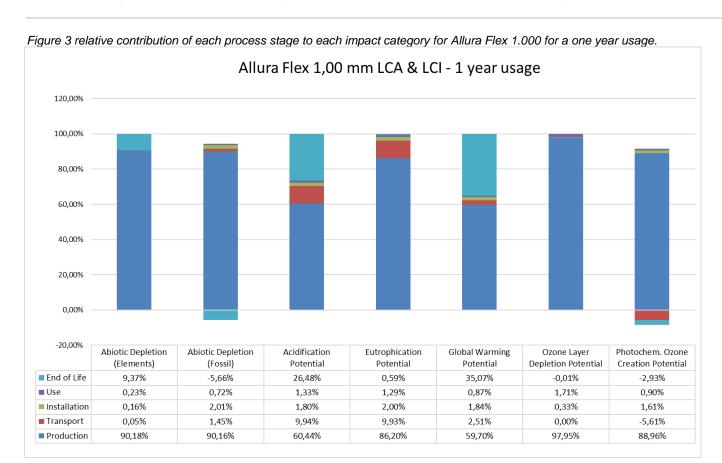
The relative contribution of each process stage to each impact category for Allura Flex is shown in figure 3 and 4.





Luxury Vinyl Tile – Allura Flex 1.00 & 0.55 Resilient Heterogeneous Vinyl Floor Covering

According to ISO 14025 and EN 15804

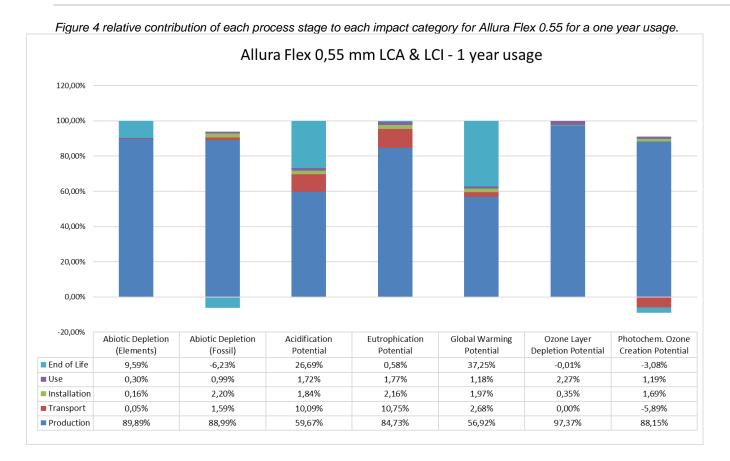






Luxury Vinyl Tile – Allura Flex 1.00 & 0.55 Resilient Heterogeneous Vinyl Floor Covering

According to ISO 14025 and EN 15804



### Interpretation

The interpretation of the results has been carried out considering the assumptions and limitations declared in the EPD, both methodology- and data-related for a <u>one year usage</u>.

In all of the impact categories the production stage has the main contribution to the overall impact. The raw material supply is the key contributor for all of these impact categories with a share of 71 – 98% of the total impact of the production stage. Main contributors for the raw materials are the production of PVC and plasticizers.

Although Forbo declares in the EPD a worldwide distribution by truck (903 km) and container ship (1520 km) the transport stage has a limited effect on most of the impacts. Only AP and EP have a significant share of 10-11% which is mainly due to the ocean ship used for transporting the material overseas.

For AP, EP, GWP, POCP, and ADPF the adhesive as main contributor for the flooring installation has a minor impact of around 2% of the total environmental impact of Allura Flex.

In the Use stage ADPF, AP, EP, GWP, ODP and POCP have a share between 1 to 2% of the total impacts. This is mainly caused by the electricity needed to vacuum the floor and to a lower extent by the detergent used to clean the floor. The cleaning regime used in the calculations is a worst case scenario which will be in practice almost always be





Luxury Vinyl Tile – Allura Flex 1.00 & 0.55 Resilient Heterogeneous Vinyl Floor Covering

According to ISO 14025 and EN 15804

lower.

Energy recovery from incineration and the respective energy substitution at the end of life results in a small credit for ADPF and POCP in the End of Life stage. For EP and ODP the End of Life stage has a very small impact on the total. This is mainly due to the fact that the waste at the End of Life stage is considered as being incinerated.

For GWP, ADPE and AP the End of Life stage has got a big influence of respectively 37, 9 and 27% on the total impacts of these impact categories. Also for these three categories this is caused by the incineration of the waste at the End of Life stage.

### Resource use

In table 12 and 13 the parameters describing resource use are presented for all the life cycle stages for a one year usage.

Table 12: Results of the LCA – Resource use for Allura Flex 1.00 (one year)

		Manufacturing	Instal	Installation			9	Credits	
Parameter	Unit	A1-3	A4	A5	B2	C1	C2	C3	D
PERE	[MJ]	6,92E+01	-	-		-		-	-
PERM	[MJ]	0,00E+00	-	-	ı	-	ı	ı	ı
PERT	[MJ]	6,92E+01	3,04E-01	3,58E-01	1,58E+00	0,00E+00	3,44E-02	5,77E+00	-1,40E+01
PENRE	[MJ]	4,43E+02	-	-	ı	-	ı	ı	ı
PENRM	[MJ]	2,57E+01	-	-	ı	-	ı	ı	ı
PENRT	[MJ]	4,68E+02	7,19E+00	1,02E+01	5,40E+00	0,00E+00	6,23E-01	3,19E+01	-7,30E+01
SM	[kg]	2,17E+00	0,00E+00	0,00E+00	0,00E+00	0,00E+00	0,00E+00	0,00E+00	0,00E+00
RSF	[MJ]	7,52E-07	2,92E-29	4,36E-21	3,48E-24	0,00E+00	3,37E-30	2,26E-20	0,00E+00
NRSF	[MJ]	9,54E-06	4,43E-28	5,13E-20	4,09E-23	0,00E+00	5,11E-29	2,66E-19	-5,52E-29
FW	[m <sup>3</sup> ]	5,14E-02	5,61E-04	2,19E-03	2,38E-03	0,00E+00	6,33E-05	3,48E-02	-1,91E-02

PERE = Use of renewable primary energy excluding renewable primary energy resources used as raw materials; PERM = Use of renewable primary energy resources used as raw materials; PERT = Total use of renewable primary energy resources; PENRE = Use of non-renewable primary energy excluding non-renewable primary energy resources used as raw materials; PENRM = Use of non-renewable primary energy resources used as raw materials; PENRT = Total use of non-renewable primary energy resources; SM = Use of secondary material; RSF = Use of renewable secondary fuels; NRSF = Use of non-renewable secondary fuels; FW = Use of non-renewable secondary fuels; PENRT = Total use of non-renewable secondary fuels; NRSF = Use of non-renewable secondary fuels; FW = Use of non-renewable secondary fuels; PENRT = Total use of non-renewable primary energy resources.

Table 13: Results of the LCA - Resource use for Allura Flex 0.55 (one year)

		Manufacturing	Instal	Installation			9	Credits	
Parameter	Unit	A1-3	A4	A5	B2	C1	C2	C3	D
PERE	[MJ]	5,38E+01	-	-	-	-	-	-	-
PERM	[MJ]	0,00E+00	-	-	-	-	-	-	-
PERT	[MJ]	5,38E+01	2,39E-01	2,82E-01	1,58E+00	0,00E+00	2,71E-02	4,55E+00	-1,11E+01
PENRE	[MJ]	3,10E+02	-	-	ı	-	ı	ı	-
PENRM	[MJ]	2,36E+01	-	-	1	-	1	1	-
PENRT	[MJ]	3,34E+02	5,67E+00	8,00E+00	5,40E+00	0,00E+00	4,91E-01	2,51E+01	-5,75E+01
SM	[kg]	1,90E+00	0,00E+00	0,00E+00	0,00E+00	0,00E+00	0,00E+00	0,00E+00	0,00E+00
RSF	[MJ]	5,56E-07	2,30E-29	3,44E-21	3,48E-24	0,00E+00	2,65E-30	1,78E-20	0,00E+00
NRSF	[MJ]	7,06E-06	3,49E-28	4,04E-20	4,09E-23	0,00E+00	4,03E-29	2,10E-19	-4,36E-29
FW	[m <sup>3</sup> ]	3,83E-02	4,42E-04	1,72E-03	2,38E-03	0,00E+00	4,99E-05	2,74E-02	-1,51E-02

PERE = Use of renewable primary energy excluding renewable primary energy resources used as raw materials; PERM = Use of renewable primary energy resources; PENRE = Use of non-renewable primary energy excluding non-renewable primary energy resources used as raw materials; PENRM = Use of non-renewable primary energy resources used as raw materials; PENRM = Use of non-renewable primary energy resources used as raw materials; PENRT = Total use of non-renewable primary energy resources; SM = Use of secondary material; RSF = Use of renewable secondary fuels; NRSF = Use of non-renewable secondary fuels; FW = Use of non-renewa





Luxury Vinyl Tile – Allura Flex 1.00 & 0.55 Resilient Heterogeneous Vinyl Floor Covering

According to ISO 14025 and EN 15804

# Waste categories and output flows

In table 14 and 15 other environmental information describing different waste categories and output flows are presented for all the life cycle stages.

Table 14: Results of the LCA - Output flows and Waste categories for Allura Flex 1.00 (one year)

		Manufacturing	Transport	Installation	Use (1yr)		End of Li	fe/credits	
Parameter	Unit	A1-3	A4	A5	B2	C1	C2	C3	D
HWD	[kg]	3,83E-03	3,13E-07	3,56E-09	2,17E-09	0,00E+00	3,60E-08	2,02E-07	-2,97E-08
NHWD	[kg]	8,23E-01	4,64E-04	4,69E-03	1,30E-02	0,00E+00	5,22E-05	1,04E+01	-3,12E-02
RWD	[kg]	7,93E-03	9,54E-06	9,02E-05	7,17E-04	0,00E+00	8,53E-07	1,25E-03	-6,17E-03
CRU	[kg]	0,00E+00	0,00E+00	0,00E+00	0,00E+00	0,00E+00	0,00E+00	0,00E+00	0,00E+00
MFR	[kg]	0,00E+00	0,00E+00	0,00E+00	0,00E+00	0,00E+00	0,00E+00	0,00E+00	0,00E+00
MER	[kg]	0,00E+00	0,00E+00	0,00E+00	0,00E+00	0,00E+00	0,00E+00	0,00E+00	0,00E+00
EE Power	[MJ]	0,00E+00	0,00E+00	4,47E-01	0,00E+00	0,00E+00	0,00E+00	1,72E+01	0,00E+00
EE Thermal energy	[MJ]	0,00E+00	0,00E+00	8,05E-01	0,00E+00	0,00E+00	0,00E+00	3,14E+01	0,00E+00

HWD = Hazardous waste disposed; NHWD = Non-hazardous waste disposed; RWD = Radioactive waste disposed; CRU = Components for re-use; MFR = Materials for recycling; MER = Materials for energy recovery; EE = Exported energy per energy carrier

Table 15: Results of the LCA - Output flows and Waste categories for Allura Flex 0.55 (one year)

•		Manufacturing	Transport	Installation	Use (1yr)		End of Li	fe/credits	
Parameter	Unit	A1-3	A4	A5	B2	C1	C2	C3	D
HWD	[kg]	2,76E-03	2,47E-07	2,81E-09	2,17E-09	0,00E+00	2,84E-08	1,59E-07	-2,34E-08
NHWD	[kg]	5,52E-01	3,66E-04	3,70E-03	1,30E-02	0,00E+00	4,12E-05	8,21E+00	-2,46E-02
RWD	[kg]	5,85E-03	7,52E-06	7,11E-05	7,17E-04	0,00E+00	6,72E-07	9,88E-04	-4,86E-03
CRU	[kg]	0,00E+00	0,00E+00	0,00E+00	0,00E+00	0,00E+00	0,00E+00	0,00E+00	0,00E+00
MFR	[kg]	0,00E+00	0,00E+00	0,00E+00	0,00E+00	0,00E+00	0,00E+00	0,00E+00	0,00E+00
MER	[kg]	0,00E+00	0,00E+00	0,00E+00	0,00E+00	0,00E+00	0,00E+00	0,00E+00	0,00E+00
EE Power	[MJ]	0,00E+00	0,00E+00	3,53E-01	0,00E+00	0,00E+00	0,00E+00	1,36E+01	0,00E+00
EE Thermal energy	[MJ]	0,00E+00	0,00E+00	6,34E-01	0,00E+00	0,00E+00	0,00E+00	2,47E+01	0,00E+00

HWD = Hazardous waste disposed; NHWD = Non-hazardous waste disposed; RWD = Radioactive waste disposed; CRU = Components for re-use; MFR = Materials for recycling; MER = Materials for energy recovery; EE = Exported energy per energy carrier

#### **Additional Environmental Information**

To be fully transparant Forbo Flooring does not only want to declare the environmental impacts required in the PCR, but also the impacts on human health and eco-toxicity. Furthermore the outcome of the calculations according to the european Standard EN15804 are published in this section.

#### **Toxicity**

For this calculations the USEtoxTM model is used as being the globally recommended preferred model for characterization modeling of human and eco-toxic impacts in LCIA by the United Nations Environment Programme SETAC Life Cycle Initiative.





Luxury Vinyl Tile – Allura Flex 1.00 & 0.55 Resilient Heterogeneous Vinyl Floor Covering

According to ISO 14025 and EN 15804

According to the "ILCD Handbook: Recommendations for Life Cycle Impact Assessment in the European context" the recommended characterization models and associated characterization factors are classified according to their quality into three levels:

- Level I (recommended and satisfactory),
- o level II (recommended but in need of some improvements)
- o level III (recommended, but to be applied with caution).

A mixed classification sometimes is related to the application of the classified method to different types of substances. USEtoxTM is classified as Level II / III, unlike for example the CML impact categories which are classified as Level I.

Table 16: Results of the LCA - Environmental impacts one lifecycle (one year) - Allura Flex

Impact Category : USEtox	Allura Flex 1.00	Allura Flex 0.55	Unit
Eco toxicity	2,30E-02	1,71E-02	PAF m3.day
Human toxicity, cancer	8,05E-09	5,65E-09	Cases
Human toxicity, non-canc.	3,18E-09	2,28E-09	Cases

In the following tables the impacts are subdivided into the lifecycle stages.

Table 17: Results of the LCA – Environmental impact for Allura Flex 1.000 (one year)

	· · · · · · · · · · · · · · · · · · ·				, J /	
Impact Category : USEtox	Unit	Production	Transport	Installation	Use (1yr)	End of Life
Eco toxicity	PAF m3.day	2,00E-02	1,68E-03	1,02E-03	4,43E-04	-1,35E-04
Human toxicity, cancer	cases	8,23E-09	1,61E-12	1,81E-11	1,23E-11	-2,03E-10
Human toxicity, non-canc.	cases	3,12E-09	7,14E-13	6,53E-11	7,13E-13	-4,89E-12

Table 18: Results of the LCA – Environmental impact for Allura Flex 0.55 (one year)

1000010111	, , , , , , , , , , , , , , , , , , ,		mparet for 7 mans	x 1 1011 0 100 (0110	<i>j</i> • • · · <i>j</i>	
Impact Category : USEtox	Unit	Production	Transport	Installation	Use (1yr)	End of Life
Eco toxicity	PAF m3.day	1,47E-02	1,32E-03	8,03E-04	4,43E-04	-1,06E-04
Human toxicity, cancer	cases	5,78E-09	1,27E-12	1,42E-11	1,23E-11	-1,60E-10
Human toxicity, non-canc.	cases	2,24E-09	5,63E-13	5,15E-11	7,13E-13	-3,86E-12

### Interpretation

The interpretation of the results has been carried out considering the assumptions and limitations declared in the EPD, both methodology- and data-related for a <u>one year usage</u>.

In all the Toxicity categories the production stage is the main contributor to the total overall impact. The raw material supply has a share of 84-99% of the production stage, mainly caused by the manufacturing of PVC.

The transport stage is negligible for Human toxicity (cancer) and Human toxicity (non-canc.). For Ecotoxicity it has a relatively minor impact of 7-8%, mainly caused by the use of diesel for the trucks.

The adhesive used for the installation of Allura Flex is the dominant contributor for all toxicity categories, where especially Ecotoxicity is having a more significant share of almost 5% compared to the negligible 0.02% for Human toxicity (cancer) and Human toxicity (non-canc.).





Luxury Vinyl Tile – Allura Flex 1.00 & 0.55 Resilient Heterogeneous Vinyl Floor Covering

According to ISO 14025 and EN 15804

The Use stage has a very small impact for all three impact categories. This is mainly due to the use of electricity and detergent for the cleaning of the floor. The cleaning regime used in the calculations is a worst case scenario which will be in practice almost always be lower.

Energy recovery from incineration and the respective energy substitution at the end of life results in a very small credit for all three toxicity categories.

# Interpretation main modules and flows

The interpretation of the main modules and flows contributing to the total impact in each category is presented in following figures and tables.

Figure 5: relative contribution of each process stage to each impact category for Allura Flex 1.00 for a one year usage. Allura Flex 1,00 mm LCA & LCI - 1 year usage 120,00% 100,00% 80,00% 60,00% 40,00% 20.00% 0,00% -20,00% Abiotic Abiotic Global Photochem. Ozone Laver Acidification Eutrophication Human toxicity, Human toxicity, Depletion Depletion Depletion Ecotoxicity Warming Ozone Creation Potential Potential cancer non-canc. (Elements) (Fossil) Potential Potential Potential ■ End of Life -2,93% 9,37% -5,66% 26,48% 0,59% 35,07% -0,01% -0,48% -2,40% -0,15% ■ Use 0,23% 0,72% 1,33% 1,29% 0,87% 1,71% 0,90% 1,91% 0,15% 0,02% Installation 0,16% 2,01% 1,80% 2,00% 1,84% 0,33% 1,61% 4,38% 0,21% 2,05% ■ Transport 0.05% 1.45% 9.94% 9.93% 2.51% 0.00% -5.61% 7.21% 0.02% 0.02% ■ Production 60,44% 59,70% 97,95% 88,96% 97,23% 97,76% 90.18% 90.16% 86.20% 86.02%





Luxury Vinyl Tile – Allura Flex 1.00 & 0.55 Resilient Heterogeneous Vinyl Floor Covering

Impact Category	Stage	Module	9	Main contributor	Main contributing flows	
		Raw Material Extraction	15.5 kg CO <sub>2</sub> - equiv.	DOTP (3.72 kg CO <sub>2</sub> -eq.) PVC (8.30 kg CO <sub>2</sub> -eq.) Dolomite (1.20 kg CO <sub>2</sub> -eq.)		
	Production			Means of transport (truck, container ship) and their fuels	Production : Inorganic emissions to air, Carbon dioxide	
				99% Thermal energy		
GWP	Transport	Transport Gate to User		Means of transport (truck, container ship) and their fuels	Transport & Installation : Inorganic	
	Installation	Installation		62% Adhesive 38% Disposal of PVC installation waste	emissions to air, Carbon dioxide	
	Use	Use		72% Electricity 18% Detergent	Use : Inorganic emissions to air, Carbon dioxide	
	EOL	EOL		Incineration and land filling of post-consumer Allura Flex Energy substitution from incineration	EOL : Inorganic emissions to air, Carbon dioxide	
		Raw Material 98% Extraction 98% Transport of Raw materials < 0.01%		85% DOTP	Production: Halogenated organic emissions to air, R11 (trichlorofluoromethane),	
	Production			Means of transport (truck, container ship) and their fuels	R114 (Dichlorotetrafluorethane), R12 (Dichlorodifluoromethane)	
		Manufacturing	2%	100% Paper and cardboard packaging	(Dictiorodinationnethalie)	
	Transport	Transport Gate to User		Means of transport (truck, container ship) and their fuels	Transport & Installation : Halogenated organic emissions to air, R114	
ODP	Installation	Installation		100% Adhesive	(Dichlorotetrafluorethane)	
	Use	Use		100% Detergent	Use: Halogenated organic emissions to air, R11 (trichlorofluoromethane), R114 (Dichlorotetrafluorethane), R12 (Dichlorodifluoromethane)	
	EOL	EOL		Incineration and land filling of post-consumer Allura Flex Energy substitution from incineration	EOL: Halogenated organic emissions to air, R22 (chlorodifluoromethane)	
	Production	Raw Material Extraction	92%	42% PVC 21% DOTP 6% TiO2	Production: Inorganic emissions to air, NO <sub>x</sub> and Sulphur dioxide Production: Inorganic emissions to fresh	
		Transport of Raw materials	<0.5%	Means of transport (truck, container ship) and their fuels	water, Hydrogen chloride	
AP	Transport	Manufacturing Transport Gate to User	8%	80% Thermal energy  Means of transport (truck, container ship) and their fuels	Transport & Installation : Inorganic emissions to air, NO <sub>x</sub> and Sulphur dioxide	
7.0	Installation	Installation		86% Adhesive	emissions to air, No <sub>x</sub> and Sulphur dioxide	
	Use	Use		83% Electricity 12% Detergent	Use : Inorganic emissions to air, NO <sub>x</sub> and Sulphur dioxide	
	EOL	EOL		Incineration and land filling of post-consumer Allura Flex Energy substitution from incineration	EOL : Inorganic emissions to air, Hydrogen chloride, NO <sub>x</sub> and Sulphur dioxide	
FP	Production	Raw Material Extraction	89%	43% Fat acid ester 30% PVC 10% DOTP	Production : Inorganic emissions to air, Ammonia, NO <sub>x</sub>	
EP		Transport of Raw materials < 0.5%  Manufacturing 11%		Means of transport (truck, container ship) and their fuels 55% Thermal energy	Production : Inorganic emissions to fresh water, Nitrate, Nitrogen	





Luxury Vinyl Tile – Allura Flex 1.00 & 0.55 Resilient Heterogeneous Vinyl Floor Covering

Impact Category	Stage	Module		Main contributor	Main contributing flows	
				24% Waste water treatment		
	Transport	Transport Gate to User		Means of transport (truck, container ship) and their fuels	Transport & Installation : Inorganic emissions to air, NO <sub>x</sub>	
	Installation	Installation		80% Adhesive 20% Disposal of PVC installation waste	Transport & Installation : Inorganic emissions to fresh water, Ammonium / ammonia, Nitrogen (Organic bound)	
	Use	Use		57% Electricity 16% Detergent 27% Waste water treatment	Use: Inorganic emissions to air, NO <sub>x</sub> Use: Inorganic emissions to fresh water, Ammonium / ammonia, Nitrate	
	EOL	EOL		Incineration and land filling of post-consumer Allura Flex Energy substitution from incineration	$\mbox{EOL}$ : Inorganic emissions to air, $\mbox{NO}_x$ and $\mbox{Ammonia}$	
	Production	Raw Material Extraction	90%	54% PVC 18% DOTP 24% Benzoates	Production : Inorganic emissions to air, Carbon monoxide, NO <sub>x</sub> , Sulphur dioxide Production : Halogenated organic emissions	
		Transport of Raw materials	1%	Means of transport (truck, container ship) and their fuels	to air, Butane (n-butane), NMVOC (Unspecified), Propane, Methane	
		Manufacturing	9%	94% Thermal energy  Means of transport (truck,	, , , , ,	
	Transport	Transport Gate to User		container ship) and their fuels	Transport & Installation : Inorganic emissions to air, Carbon monoxide, NO <sub>x</sub> ,	
POCP	Installation	Installation		92% Adhesive	Sulphur dioxide Transport & Installation : Halogenated organic emissions to air, NMVOC (Unspecified),	
	Use	Use		74% electricity 22% Detergent	Use : Inorganic emissions to air, Sulphur dioxide, Nitrogen dioxide	
	EOL	EOL		Incineration and land filling of post-consumer Allura Flex Energy substitution from incineration	EOL: Inorganic emissions to air, Carbon monoxide, NO <sub>x</sub> , Sulphur dioxide EOL: Organic emissions to air (Group VOC), NMVOC (Unspecified)	
	Production	Raw Material 96%		51% PVC 21% BaZn stabilizer 17% Glass fiber	Production : Nonrenewable resources, Colemanite ore, Sodium chloride (Rock salt)	
		Transport of Raw materials	<0,01%	Means of transport (truck, container ship) and their fuels	Production : Nonrenewable elements, Lead, Copper	
455	Transport	Manufacturing 4%  Transport Gate to User		86% Electricity  Means of transport (truck, container ship) and their fuels	Transport & Installation : Nonrenewable resources, Sodium chloride (rock salt)	
ADPe	Installation	Installation		97% Adhesive	Transport & Installation : Nonrenewable elements, Lead, Silver, Copper	
	Use	Use		76% Electricity 19% Detergent	Use: Nonrenewable resources, Sodium chloride (Rock salt) Use: Nonrenewable elements, Copper	
	EOL	EOL		Incineration and land filling of post-consumer Allura Flex Energy substitution from incineration	EOL : Nonrenewable resources, Magnesium chloride leach (40%)	
	Production	Raw Material Extraction	76%	54% PVC 28% DOTP	Production : Crude oil resource, Crude oil (in MJ)	
		Transport of Raw materials <0.2% Manufacturing 24%		Means of transport (truck, container ship) and their fuels  99% Thermal energy	Production : Natural gas (resource), Natural gas (in MJ)	
ADPf	Transport	Transport Gate to User		Means of transport (truck, container ship) and their fuels	Transport & Installation : Crude oil (resource)	
	Installation	Installation		99% Adhesive	Transport & Installation : Natural gas (resource),	
	Use	Use		69% electricity	Use : Hard coal (resource), Natural gas	





Luxury Vinyl Tile – Allura Flex 1.00 & 0.55 Resilient Heterogeneous Vinyl Floor Covering

Impact Category	Stage	Module	<del>;</del>	Main contributor	Main contributing flows		
				30% Detergent	(resource), Hard coal (resource)		
	EOL	EOL		Incineration and land filling of post-consumer Allura Flex Energy substitution from incineration	EOL : Hard coal (resource), Natural gas (resource), Lignite (resource), Crude oil (resource)		
	Production	Raw Material 86%		75% PVC 13% DOTP	Production : Hydrocarbons to fresh water,		
		Transport of Raw materials	1%	Means of transport (truck, container ship) and their fuels	Phenol (hydroxy benzene), Anthracene, Benzene, Toluene (Methyl benzene)		
		Manufacturing 13%		63% Thermal energy 34% Paper and cardboard packaging	Production : Pesticides to fresh water, Alachlor		
	Transport	Transport Gate to User		Means of transport (truck, container ship) and their fuels	Transport & installation : Hydrocarbons to fresh water, Phenol (hydroxy benzene),		
Eco toxicity	Installation	Installation		99% Adhesive	Anthracene, Benzene, Toluene (Methyl benzene), Methanol Transport & installation : Pesticides to fresh water, Alachlor		
	Use	Use		10% Detergent 88% Electricity	Use: Hydrocarbons to fresh water, Phenol (hydroxy benzene), Anthracene, Benzene, Toluene (Methyl benzene) Use: Pesticides to fresh water, Alachlor		
	EOL	EOL		Incineration and land filling of post-consumer Allura Flex Energy substitution from incineration	EOL: Hydrocarbons to fresh water, Phenol (hydroxy benzene), Anthracene, Benzene, Toluene (Methyl benzene) EOL: Pesticides to fresh water, Alachlor		
	Production	Raw Material 84%		96% PVC	Production : Organic emissions to air (Group		
		Transport of Raw materials < 0.1%  Manufacturing 16%		Means of transport (truck, container ship) and their fuels 100% Thermal energy	VOC), Vinyl chloride (VCM; chloroethene), Formaldehyde (Methanal)		
Human	Transport	Transport Gate to User		Means of transport (truck, container ship) and their fuels	Transport & Installation : Organic emissions		
toxicity, cancer	Installation	Installation		99% adhesive	to air (Group VOC), Formaldehyde (Methanal)		
	Use	Use		84% Electricity 15% Detergent	Use: Organic emissions to air (Group VOC), Formaldehyde (Methanal)		
	EOL	EOL		Incineration and land filling of post-consumer Allura Flex Energy substitution from incineration	EOL : Organic emissions to air (Group VOC), Formaldehyde (Methanal)		
	Production	Raw Material Extraction	99%	98% PVC	Production: Organic emissions to air (Group VOC), Vinyl chloride (VCM; chloroethene),		
		Transport of Raw materials	< 0.01%	Means of transport (truck, container ship) and their fuels	Formaldehyde (Methanal) Production : Halogenated organic emissions		
		Manufacturing	1%	96% Thermal energy	to fresh water, Vinyl chloride (VCM; chloroethene)		
Human toxicity, non	Transport	Transport Gate to User		Means of transport (truck, container ship) and their fuels	Transport & Installation : Organic emissions to air (Group VOC), Formaldehyde		
canc.	Installation	Installation		100% adhesive	(Methanal), Methyl Methacrylate (MMA)		
	Use	Use		76% electricity 24% detergent	Use: Organic emissions to air (Group VOC), Formaldehyde (Methanal), Xylene (dimethyl benzene)		
	EOL	EOL		Incineration and land filling of post-consumer Allura Flex Energy substitution from incineration	EOL : Organic emissions to air (Group VOC), Formaldehyde (Methanal)		





Luxury Vinyl Tile – Allura Flex 1.00 & 0.55 Resilient Heterogeneous Vinyl Floor Covering

According to ISO 14025 and EN 15804

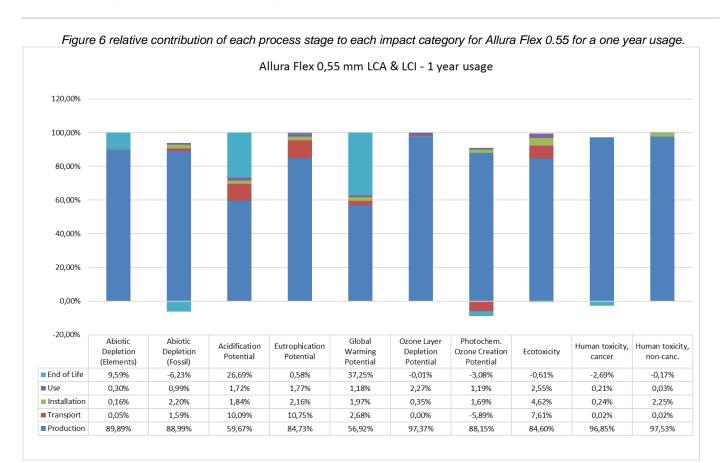


Table 20 Main modules and flows contributing to the total impact in each impact category for Allura Flex 0.55 for a one year usage

Impact Category	Stage	Module		Main contributor	Main contributing flows	
		Raw Material Extraction	11.4 kg CO <sub>2</sub> - equiv.	DOTP (2.8 kg CO <sub>2</sub> -eq.) PVC (6.0 kg CO <sub>2</sub> -eq.) Dolomite (0.7 kg CO <sub>2</sub> -eq.)		
	Production	Transport of Raw materials	0.04 kg CO <sub>2</sub> - equiv.	Means of transport (truck, container ship) and their fuels	Production : Inorganic emissions to air, Carbon dioxide	
		Manufacturing	3.85 kg CO <sub>2</sub> - equiv.	99% Thermal energy		
GWP	Transport	Transport Gate to User		Means of transport (truck, container ship) and their fuels	Transport & Installation : Inorganic emissions to air, Carbon dioxide	
	Installation	Installation		62% Adhesive 38% Disposal of PVC installation waste		
	Use	Use		72% Electricity 18% Detergent	Use : Inorganic emissions to air, Carbon dioxide	
	EOL	EOL		Incineration and land filling of post-consumer Allura Flex Energy substitution from incineration	EOL : Inorganic emissions to air, Carbon dioxide	
ODP	Production	Raw Material Extraction	98%	86% DOTP	Production : Halogenated organic emissions to air, R11 (trichlorofluoromethane),	





Luxury Vinyl Tile – Allura Flex 1.00 & 0.55 Resilient Heterogeneous Vinyl Floor Covering

### According to ISO 14025 and EN 15804

Impact Category	Stage	Module	•	Main contributor	Main contributing flows	
		Transport of Raw materials  Manufacturing	< 0.01% 2%	Means of transport (truck, container ship) and their fuels 100% Paper and cardboard packaging	R114 (Dichlorotetrafluorethane), R12 (Dichlorodifluoromethane)	
	Transport Installation	Transport Gate to User Installation	•	Means of transport (truck, container ship) and their fuels 100% Adhesive	Transport & Installation : Halogenated organic emissions to air, R114 (Dichlorotetrafluorethane)	
	Use	Use		100% Detergent	Use: Halogenated organic emissions to air, R11 (trichlorofluoromethane), R114 (Dichlorotetrafluorethane), R12 (Dichlorodifluoromethane)	
	EOL	EOL		Incineration and land filling of post-consumer Allura Flex Energy substitution from incineration	EOL: Halogenated organic emissions to air, R22 (chlorodifluoromethane)	
	Production	Raw Material Extraction	94%	39% PVC 20% DOTP 11% TiO2	Production : Inorganic emissions to air, NO <sub>x</sub> and Sulphur dioxide Production : Inorganic emissions to fresh	
		Transport of Raw materials Manufacturing	<0.5%	Means of transport (truck, container ship) and their fuels 77% Thermal energy	water, Hydrogen chloride	
AP	Transport	Transport Gate to User		Means of transport (truck, container ship) and their fuels	Transport & Installation : Inorganic emissions to air, NO <sub>x</sub> and Sulphur dioxide	
	Use Installation	Installation Use		86% Adhesive 83% Electricity 12% Detergent	Use : Inorganic emissions to air, NO <sub>x</sub> and Sulphur dioxide	
	EOL	EOL		Incineration and land filling of post-consumer Allura Flex Energy substitution from incineration	EOL : Inorganic emissions to air, Hydrogen chloride, NO <sub>x</sub> and Sulphur dioxide	
	Deadwatian	Raw Material Extraction	89%	41% Fat acid ester 30% PVC 11% DOTP	Production : Inorganic emissions to air,	
	Production	Transport of Raw materials	< 0.5%	Means of transport (truck, container ship) and their fuels 47% Thermal energy	Ammonia, NO <sub>x</sub> Production: Inorganic emissions to fresh water, Nitrate, Nitrogen	
	Transport	Manufacturing Transport Gate	11%	33% Waste water treatment  Means of transport (truck,	Transport & Installation : Inorganic	
EP	Installation	to User Installation		container ship) and their fuels 80% Adhesive 20% Disposal of PVC installation waste	emissions to air, NO <sub>x</sub> Transport & Installation: Inorganic emissions to fresh water, Ammonium / ammonia	
	Use	Use		57% Electricity 16% Detergent 27% Waste water treatment	Use: Inorganic emissions to air, NO <sub>x</sub> Use: Inorganic emissions to fresh water, Ammonium / ammonia, Nitrate	
	EOL	EOL		Incineration and land filling of post-consumer Allura Flex Energy substitution from incineration	$\mbox{EOL}$ : Inorganic emissions to air, $\mbox{NO}_x$ and Ammonia	
	Production	Raw Material Extraction	92%	52% PVC 18% DOTP 23% Benzoates	Production : Inorganic emissions to air, Carbon monoxide, NO <sub>x</sub> , Sulphur dioxide Production : Halogenated organic emissions	
POCP		Transport of Raw materials  Manufacturing	1% 7%	Means of transport (truck, container ship) and their fuels 93% Thermal energy	to air, Butane (n-butane), NMVOC (Unspecified), Propane, Methane	
	Transport	Transport Gate to User		Means of transport (truck, container ship) and their fuels	Transport & Installation : Inorganic emissions to air, Carbon monoxide, NO <sub>x</sub> ,	
	Installation	Installation		92% Adhesive	Sulphur dioxide  Transport & Installation : Halogenated	



**Environment** 



Luxury Vinyl Tile – Allura Flex 1.00 & 0.55 Resilient Heterogeneous Vinyl Floor Covering

Impact Category	Stage	Modul	е	Main contributor	Main contributing flows	
outogory					organic emissions to air, NMVOC (Unspecified),	
	Use	Use		74% electricity 22% Detergent	Use : Inorganic emissions to air, Sulphur dioxide, Nitrogen dioxide	
	EOL	EOL		Incineration and land filling of post-consumer Allura Flex Energy substitution from incineration	EOL: Inorganic emissions to air, Carbon monoxide, NO <sub>x</sub> , Sulphur dioxide EOL: Organic emissions to air (Group VOC), NMVOC (Unspecified)	
	Production	Raw Material Extraction	96%	49% PVC 19% BaZn stabilizer 22% Glass fiber	Production : Nonrenewable resources, Colemanite ore, Sodium chloride (Rock salt)	
		Transport of Raw materials  Manufacturing 4%		Means of transport (truck, container ship) and their fuels 88% Electricity	Production : Nonrenewable elements, Lead, Copper	
ADPe	Transport	Transport Gate to User		Means of transport (truck, container ship) and their fuels	Transport & Installation : Nonrenewable resources, Sodium chloride (rock salt)	
ADIC	Installation	Installation		97% Adhesive	Transport & Installation : Nonrenewable elements, Lead, Silver, Copper	
	Use	Use		76% Electricity 19% Detergent	Use: Nonrenewable resources, Sodium chloride (Rock salt) Use: Nonrenewable elements, Copper	
	EOL	EOL		Incineration and land filling of post-consumer Allura Flex Energy substitution from incineration	EOL : Nonrenewable resources, Magnesiur chloride leach (40%)	
	Production	Raw Material Extraction	79%	53% PVC 29% DOTP	Production : Crude oil resource, Crude oil (in MJ)	
		Transport of Raw materials  Manufacturing 21%		Means of transport (truck, container ship) and their fuels 98% Thermal energy	Production : Natural gas (resource), Natural gas (in MJ)	
	Transport	Transport Gate to User		Means of transport (truck, container ship) and their fuels	Transport & Installation : Crude oil (resource)	
ADPf	Installation	Installation		99% Adhesive	Transport & Installation : Natural gas (resource),	
	Use	Use		69% electricity 30% Detergent	Use : Hard coal (resource), Natural gas (resource), Hard coal (resource)	
	EOL	EOL		Incineration and land filling of post-consumer Allura Flex Energy substitution from incineration	EOL : Hard coal (resource), Natural gas (resource), Lignite (resource), Crude oil (resource)	
	Production	Raw Material Extraction	87%	75% PVC 14% DOTP	Production : Hydrocarbons to fresh water,	
		Transport of Raw materials	1%	Means of transport (truck, container ship) and their fuels	Phenol (hydroxy benzene), Anthracene, Benzene, Toluene (Methyl benzene)	
		Manufacturing	12%	56% Thermal energy 40% Paper and cardboard packaging	Production : Pesticides to fresh water, Alachlor	
Eco toxicity	Transport	Transport Gate to User		Means of transport (truck, container ship) and their fuels	Transport & installation: Hydrocarbons to fresh water, Phenol (hydroxy benzene),	
	Installation	Installation		99% Adhesive	Anthracene, Benzene, Toluene (Methyl benzene), Methanol Transport & installation : Pesticides to fresh water, Alachlor	
	Use	Use		10% Detergent 88% Electricity	Use: Hydrocarbons to fresh water, Phenol (hydroxy benzene), Anthracene, Benzene, Toluene (Methyl benzene) Use: Pesticides to fresh water, Alachlor	
	EOL	EOL		Incineration and land filling of	EOL : Hydrocarbons to fresh water, Phenol	





Luxury Vinyl Tile – Allura Flex 1.00 & 0.55 Resilient Heterogeneous Vinyl Floor Covering

According to ISO 14025 and EN 15804

Impact Category	Stage	Module	•	Main contributor	Main contributing flows
				post-consumer Allura Flex Energy substitution from incineration	(hydroxy benzene), Anthracene, Benzene, Toluene (Methyl benzene) EOL: Pesticides to fresh water, Alachlor
	Production	Raw Material 85% Extraction		96% PVC	Production : Organic emissions to air (Group
		Transport of Raw materials	< 0.1%	Means of transport (truck, container ship) and their fuels	VOC), Vinyl chloride (VCM; chloroethene), Formaldehyde (Methanal)
		Manufacturing	15%	100% Thermal energy	
Human	Transport	Transport Gate to User		Means of transport (truck, container ship) and their fuels	Transport & Installation : Organic emissions to air (Group VOC), Formaldehyde
toxicity, cancer	Installation	Installation		99% adhesive	(Methanal)
	Use	Use		84% Electricity 15% Detergent	Use: Organic emissions to air (Group VOC), Formaldehyde (Methanal)
	EOL	EOL		Incineration and land filling of post-consumer Allura Flex Energy substitution from incineration	EOL : Organic emissions to air (Group VOC), Formaldehyde (Methanal)
	Production	Raw Material 99% Extraction		98% PVC	Production : Organic emissions to air (Group VOC), Vinyl chloride (VCM; chloroethene),
		Transport of Raw materials	< 0.01%	Means of transport (truck, container ship) and their fuels	Formaldehyde (Methanal) Production : Halogenated organic emissions
		Manufacturing	1%	96% Thermal energy	to fresh water, Vinyl chloride (VCM; chloroethene)
Human toxicity, non	Transport	Transport Gate to User		Means of transport (truck, container ship) and their fuels	Transport & Installation : Organic emissions to air (Group VOC), Formaldehyde
canc.	Installation	Installation		100% adhesive	(Methanal), Methyl Methacrylate (MMA)
	Use	Use		76% electricity 24% detergent	Use: Organic emissions to air (Group VOC), Formaldehyde (Methanal), Xylene (dimethyl benzene)
	EOL	EOL		Incineration and land filling of post-consumer Allura Flex Energy substitution from incineration	EOL : Organic emissions to air (Group VOC), Formaldehyde (Methanal)

# **Description of Selected Impact Categories**

### **Abiotic Depletion Potential**

The abiotic depletion potential covers all natural resources such as metal containing ores, crude oil and mineral raw materials. Abiotic resources include all raw materials from non-living resources that are non-renewable. This impact category describes the reduction of the global amount of non-renewable raw materials. Non-renewable means a time frame of at least 500 years. This impact category covers an evaluation of the availability of natural elements in general, as well as the availability of fossil energy carriers.

ADP (elements) describes the quantity of non-energetic resources directly withdrawn from the geosphere. It reflects the scarcity of the materials in the geosphere and is expressed in Antimony equivalents. The characterization factors are published by the CML, Oers 2010.

Are fossil energy carriers included in the impact category, it is ADP (fossil). Fossil fuels are used similarly to the primary energy consumption; the unit is therefore also MJ. In contrast to the primary fossil energy ADP fossil does not contain uranium, because this does not count as a fossil fuel.





Luxury Vinyl Tile – Allura Flex 1.00 & 0.55 Resilient Heterogeneous Vinyl Floor Covering

According to ISO 14025 and EN 15804

#### Primary energy consumption

Primary energy demand is often difficult to determine due to the various types of energy source. Primary energy demand is the quantity of energy directly withdrawn from the hydrosphere, atmosphere or geosphere or energy source without any anthropogenic change. For fossil fuels and uranium, this would be the amount of resource withdrawn expressed in its energy equivalent (i.e. the energy content of the raw material). For renewable resources, the energy-characterized amount of biomass consumed would be described. For hydropower, it would be based on the amount of energy that is gained from the change in the potential energy of water (i.e. from the height difference). As aggregated values, the following primary energies are designated:

The total "Primary energy consumption non-renewable", given in MJ, essentially characterizes the gain from the energy sources natural gas, crude oil, lignite, coal and uranium. Natural gas and crude oil will both be used for energy production and as material constituents e.g. in plastics. Coal will primarily be used for energy production. Uranium will only be used for electricity production in nuclear power stations.

The total "Primary energy consumption renewable", given in MJ, is generally accounted separately and comprises hydropower, wind power, solar energy and biomass. It is important that the end energy (e.g. 1 kWh of electricity) and the primary energy used are not miscalculated with each other; otherwise the efficiency for production or supply of the end energy will not be accounted for. The energy content of the manufactured products will be considered as feedstock energy content. It will be characterized by the net calorific value of the product. It represents the still usable energy content.

### Waste categories

There are various different qualities of waste. For example, waste can be classed according to German and European waste directives. The modeling principles have changed with the last GaBi4 database update in October 2006. Now all LCA data sets (electricity generation, raw material etc.) already contain the treatment of the waste with very low waste output at the end of the stage. So the amount of waste is predominantly caused by foreground processes during the production phase. This is important for the interpretation of waste amounts.

From a balancing point of view, it makes sense to divide waste into three categories. The categories overburden/tailings, industrial waste for municipal disposal and hazardous waste will be used.

**Overburden / tailings** in kg: This category consists of the layer which must be removed in order to access raw material extraction, ash and other raw material extraction conditional materials for disposal. Also included in this category are tailings such as inert rock, slag, red mud etc.

**Industrial waste for municipal disposal** in kg: This term contains the aggregated values of industrial waste for municipal waste according to 3. AbfVwV TA SiedlABf.

**Hazardous waste** in kg: This category includes materials that will be treated in a hazardous waste incinerator or hazardous waste landfill, such as painting sludge's, galvanic sludge's, filter dusts or other solid or liquid hazardous waste and radioactive waste from the operation of nuclear power plants and fuel rod production.

Global Warming Potential (GWP)



# **Environment**



Luxury Vinyl Tile – Allura Flex 1.00 & 0.55 Resilient Heterogeneous Vinyl Floor Covering

According to ISO 14025 and EN 15804

The mechanism of the greenhouse effect can be observed on a small scale, as the name suggests, in a greenhouse. These effects are also occurring on a global scale. The occurring short-wave radiation from the sun comes into contact with the earth's surface and is partly absorbed (leading to direct warming) and partly reflected as infrared radiation. The reflected part is absorbed by so-called greenhouse gases in the troposphere and is re-radiated in all directions, including back to earth. This results in a warming effect on the earth's surface.

In addition to the natural mechanism, the greenhouse effect is enhanced by human activities. Greenhouse gases that are considered to be caused, or increased, anthropogenically are, for example, carbon dioxide, methane and CFCs. *Figure A1* shows the main processes of the anthropogenic greenhouse effect. An analysis of the greenhouse effect should consider the possible long term global effects.

The global warming potential is calculated in carbon dioxide equivalents (CO<sub>2</sub>-Eq.). This means that the greenhouse potential of an emission is given in relation to CO<sub>2</sub>. Since the residence time of the gases in the atmosphere is incorporated into the calculation, a time range for the assessment must also be specified. A period of 100 years is customary.

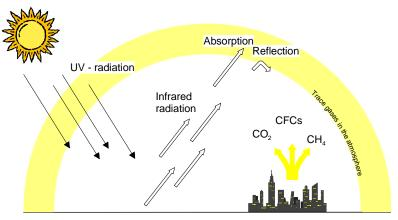


Figure A1: Greenhouse effect (KREISSIG 1999)

### **Acidification Potential (AP)**

The acidification of soils and waters predominantly occurs through the transformation of air pollutants into acids. This leads to a decrease in the pH-value of rainwater and fog from 5.6 to 4 and below. Sulphur dioxide and nitrogen oxide and their respective acids (H<sub>2</sub>SO<sub>4</sub> and HNO<sub>3</sub>) produce relevant contributions. This damages ecosystems, whereby forest dieback is the most well-known impact.

Acidification has direct and indirect damaging effects (such as nutrients being elutriated from soils or an increased solubility of metals into soils). But even buildings and building materials can be damaged. Examples include metals and natural stones which are corroded or disintegrated at an increased rate.

When analyzing acidification, it should be considered that although it is a global problem, the regional effects of acidification can vary. *Figure A2* displays the primary impact pathways of acidification.





Luxury Vinyl Tile – Allura Flex 1.00 & 0.55 Resilient Heterogeneous Vinyl Floor Covering

According to ISO 14025 and EN 15804

The acidification potential is given in sulphur dioxide equivalents (SO2-Eq.). The acidification potential is described as the ability of certain substances to build and release H+ - ions. Certain emissions can also be considered to have an acidification potential, if the given S-, N- and halogen atoms are set in proportion to the molecular mass of the emission. The reference substance is sulphur dioxide.

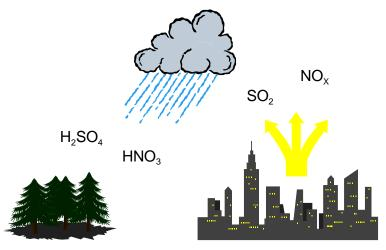


Figure A2: Acidification Potential (KREISSIG 1999)

### **Eutrophication Potential (EP)**

Eutrophication is the enrichment of nutrients in a certain place. Eutrophication can be aquatic or terrestrial. Air pollutants, waste water and fertilization in agriculture all contribute to eutrophication.

The result in water is an accelerated algae growth, which in turn, prevents sunlight from reaching the lower depths. This leads to a decrease in photosynthesis and less oxygen production. In addition, oxygen is needed for the decomposition of dead algae. Both effects cause a decreased oxygen concentration in the water, which can eventually lead to fish dying and to anaerobic decomposition (decomposition without the presence of oxygen). Hydrogen sulphide and methane are thereby produced. This can lead, among others, to the destruction of the eco-system.

On eutrophicated soils, an increased susceptibility of plants to diseases and pests is often observed, as is a degradation of plant stability. If the nutrification level exceeds the amounts of nitrogen necessary for a maximum harvest, it can lead to an enrichment of nitrate. This can cause, by means of leaching, increased nitrate content in groundwater. Nitrate also ends up in drinking water.

Nitrate at low levels is harmless from a toxicological point of view. However, nitrite, a reaction product of nitrate, is toxic to humans. The causes of eutrophication are displayed in Figure A3. The eutrophication potential is calculated in phosphate equivalents (PO4-Eq). As with acidification potential, it's important to remember that the effects of eutrophication potential differ regionally.

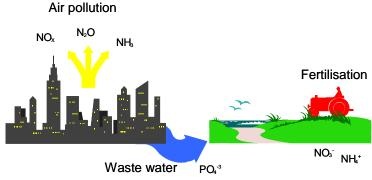


Figure A3: Eutrophication Potential (KREISSIG 1999)





Luxury Vinyl Tile – Allura Flex 1.00 & 0.55 Resilient Heterogeneous Vinyl Floor Covering

According to ISO 14025 and EN 15804

### **Photochemical Ozone Creation Potential (POCP)**

Despite playing a protective role in the stratosphere, at ground-level ozone is classified as a damaging trace gas. Photochemical ozone production in the troposphere, also known as summer smog, is suspected to damage vegetation and material. High concentrations of ozone are toxic to humans.

Radiation from the sun and the presence of nitrogen oxides and hydrocarbons incur complex chemical reactions, producing aggressive reaction products, one of which is ozone. Nitrogen oxides alone do not cause high ozone concentration levels. Hydrocarbon emissions occur from incomplete combustion, in conjunction with petrol (storage, turnover, refueling etc.) or from solvents. High concentrations of ozone arise when the temperature is high, humidity is low, when air is relatively static and when there are high concentrations of hydrocarbons. Today it is assumed that the existence of NO and CO reduces the accumulated ozone to NO<sub>2</sub>, CO<sub>2</sub> and O<sub>2</sub>. This means, that high concentrations of ozone do not often occur near hydrocarbon emission sources. Higher ozone concentrations more commonly arise in areas of clean air, such as forests, where there is less NO and CO (*Figure A4*).

In Life Cycle Assessments, photochemical ozone creation potential (POCP) is referred to in ethylene-equivalents ( $C_2H_4$ -Äq.). When analyzing, it's important to remember that the actual ozone concentration is strongly influenced by the weather and by the characteristics of the local conditions.



Figure A4: Photochemical Ozone Creation Potential

### **Ozone Depletion Potential (ODP)**

Ozone is created in the stratosphere by the disassociation of oxygen atoms that are exposed to short-wave UV-light. This leads to the formation of the so-called ozone layer in the stratosphere (15 - 50 km high). About 10 % of this ozone reaches the troposphere through mixing processes. In spite of its minimal concentration, the ozone layer is essential for life on earth. Ozone absorbs the short-wave UV-radiation and releases it in longer wavelengths. As a result, only a small part of the UV-radiation reaches the earth.

Anthropogenic emissions deplete ozone. This is well-known from reports on the hole in the ozone layer. The hole is currently confined to the region above Antarctica, however another ozone depletion can be identified, albeit not to the same extent, over the mid-latitudes (e.g. Europe). The substances which have a depleting effect on the ozone can essentially be divided into two groups; the fluorine-chlorine-hydrocarbons (CFCs) and the nitrogen oxides (NOX). *Figure A5* depicts the procedure of ozone depletion.

One effect of ozone depletion is the warming of the earth's surface. The sensitivity of humans, animals and plants to UV-B and UV-A radiation is of particular importance. Possible effects are changes in growth or a decrease in harvest crops (disruption of photosynthesis), indications of tumors (skin cancer and eye diseases) and decrease of sea plankton, which would strongly affect the food chain. In calculating the ozone depletion potential, the anthropogenically released halogenated hydrocarbons, which can destroy many ozone molecules, are recorded first. The so-called





Luxury Vinyl Tile – Allura Flex 1.00 & 0.55 Resilient Heterogeneous Vinyl Floor Covering

According to ISO 14025 and EN 15804

Ozone Depletion Potential (ODP) results from the calculation of the potential of different ozone relevant substances.

This is done by calculating, first of all, a scenario for a fixed quantity of emissions of a CFC reference (CFC 11). This results in an equilibrium state of total ozone reduction. The same scenario is considered for each substance under study whereby CFC 11 is replaced by the quantity of the substance. This leads to the ozone depletion potential for each respective substance, which is given in CFC 11 equivalents. An evaluation of the ozone depletion potential should take the long term, global and partly irreversible effects into consideration.

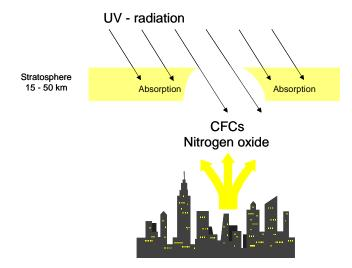


Figure A5: Ozone Depletion Potential (KREISSIG 1999)





Luxury Vinyl Tile – Allura Flex 1.00 & 0.55 Resilient Heterogeneous Vinyl Floor Covering

According to ISO 14025 and EN 15804

### References

GABI 6 2012	PE INTERNATIONAL AG; GaBi 6: Software-System and Database for Life Cycle
	Engineering. Copyright, TM. Stuttgart, Echterdingen, 1992-2017.
GABI 6 2012D	GaBi 6: Documentation of GaBi 6: Software-System and Database for Life Cycle
	Engineering. Copyright, TM. Stuttgart, Echterdingen, 1992-2017. http://documentation.gabi-
	software.com/
UL ENVIRONMENT	UL Environment's Program Operator Rules
PE 2012	Description of Selected Impact Categories, PE International AG, 2012
ILCD Handbook: General	European Commission-Joint Research Centre - Institute for Environment and Sustainability:
guide for Life Cycle	International Reference Life Cycle Data System (ILCD) Handbook- Recommendations for
Assessment - Detailed	Life Cycle Impact Assessment in the European context. First edition November 2011. EUR
guidance	24571 EN. Luxemburg. Publications Office of the European Union; 2011
STANDARDS AND LAWS	
DIN EN ISO 14044	Environmental management - Life cycle assessment - Requirements and guidelines (ISO
	14044:2006); German and English version EN ISO 14044
ISO 14025 2006	DIN EN ISO 14025: Environmental labels and declarations — Type III environmental
	declarations — Principles and procedures
ISO 14040 2006	Environmental management - Life cycle assessment - Principles and framework (ISO
	14040); German and English version EN ISO 14040
CEN/TR 15941	Sustainability of construction works - Environmental product declarations - Methodology for
	selection and use of generic data; German version CEN/TR 15941
EN 16810	Resilient, textile and laminate floor coverings - Environmental product declarations - Product
	category rules
EN 15804	EN 15804: Sustainability of construction works — Environmental Product Declarations —
	Core rules for the product category of construction products
CPR	REGULATION (EU) No 305/2011 OF THE EUROPEAN PARLIAMENT AND OF THE
	COUNCIL of 9 March 2011 laying down harmonized conditions for the marketing of
	construction products and repealing Council Directive 89/106/EEC
EN-ISO 10874	Resilient, textile and laminate floor coverings – Classification
EN 651	Resilient floor coverings – Polyvinyl chloride floor coverings with foam layer - Specification

