
MODUL'UP

FORBO FLOORING SYSTEMS
ACOUSTIC AND COMPACT LOOSE LAY VINYL SHEET

Acoustic vinyl Modul'Up Color 9307 "Pastel Kubic"





FLOORING SYSTEMS

Modul'up is the first adhesive free acoustic and compact vinyl sheet collection. It has created a new standard in the vinyl sheet flooring. Rapid and easy to install and to remove, Modul'up products are in line with the principles of the circular economy design concept. They do not require adhesive and can be suitable for reuse or recycling. Different Modul'up product ranges are available, for moderate or heavy traffic areas, in a large and outstanding design offer. Forbo was the first flooring manufacturer to publish a complete Life Cycle Assessment (LCA) report verified by CML in 2000 to create full transparency that is independently evaluated. To offer further transparency this EPD is also including additional information to show the impacts on human health and eco-toxicity. For more information visit; www.forbo-flooring.com





Acoustic and compact loose lay vinyl sheet Modul'Up Resilient Heterogeneous Vinyl Floor Covering

According to ISO 14025 and EN 15804

This declaration is an environmental product declaration (EPD) in accordance with ISO 14025. EPDs rely on Life Cycle Assessment (LCA) to provide information on a number of environmental impacts of products over their life cycle. Exclusions: EPDs do not indicate that any environmental or social performance benchmarks are met, and there may be impacts that they do not encompass. LCAs do not typically address



the site-specific environmental impacts of raw material extraction, nor are they meant to assess human health toxicity. EPDs can complement but cannot replace tools and certifications that are designed to address these impacts and/or set performance thresholds – e.g. Type 1 certifications, health assessments and declarations, environmental impact assessments, etc. Accuracy of Results: EPDs regularly rely on estimations of impacts, and the level of accuracy in estimation of effect differs for any particular product line and reported impact. Comparability: EPDs are not comparative assertions and are either not comparable or have limited comparability when they cover different life cycle stages, are based on different product category rules or are missing relevant environmental impacts. EPDs from different programs may not be comparable.

PROGRAM OPERATOR	UL Environment 333 Pfingsten Road							
DECLARATION HOLDER	Northbrook, IL 60611 Forbo Flooring B.V. Industrieweg 12 P.O. Box 13 NL-1560 AA Krommenie	Forbo Flooring B.V. ndustrieweg 12 P.O. Box 13						
DECLARATION NUMBER	4790857560.102.1							
DECLARED PRODUCT	Modul'Up Acoustic vinyl Resilient Flo	oor Covering						
REFERENCE PCR	EN 15804+A2: Sustainability of construction works — Environmental Product Declarations — Core rules for the product category of construction products EN 16810:2017 Resilient, textile and laminate floor coverings — Environmental product declarations — Product category rules							
DATE OF ISSUE	Septemeber 1, 2023							
PERIOD OF VALIDITY	5 Years							
CONTENTS OF THE DECLARATION	Product definition and information ab Information about basic material and Description of the product's manufact Indication of product processing Information about the in-use condition Life cycle assessment results Testing results and verifications	the material's origin ture						
The PCR review was conducte	ed by:	European Standards CEN/TC 134 https://www.en-standard.eu/						
This declaration was independently verified in accordance with ISO 14025 by Underwriters Laboratories ☐ INTERNAL ☐ EXTERNAL		Cooper McC Cooper McCollum, UL Environment						
This life cycle assessment was accordance with ISO 14044 ar		Thomas P. Gloria Industrial Ecology Consultants						



Acoustic and compact loose lay vinyl sheet Modul'Up Resilient Heterogeneous Vinyl Floor Covering

According to ISO 14025 and EN 15804

1 Product Definition

1.1 Description of Company/Organization

In 2013 Forbo Flooring has introduced the first adhesive free vinyl sheet collection; Modul'up.

Our objectives were to provide to our customer an easy to install and remove flooring solution and to reduce the environmental footprint of this solution. Therefore Forbo has developed a completely new product structure (D3S Core) to fulfill all the required specifications: 100% loose lay installation, best in class performance, acoustic or compact, easy to reuse or recycle.

Modul'up is a phthalate free heterogeneous vinyl sheet product which heralds a new era in flooring.

Making Acoustic vinyl has always been done in a way to achieve the lowest carbon footprint; the starting point for innovation and development. The Forbo organization has key environmental focus areas to displaying a carbonnegative product portfolio, using renewable electricity, becoming a zero-waste company and actively contributing to the circular economy.

For its complete manufacturing of Acoustic vinyl, Forbo holds all the main certifications. For environmental performance **ISO 14001**, for quality **ISO 9001**, **ISO 45001** for occupational health and safety and **SA8000** for social accountability.

1.2 Product Classification and description

This declaration covers a broad range of designs and colors. Modul'up is a resilient vinyl floor covering complying with all the requirements of EN 651 / ISO 11638: Resilient floor coverings – Heterogeneous polyvinyl chloride flooring on foam - Specification. The key raw materials include glass fiber, binders (PVC and calcium carbonate), plasticizer and water-based or UV inks.

Modul'up is produced by Forbo Flooring and is sold worldwide. This declaration refers to:

Modul'up Habitat; Modul'up Compact Habitat; Modul'up 19dB; Modul'up Compact;. Modul'up Compact TE




Figure 1: Typical construction





Acoustic and compact loose lay vinyl sheet Modul'Up Resilient Heterogeneous Vinyl Floor Covering

According to ISO 14025 and EN 15804

Acoustic vinyl is build up in 5 layers :

- 1. Lacquer surface: This layer gives the final protection and stain resistance
- 2. Wear layer: This layer gives a first protection to the printed layer.
- 3. Printed layer: Design printed with environmentally friendly water-based inks
- 4. **Double Glass fiber + compact layer (D3S core):** Perfect dimensional stability and adhesive free installation
- 5. **Under layer (only for acoustic products)**: High density foam backing achieving outstanding impact sound reduction and indentation

This declaration refers to the declared/functional unit of 1 m2 installed flooring product.

1.3 Range of application

Modul'up is classified in accordance with EN 651 / ISO 11638 to be installed in the following use areas defined in EN-ISO 10874:

Area of application	
Domostic	Class 23
Domestic	
	Class 34
Commercial	
	.1-1-1-1-1
	Class 42
Industrial	







Examples of use areas





Acoustic and compact loose lay vinyl sheet Modul'Up Resilient Heterogeneous Vinyl Floor Covering

According to ISO 14025 and EN 15804

1.4 Product Standard

The products considered in this EPD have the following technical specifications:


 Meets or exceeds all technical requirements in EN 651 / ISO 11638 Resilient floor coverings – Heterogeneous polyvinyl chloride flooring on foam – Specification

Acoustic vinyl r	neets the requirements	of EN 14041 and BS EN
14041		
(€ 5 K		
7 CA		
EN 13501-1	Reaction to fire	(M L
		B _{FL} -s1 NCS
EN 13893	Slip resistance	18°
		≥0,30
EN 1815	Body voltage	- 57 <u>n</u>
		≤2,0 kV
EN ISO10456	Thermal conductivity	0,25 W/mK

Emission testing:

- o AgBB requirements following EN ISO 16000-9 Indoor Air Emissions: TVOC at 28 days
- o French act Grenelle: A+
- o Compliant with CHPS 01350 requirements for VOC emissions and indoor air quality.
- M1: Finnish voluntary emission classification of building materials







1.5 Accreditation

All Forbo Flooring Systems' manufacturing operations have certified Management System in accordance with:

- o ISO 9001 Quality Management System
- o ISO 14001 Environmental Management System
- ISO 45001 Occupational Health and Safety Management System
- o SA 8000 Social Accountability standard





Acoustic and compact loose lay vinyl sheet Modul'Up Resilient Heterogeneous Vinyl Floor Covering

According to ISO 14025 and EN 15804

1.6 Delivery Status

Table 1: Specification of delivered product

Characteristics	Nominal Value	Unit
Product thickness	min: 2 / max: 3.45	mm
Product Weight	min: 2300 / max: 2830	g/m²
Rolls Width	2.00	Meter
Length	25	Meter

2 Material Content

2.1 Material Content of the Product

Table 2: Composition of Acoustic vinyl

			Availabili	ty	Amount	
Component	Material	Renewable	Recycled	Non- Renewable	[%]	Origin
Disalas	PVC			X	51.5	Europe
Binder	DOTP			Х	24	Europe
	Calcium carbonate		Х		14	Europe
Filler	Reused & recycled vinyl		X		2.5	Internal/External
Pigments	Titanium Dioxide plus others			Х	1	Europe
Stabilizers and process additives	Proprietary mixtures & lubricants			Х	2.5	Europe
Finish	PU lacquer			Х	0.5	Europe
Substrate	Glass fleece			Х	4	Europe

2.2 Production of Main Materials

PVC: Polyvinyl chloride is obtained by polymerization of the monomer vinyl chloride.

DOTP: A non-phthalate plasticiser, being the diester of terephthalic acid and the branched-chain 2-ethylhexanol. This colorless viscous liquid used for softening PVC plastics is known for chemical similarity to general purpose phthalates such as DEHP and DINP, but without any negative regulatory pressure.

Stabilizer Ca/Zn: Mixed metal stabilizer made from Calcium and Zinc stearate. It is used to avoid PVC degradation during processing at relative high temperature.

Calcium carbonate: An abundant mineral found in all parts of the world as the chief substance in rocks (i.e., marble and limestone). It can be ground to varying particle sizes and is widely used as filler.

Reused and recycled Vinyl: Scrap material coming from the vinyl production which is reused and post-consumer recycled vinyl scrap, grinded and processed as raw material into new flooring

Glass fleece: Glass fibers are mixed with a binder to produce a glass fleece which is used as a substrate for floor coverings and imparts excellent dimensional stability to the finished product.

Lacquer: Thermally cross linked polyurethane coating

Titanium dioxide: A white pigment produced from the mineral rutile, a naturally occurring form of titanium dioxide.





Acoustic and compact loose lay vinyl sheet Modul'Up Resilient Heterogeneous Vinyl Floor Covering

According to ISO 14025 and EN 15804

The production of the pigment is a large-scale chemical process.

3 Production of the Floor Covering

3.1 Manufacturing

Modul'up is produced in several stages starting with the impregnation of the glass fiber (consists of filling the glass fiber with a PVC paste) and the rotogravure or digital printing (possibility to deposit different patterns and colors). The next stage is the wear layer gelation with a coating technology (a transparent wear layer on all products). Then the product is put back to deposit a coat of compact reinforcing PVC, a second glass fiber and a coat of PVC chemical foam. Lacquering is obtained by a UV lacquer: it's a long term protection which avoids metallization, reduces costs and facilitates maintenance. Inspection is done and edges are cut (trimmings and rejected product are reused). Finally the floor covering is cut to length into rolls. The finished product is sent to the warehouse department.

3.2 Production Waste

Rejected material and the cuttings of the trimming stage are recycled and re-used in our acoustic flooring. Packaging materials are collected separately and externally recycled.

4 Delivery and Installation of the Floor Covering

4.1 Delivery

A worldwide distribution by truck and container ship is considered. On average every square meter of Acoustic vinyl is transported as follows:

Transport distance 40 t truck 553 km
Transport distance 7.5t truck (Fine distribution) 277 km
Capacity utilization trucks (including empty runs) 100 %
Transport distance Ocean ship 1970 km
Capacity utilization Ocean ship 100%

4.2 Installation

Because of the specific techniques used during the installation of Modul'up, 6% (PVC sheet) of the material is cut off as installation waste. For installation of Modul'up on the floor no adhesive is required but only the specific Modul'up adhesive tape at the joints of the sheets and at the door threshold.

Cardboard tubes and packaging paper can be collected separately and should be used in a local recycling process. In the calculation model 100% incineration is taken into account for which there is a credit received.

Waste during the installation process may be recycled as floor covering through the manufacturers' facility. Forbo Flooring has a Back to The Floor program in which both post-installation and end of life flooring can be recycled.







Acoustic and compact loose lay vinyl sheet Modul'Up Resilient Heterogeneous Vinyl Floor Covering

According to ISO 14025 and EN 15804

5 Use stage

The service lifetime of a floor covering for a certain application on a floor is too widespread to give one common number. For this EPD model the reference service lifetime (RSL) is set to one year. This means that all impacts for the use phase are based on the cleaning and maintenance model for one year. Depending on the area of use, the technical lifetime advised by the manufacturer and the estimated time on the floor by the customer, the service lifetime can be determined. The use phase impacts should be calculated with the foreseen service life to arrive at the total environmental impact.

5.1 Cleaning and Maintenance

Level of use	Cleaning Process	Cleaning Frequency	Consumption of energy and resources
Commercial/Residential/Industrial	Dust mopping	Daily	-
	Damp mopping	Once a week	Hot water Neutral detergent

For the calculations the following cleaning regime is considered:

- Dry cleaning with a dust mop
- Once a week wet cleaning with 0.062 l/m² water and 0.0008 kg/m² detergent. This result in the use of 3.224 l/m²*year water and 0.04 kg/m²*year detergent. The wet cleaning takes place without power machine usage. Waste water treatment of the arising waste water from cleaning is considered.

The cleaning regime that is recommended in practice will be highly dependent on the use of the premises where the floor covering is installed. In high traffic areas more frequent cleaning will be needed compared to areas where there is low traffic. The use of an entrance mat of at least four steps will reduce the cleaning frequency.

5.2 Prevention of Structural Damage

All newly laid floor covering should be covered and protected with a suitable non-staining protective covering if other building activities are still in progress. Use protective feet on chairs and tables to reduce scratching. Castor wheels should be suitable for resilient floor coverings.

6 End of Life

For recycling purposes both the subfloor and the floor covering need to remain as intact as possible at the End of Life stage and contamination of the material needs to be avoided. Therefore the deconstruction of installed Modul'up is a perfect solution as it can be done manually with no degradation of the subfloor.

For the end of life stage two scenarios have been calculated assuming that the flooring is either 100% incinerated or 100% landfilled.





Acoustic and compact loose lay vinyl sheet Modul'Up Resilient Heterogeneous Vinyl Floor Covering

According to ISO 14025 and EN 15804

7 Life Cycle Assessment

A full Life Cycle Assessment has been carried out according to ISO 14040 and ISO 14044.

The following Life Cycle Stages are assessed:

A1-3: Product Stage (Raw material acquisition, transportation to Manufacturing and Manufacturing)

A4-5: Construction process stage (Transport Gate to User, installation flooring)

B2: Use Stage (Maintenance of the floor). For floor coverings the modules B1, B3 to B7 are not relevant to the environmental performance of a product.

C1-4: End of Life Stage (Deconstruction, transport, waste processing, Disposal). Two different End of Life scenarios are declaredand the results are indicated separately in module C. Each scenario is calculated as a 100% scenario:

Scenario 1: 100% Municipal Waste Incineration (MWI) with R₁ > 60%

Scenario 2: 100% landfill disposal

D: Benefits and loads beyond the system boundary (Reuse, recovery, recycling potential)

End of life scenario 1: 100% Municipal Waste Incineration (MWI) with R₁ > 60%

- C3-1 (Waste processing): Impact from waste incineration, generated electricity and steam are listed in the result table as exported energy
- C4-1 (Disposal): The product waste leaves the system in module C3-1 and causes no additional impact
- D-1 (Recycling potential): Benefits for generated energy due to incineration of product waste at the end-of-life

End of life scenario 2: 100% landfill disposal

- C3-2 (Waste processing): Landfill disposal needs no waste processing and causes no additional impact
- C4-2(Disposal): Impact from landfill disposal
- D-2 (Recycling potential): Benefits for generated energy due to landfill disposal of product waste at the end of life

Modules C3-2 and C4-1 cause no additional impact and are therefore not displayed in the result tables

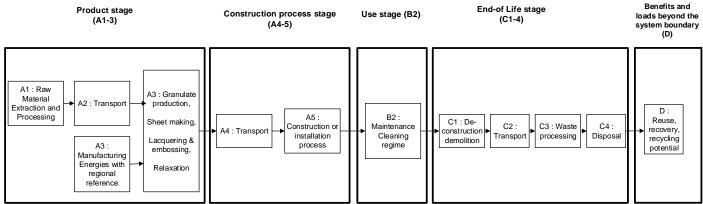


Figure 3: Flow chart of the Life Cycle Assessment

Comparisons of different floor coverings are only allowed, where EN 15804 consistent and/or preverified background data and EN 15804 consistent calculation methods and database versions are used and when the building context is





Acoustic and compact loose lay vinyl sheet Modul'Up Resilient Heterogeneous Vinyl Floor Covering

According to ISO 14025 and EN 15804

taken into account, i.e. on the basis of the same use-classification (EN ISO 10874), same service life and comparable assumptions for the end of life.

7.1 Description of the Declared Functional Unit

The functional unit is one square meter of installed product and the use stage is considered for one year of service life.

7.2 Cut off Criteria

The cut-off criteria shall be 1% of renewable and non-renewable primary energy usage and 1% of the total mass of the unit process. The total neglected input flows per module shall be a maximum of 5% of energy usage and mass.

In practice, in this assessment, all data from the production data acquisition are considered, i.e. all raw materials used as per formulation, use of water, electricity and other fuels, the required packaging materials, and all direct production waste. Transport data on all considered inputs and output material are also considered.

7.3 Allocations

In the present study some allocations have been made. Detailed explanations can be found in the chapters below.

7.4 Co-product allocation

No co-product allocation occurs in the product system.

7.5 Allocation of multi-input processes

The Production and End of Life stage include incineration plants. In these processes different products are treated together within a process. The allocation procedures followed in these cases are based on a physical classification of the mass flows or calorific values.

Credits from energy substitution are allocated to the production stage, because the gained energy from energy substitution is lower than the energy input in this stage. The same quality of energy is considered.

7.6 Allocation procedure of reuse, recycling and recovery

The installation waste and end of life waste is fed into incineration processes. Incineration processes include cogeneration processes which give thermal and power energy as outputs. It is assumed that this recovered energy offsets that produced by the European average grid mix and thermal energy generation from natural gas. The gained energy is declared in module D as avoided environmental burden. Generated electricity and steam due to the incineration of installation and end of life waste are listed in the result table as exported energy.

7.7 Description of the allocation processes in the LCA report

The description of allocation rules in of this LCA report meets the requirements of the PCR.



Environment



Acoustic and compact loose lay vinyl sheet Modul'Up Resilient Heterogeneous Vinyl Floor Covering

According to ISO 14025 and EN 15804

7.8 LCA Data

As a general rule, specific data derived from specific production processes or average data derived from specific production processes have been used as the first choice as a basis for calculating an EPD.

For life cycle modeling of the considered products, the GaBi 10 Software System for Life Cycle Engineering, developed by Sphera has been used. All relevant LCA datasets are taken from the GaBi 10 software database. The datasets from the database GaBi are documented in the online documentation. To ensure comparability of results in the LCA, the basic data of GaBi database were used for energy, transportation and auxiliary materials.

7.9 Data Quality

The requirements for data quality and LCA data correspond to the specifications of the PCR.

Foreground data are based on 1 year averaged data (year 2022). The reference ages of LCA datasets vary but are given in the table in the Appendix. The time period over which inputs to and outputs from the system is accounted for is 100 years from the year for which the data set is deemed representative. The technological LCA of the collected data reflects the physical reality of the declared product. The datasets are complete, conform to the system boundaries and the criteria for the exclusion of inputs and outputs and are geographical representative for the supply chain of Forbo flooring.

For life cycle modeling of the considered products the GaBi 10 Software System for Life Cycle Engineering, developed by Acoustic vinyl, is used. All relevant LCA datasets are taken from the GaBi 10 software database. The last revision of the used data sets took place within the last 10 years.

7.10 System Boundaries

<u>Production Stage</u> includes provision of all materials, products and energy, packaging processing and its transport, as well as waste processing up to the end-of waste state or disposal of final residues during the product stage.

<u>Transport and Installation Stage</u> includes provision of all materials, products and energy, as well as waste processing up to the end-of-waste state or disposal of final residues during the construction stage. These information modules also include all impacts and aspects related to any losses during this construction stage (i.e. production, transport, and waste processing and disposal of the lost products and materials). For the transportation a worldwide distribution is considered.

<u>Use Stage</u> includes provision and transport of all materials, products and related energy and water use, as well as waste processing up to the end-of-waste state or disposal of final residues during this part of the use stage. These information modules also include all impacts and aspects related to the losses during this part of the use stage (i.e. production, transport, and waste processing and disposal of the lost products and materials).

<u>End of Life Stage</u> includes provision and all transports, provision of all materials, products and related energy and water use. It also includes any declared benefits and loads from net flows leaving the product system that have not been allocated as co-products and that have passed the end-of-waste state in the form of reuse, recovery and/or recycling potentials.



Environment



Acoustic and compact loose lay vinyl sheet Modul'Up Resilient Heterogeneous Vinyl Floor Covering

According to ISO 14025 and EN 15804

7.11 Power mix

The selection of LCA data for the electricity generation is in line with the PCR.

The products are manufactured in Reims, France. The GaBi 10 Hydropower dataset has therefore been used (reference year 2023). The energy supplier is providing Forbo with a certificate every year.

7.12 CO₂-Certificates

No CO₂-certificates are considered in this study as the Modul'up manufacturing is realized without offsetting.

7.13 Life Cycle Inventory Analysis

In table 3 the environmental impacts are presented for all the lifecycle stages with two End of Life scenarios:

- Scenario 1: 100% Municipal Waste Incineration (MWI) with R1 > 60%
- Scenario 2: 100% landfill disposal.

Table 3: Results of the LCA - Environmental impact for Acoustic vinyl (one year)

Parameter	A1-A3	A4	A5	B2	C1	C2	C3/1	C4/2	D/1	D/2
GWP - total [kg CO2 eq.]	6.17E+00	3.15E-01	2.58E-02	6.34E-02	0.00E+00	1.92E-02	4.57E+00	1.63E-01	-1.30E+00	0.00E+00
GWP - fossil [kg CO2 eq.]	6.31E+00	3.09E-01	2.45E-02	6.08E-02	0.00E+00	1.93E-02	4.57E+00	1.65E-01	-1.29E+00	0.00E+00
GWP - biogenic [kg CO2 eq.]	-1.44E-01	4.39E-03	1.26E-03	2.57E-03	0.00E+00	-2.69E-04	7.78E-04	-1.88E-03	-7.31E-03	0.00E+00
GWP - luluc [kg CO2 eq.]	7.22E-04	1.32E-03	0.00E+00	6.37E-07	0.00E+00	1.76E-04	3.48E-04	1.31E-04	-8.32E-05	0.00E+00
ODP [kg CFC-11 eq.]	4.85E-08	1.53E-14	0.00E+00	1.58E-09	0.00E+00	1.66E-15	3.25E-12	2.68E-13	-1.00E-11	0.00E+00
AP [Mole of H+ eq.]	1.86E-02	2.30E-03	9.78E-05	1.16E-04	0.00E+00	6.60E-05	1.01E-03	4.79E-04	-1.60E-03	0.00E+00
EP - freshwater [kg P eq.]	1.41E-04	5.27E-07	0.00E+00	2.09E-06	0.00E+00	6.93E-08	9.53E-07	3.07E-05	-2.07E-06	0.00E+00
EP - marine [kg N eq.]	4.18E-03	7.40E-04	5.06E-05	4.01E-05	0.00E+00	3.03E-05	3.30E-04	1.10E-04	-4.67E-04	0.00E+00
EP - terrestrial [Mole of N eq.]	4.92E-02	8.22E-03	5.60E-04	2.30E-04	0.00E+00	3.42E-04	4.36E-03	1.20E-03	-5.00E-03	0.00E+00
POCP [kg NMVOC eq.]	1.49E-02	1.74E-03	9.16E-05	9.12E-05	0.00E+00	6.01E-05	9.38E-04	3.48E-04	-1.30E-03	0.00E+00
ADPF [MJ]	1.50E+02	2.44E+00	0.00E+00	1.23E+00	0.00E+00	2.58E-01	7.25E+00	2.38E+00	-2.36E+01	0.00E+00
ADPE [kg Sb eq.]	4.23E-06	9.54E-09	0.00E+00	1.35E-10	0.00E+00	1.23E-09	2.86E-08	4.22E-09	-9.18E-08	0.00E+00
WDP [m³ world equiv.]	6.48E+00	1.71E-03	0.00E+00	1.38E-01	0.00E+00	2.19E-04	4.50E-01	-2.25E-03	-1.21E-01	0.00E+00
Caption: GWP - total = global warming pot	ential: GWP - for	ssil = global war	ming potential (f	ossil fuel only): (GWP - biogenic	= global warming	n potential (biog	enic): GWP - Iuli	uc = global warmi	ng potential

Caption: GWP - total = global warming potential; GWP - fossil = global warming potential (fossil fuel only); GWP - biogenic = global warming potential (biogenic); GWP - luluc = global warming potential (land use only); ODP = ozone depletion; AP = acidification terrestrial and freshwater; EP - freshwater = eutrophication potential (freshwater); EP - marine = eutrophication potential (marine); EP- terrestrial = eutrophication potential (terrestrial); POCP = photochemical ozone formation; ADPE = abiotic depletion potential (fossil) WDP = water scarcity

7.14 Interpretation

The interpretation of the results has been carried out considering the assumptions and limitations declared in the EPD, both methodology- and data-related for a <u>one year usage</u>.

In most of the impact categories the production stage is the main contributor to the overall impact. The raw material supply is the key contributor for all of these impact categories with a share of 56 - 99% of the total impact of the production stage.

The worldwide distribution by truck and container ship shows a significant contribution for GWP-Luluc, AP, EP-marine, EP terrestrial and POCP.

The installation of Modul'Up has a very small contribution as the flooring is used loose laid and no adhesive or tackifier is applied.



Environment



Acoustic and compact loose lay vinyl sheet Modul'Up Resilient Heterogeneous Vinyl Floor Covering

According to ISO 14025 and EN 15804

In the Use stage only GWP-total and ODP show a small impact of 3-5% of the total. This impact comes mainly from the detergent used to spot clean the floor.

Energy recovery from incineration and the respective energy substitution at the end of life results in a small credit for all of the impact categories in the End of Life stage.

7.15 Resource use

In table 4 the parameters describing resource use are presented for all the lifecycle stages for a one year usage with two End of Life scenarios:

- Scenario 1: 100% Municipal Waste Incineration (MWI) with R1 > 60%
- Scenario 2: 100% landfill disposal

Table 4: Results of the LCA – Resource use for Acoustic vinyl (one year)

	A1-A3	A4	A5	B2	C1	C2	C3/1	C4/2	D/1	D/2
PERE [MJ]	1.44E+01	1.39E-01	0.00E+00	1.84E-02	0.00E+00	1.83E-02	1.70E+00	2.15E-01	-6.84E+00	0.00E+00
PERM [MJ]	1.00E-02	0.00E+00	0.00E+00							
PERT [MJ]	1.44E+01	1.39E-01	0.00E+00	1.84E-02	0.00E+00	1.83E-02	1.70E+00	2.15E-01	-6.84E+00	0.00E+00
PENRE [MJ]	1.18E+02	2.45E+00	0.00E+00	1.23E+00	0.00E+00	2.59E-01	7.25E+00	2.38E+00	-2.36E+01	0.00E+00
PENRM [MJ]	3.19E+01	0.00E+00	0.00E+00							
PENRT [MJ]	1.50E+02	2.45E+00	0.00E+00	1.23E+00	0.00E+00	2.59E-01	7.25E+00	2.38E+00	-2.36E+01	0.00E+00
SM [kg]	4.33E-01	0.00E+00	0.00E+00							
RSF [MJ]	0.00E+00	0.00E+00								
NRSF [MJ]	0.00E+00	0.00E+00								
FW [m3]	1.62E-01	1.54E-04	0.00E+00	4.85E-05	0.00E+00	2.01E-05	1.13E-02	2.35E-05	-5.54E-03	0.00E+00

Caption: PERE = Use of renewable primary energy excluding renewable primary energy resources used as raw materials; PERM = Use of renewable primary energy resources used as raw materials; PERT = Total use of renewable primary energy resources; PENRE = Use of non-renewable primary energy excluding non-renewable primary energy resources used as raw materials; PENRM = Use of non-renewable primary energy resources used as raw materials; PENRT = Total use of non-renewable primary energy resources; SM = Use of secondary material; RSF = Use of renewable secondary fuels; NRSF = Use of non-renewable secondary fuels; FW = Use of net fresh water





Acoustic and compact loose lay vinyl sheet Modul'Up Resilient Heterogeneous Vinyl Floor Covering

According to ISO 14025 and EN 15804

7.16 Waste categories and output flows

In table 5 other environmental information describing different waste categories and output flows are presented for all the lifecycle stages with two End of Life scenarios:

- Scenario 1: 100% Municipal Waste Incineration (MWI) with R1 > 60%
- Scenario 2: 100% landfill disposal

Table 5: Results of the LCA - Output flows and Waste categories for Acoustic vinyl (one year)

	A1-A3	A4	A5	B2	C1	C2	C3/1	C4/2	D/1	D/2
HWD [kg]	6.21E-04	8.78E-12	0.00E+00	-7.62E-13	0.00E+00	9.58E-13	2.48E-11	2.01E-10	-1.26E-09	0.00E+00
NHWD [kg]	7.68E-02	3.26E-04	0.00E+00	3.53E-03	0.00E+00	3.73E-05	1.94E+00	2.31E+00	-1.16E-02	0.00E+00
RWD [kg]	5.51E-04	3.11E-06	0.00E+00	2.58E-05	0.00E+00	3.35E-07	2.01E-04	2.82E-05	-1.82E-03	0.00E+00
CRU [kg]	0.00E+00	0.00E+00	0.00E+00	0.00E+00	0.00E+00	0.00E+00	0.00E+00	0.00E+00	0.00E+00	0.00E+00
MFR [kg]	0.00E+00	0.00E+00	2.32E+00	0.00E+00	0.00E+00	0.00E+00	0.00E+00	0.00E+00	0.00E+00	0.00E+00
MER [kg]	0.00E+00	0.00E+00	0.00E+00	0.00E+00	0.00E+00	0.00E+00	0.00E+00	0.00E+00	0.00E+00	0.00E+00
EEE [MJ]	0.00E+00	0.00E+00	0.00E+00	0.00E+00	0.00E+00	0.00E+00	6.04E+00	0.00E+00	0.00E+00	0.00E+00
EET [MJ]	0.00E+00	0.00E+00	0.00E+00	0.00E+00	0.00E+00	0.00E+00	1.10E+01	0.00E+00	0.00E+00	0.00E+00

Caption: HWD = Hazardous waste disposed; NHWD = Non-hazardous waste disposed; RWD = Radioactive waste disposed; CRU = Components for re-use; MFR = Materials for recycling; MER = Materials for energy recovery; EEE = Exported electrical energy; EET = Exported thermal energy

7.17 Biogenic Carbon content

Table 6: Information describing the biogenic carbon content at the factory gate

Biogenic carbon content	Unit (kg C/m²)
Biogenic carbon content in product	0.14
Biogenic carbon content in accompanying packaging	0.03
Note: 1 kg of biogenic carbon is equivalent	t to 44/12 kg of CO ₂





Acoustic and compact loose lay vinyl sheet Modul'Up Resilient Heterogeneous Vinyl Floor Covering

According to ISO 14025 and EN 15804

8 Additional Environmental Impact Indicators

To be fully transparant Forbo Flooring does not only want to declare the environmental impacts required in the PCR, but also the additional environmental impact indicators according to the European Standard EN15804+A2 with two End of Life scenarios:

- Scenario 1: 100% Municipal Waste Incineration (MWI) with R1 > 60%
- Scenario 2: 100% landfill disposal

Table 7: Results of the LCA – Environmental impact for Acoustic vinvl (one year)

Table 1. Results of the 2011 Environmental impact of Results Virigi (one year)										
	A1-A3	A4	A5	B2	C1	C2	C3/1	C4/2	D/1	D/2
PM [Disease incidences]	2.52E-07	3.09E-08	5.58E-10	7.75E-10	0.00E+00	4.27E-10	2.27E-08	4.64E-09	-1.35E-08	0.00E+00
IR [kBq U235 eq.]	7.59E-01	4.48E-04	0.00E+00	2.54E-03	0.00E+00	4.83E-05	2.44E-02	4.17E-03	-3.02E-01	0.00E+00
ETF-fw [CTUe]	5.64E+01	1.71E+00	6.50E-05	2.93E-01	0.00E+00	1.80E-01	4.75E+00	2.27E+00	-5.15E+00	0.00E+00
HTP-c [CTUh]	2.86E-09	3.40E-11	3.20E-15	7.13E-12	0.00E+00	3.67E-12	1.98E-10	1.04E-10	-2.61E-10	0.00E+00
HTP-nc [CTUh]	1.18E-07	2.45E-09	9.24E-11	2.20E-10	0.00E+00	2.50E-10	1.89E-08	8.68E-09	-8.12E-09	0.00E+00
SQP [Pt]	1.29E+01	8.07E-01	0.00E+00	6.79E-03	0.00E+00	1.08E-01	1.55E+00	2.06E-01	-4.50E+00	0.00E+00

Caption: PM = Particulate matter emissions; IR = Ionizing radiation, human health; ETF-fw = Eco-toxicity (freshwater); HTP-c = Human toxicity, cancer effects; HTP-nc = Human toxicity, non-cancer effects, SQP = Soil quality potential/ Land use related impacts

8.1 Interpretation

The interpretation of the results has been carried out considering the assumptions and limitations declared in the EPD, both methodology- and data-related for a <u>one year usage</u>.

In all of the environmental impact categories the production stage is the main contributor to the total overall impact. The raw material supply has a share of 65-100% of the production stage, mainly caused by the manufacturing of PVC, stabilizer and plasticizer.

Energy recovery from incineration and the respective energy substitution at the end of life results in a small credit for all of the impact categories.





Acoustic and compact loose lay vinyl sheet Modul'Up Resilient Heterogeneous Vinyl Floor Covering

According to ISO 14025 and EN 15804

8.2 Disclaimers to the declaration of core and additional environmental impact indicators

According to the "ILCD Handbook: Recommendations for Life Cycle Impact Assessment in the European context" the recommended characterization models and associated characterization factors are classified according to their quality into three levels:

- o Type 1 (recommended and satisfactory),
- Type 2 (recommended but in need of some improvements)
- Type 3 (recommended, but to be applied with caution).

Table 13: Classification of disclaimers to the declaration of core and additional environmental impact indicators

ILCD classification	Indicator	Disclaimer		
	Global Warming Potential (GWP)	None		
ILCD Type 1	Depletion potential of the stratospheric ozone layer (ODP)			
	Potential incidence of disease due to PM emissions (PM)	None		
	Acidification potential, Accumulated Exceedance (AP)	None		
	Eutrophication potential, Fraction of nutrients reaching freshwater end	None		
	compartment (EP-freshwater)			
ILCD Type 2	Eutrophication potential, Fraction of nutrients reaching marine end	None		
ILOD Type 2	compartment (EP-marine)			
	Eutrophication potential, Accumulated Exceedance (EP-terrestrial)	None		
	Formation potential of tropospheric ozone (POCP)	None		
	Potential Human exposure efficiency relative to U235 (IRP)	1		
	Abiotic depletion potential for non-fossil resources (ADP-minerals &	2		
	metals)	2		
	Abiotic depletion potential for fossil resources (ADP-fossil)	2		
	Water (user)deprivation potential, deprivation-weighted water	2		
ILCD Type 2	consumption (WDP)			
	Potential Comparative Toxic Unit for ecosystems (ETP-fw)	2		
	Potential Comparative Toxic Unit for humans HTP-c)	2		
	Potential Comparative Toxic Unit for humans HTP-nc)	2		
	Potential Soil quality index (SQP)	2		

Disclaimer 1 – This impact category deals mainly with the eventual impact of low dose ionizing radiation on human health of the nuclear fuel cycle. It does not consider effects due to possible nuclear accidents, occupational exposure nor due to radioactive waste disposal in underground facilities. Potential ionizing radiation from the soil, from radon and from some construction materials is also not measured by this indicator

Disclaimer 2 – The results of this environmental impact indicator shall be used with care as the uncertainties on these results are high or as there is limited experience with the indicator.





Acoustic and compact loose lay vinyl sheet Modul'Up Resilient Heterogeneous Vinyl Floor Covering

According to ISO 14025 and EN 15804

9 References

GABI 10 2012	Sphera; GaBi 10: Software-System and Database for Life Cycle Engineering. Copyright, TM. Stuttgart, Echterdingen, 1992-2017.
GABI 10 2012D	GaBi 10: Documentation of GaBi 10: Software-System and Database for Life Cycle Engineering. Copyright, TM. Stuttgart, Echterdingen, 1992-2017. http://documentation.gabi-software.com/
UL ENVIRONMENT	UL Environment's Program Operator Rules V2.7 2022
PE 2012	Description of Selected Impact Categories, Sphera, 2012
ILCD Handbook: General guide for	European Commission-Joint Research Centre - Institute for Environment and
Life Cycle Assessment - Detailed	Sustainability: International Reference Life Cycle Data System (ILCD) Handbook-
guidance	Recommendations for Life Cycle Impact Assessment in the European context. First
	edition November 2011. EUR 24571 EN. Luxemburg. Publications Office of the
	European Union; 2011
STANDARDS AND LAWS	
DIN EN ISO 14044	Environmental management - Life cycle assessment - Requirements and guidelines (ISO 14044:2006); German and English version EN ISO 14044
ISO 14025 2006	DIN EN ISO 14025: Environmental labels and declarations — Type III environmental declarations — Principles and procedures
ISO 14040 2006	Environmental management - Life cycle assessment - Principles and framework (ISO 14040); German and English version EN ISO 14040
CEN/TR 15941	Sustainability of construction works - Environmental product declarations - Methodology for selection and use of generic data; German version CEN/TR 15941
EN15804:2012+A2:2019+AC:2021	EN 15804: Sustainability of construction works — Environmental Product Declarations — Core rules for the product category of construction products
EN 16810:2017	Resilient, textile and laminate floor coverings – Environmental product declarations – Product category rules
CPR	REGULATION (EU) No 305/2011 OF THE EUROPEAN PARLIAMENT AND OF THE COUNCIL of 9 March 2011 laying down harmonized conditions for the marketing of construction products and repealing Council Directive 89/106/EEC
EN-ISO 10874	Resilient, textile and laminate floor coverings – Classification
EN 651 / ISO 11638	Resilient floor coverings – Heterogeneous polyvinyl chloride flooring on foam - Specification

